

Decora® Wall Switch Multi-Technology Vacancy Sensor



OSSMT-TM/GT

BASIC OPERATION

Vacancy sensors have two tasks: keeping the lights ON while the space is occupied and turning the lights OFF when unoccupied.

The Ultrasonic (U/S) sensors provide maximum sensitivity and range in difficult spaces with irregular shaped rooms and partitions that can block the PIR field-of-view. A pair of U/S sensors will detect Doppler shifts caused by motion in a space preventing false OFF. These sensors are more sensitive to small movements since they do not rely on zones.

APPLICATIONS

Leviton's OSSMT Multi-Technology Decora Wall Switch Vacancy Sensor is used to provide automatic lighting control for energy savings and convenience in a variety of commercial applications:

- Retrofit
- Private and executive offices
- Conference rooms
- Storage areas
- Restrooms
- Classrooms
- Lounges
- Training areas
- Multi-location switching (similar to 3-way)

SELF-ADAPTIVE TECHNOLOGY

Designed for "install and forget" use, the OSSMT automatically analyzes room conditions and adapts to errors or changing environment.



OPTIMAL LED DESIGN

Exclusive LED High Inrush Stability (H.I.S.) circuitry designed to handle the high inrush electronic ballast loads of today's LED lighting and offer unmatched durability and service. Our true Zero-Cross Relay switches are at the zero crossing point of the AC power curve, ensuring maximum contactor life and compatibility with LED ballasts. Leviton Occupancy and Vacancy Sensors are the premiere choice for LED compatibility.

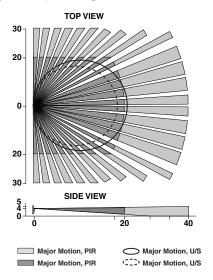
PRODUCT DATA

FEATURES

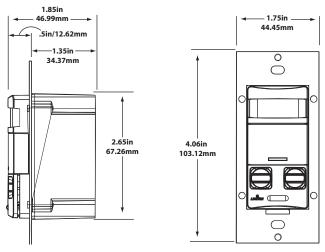
- Fast, simple Installation: Fits in a standard wall box and replaces a single-pole wall-switch; neutral and no neutral options available. Sensor can be ganged together with other units in a multiple-switch wall plate
- Low-profile design eliminates obtrusive "scanning-device" look. Elegant Decora wallplates complement any interior for sleek aesthetics; uses Decora wallplates and coordinates with Leviton's popular line of Decora wiring devices.
- Convenient Pushbutton provides manual-ON/OFF light switching at any time
- Segmented Fresnel lens provides optimum sensitivity and performance. Designed with an extensive "minor motion" area where even slight body movements will be detected
- Vandal-resistant PIR lens.
- Patented Blinders: Adjustable horizontal field-of-view (PIR may be adjusted between 180° and 60° of arc by using integral blinders located on either side of the lens). No masking required
- Manual-ON/auto-OFF vacany sensor for installations where manual-ON switching is required but auto-OFF switching is still desired for CEC Title 20 and 24, New York City Law 48
- LED indicator light flashes when sensor detects motion to verify detection is active. Green flashes for ultrasonic, red flashes for PIR
- Time: The delayed OFF time is preset at 30 minutes in the Auto Adapting mode. A choice of four delayed-OFF time settings are available: 30-seconds (for walking test purposes only), 10, 20, and 30 minutes for fixed time and auto adapting
- Self-Adaptive Technology: Callbacks for adjustment are eliminated. Time delay and sensitivity settings are continually adjusted to occupant patterns of use in auto adapt mode
- Vacancy Confirmation: When the time out expires and the relays turn OFF, a 30 second vacancy confirmation exists to turn the relays back on
- False detection circuitry
- Small Motion Sensitivity (U/S): Ultrasonic technology provides excellent minor motion sensitivity
- Ability to disable U/S (OSSMT-TM). For added flexbility, OSSMT-GT has the ability to disable PIR or U/S.
- Exclusive Leviton H.I.S. Circuitry. Specifically designed to handle today's high inrush electronic ballast loads and offer unmatched durability and service
- True Zero-Cross Relay switches at the zero crossing point of the AC power curve to ensure maximum contactor life and compatibility with electronic ballasts

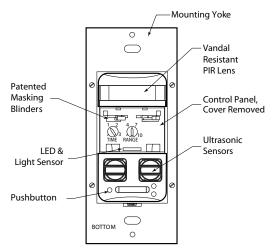
FIELD-OF-VIEW

The OSSMT provides a 180° field-of-view with a maximum coverage area of approximately 2400 square feet. The maximum sensing distance in front of the sensor is 40 feet, and side to side is 30 feet. The "minor motion" zone detects relatively small body movements and allows the lights to stay ON even though a person may not be moving or walking around the room. The remainder of the field-of-view, the "major motion" zone, exhibits a lesser degree of sensitivity and requires larger movements.



DIMENSIONAL DIAGRAMS







INSTALLATION

The OSSMT is preset to deliver optimum performance in a wide variety of applications without requiring any adjustments during installation. Exclusive self-adjusting operating features will automatically compensate for real-time vacancy patterns to provide maximum convenience and energy savings. The unit may replace a single-pole wall switch mounted in a standard wall box. The OSSMT-TD must have a neutral and be properly grounded in order to operate. The OSSMT-GT does not require a neutral for installation. The unit's integral blinders may be used to restrict the field of view to prevent unwanted detection of traffic. It should be positioned at least 6 feet away from HVAC registers. Note that whenever the unit is powered up, it will take approximately 1 minute to begin normal operation.

SPECIFICATIONS

ELECTRICAL			
Line Voltage	120-230-277 VAC		
Power Consumption		U/S & PIR	PIR only
OSSMT-TD	120V 277V	390mW 480mW	190mW 270mW
OSSMT-GT	120V 277V	110mW 340mW	70mW
Operational Frequency	50/60Hz		
Ultrasonic Operating Frequency	40kHz		
Wire Designation		Neutral-White Ground-Greer	-
Load Rating	Incandescent/Tungsten: 800W @ 120V Fluorescent: 1200VA @ 120V 2700VA @ 277V Motor: 1/4 HP @ 120V,		

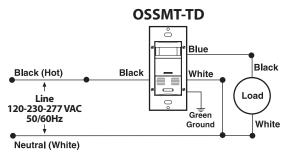
ENVIRONMENTAL			
Operating Temperature Range		32°F to 104°F (0°C to 40°C)	
Storage Temperature Range		14°F to 185°F (-10°C to 85°C)	
Relative H	lumidity 20% to 90% non-condensing		
OTHER			
Listings	OSSMT-TD = UI/cUL OSSMT-GT = ETL/cETL Listed CEC Title 24 Compliant, FCC Compliant, Title 20, NYCL48		
Warranty	Limited Five-Year Warranty		

ORDERING INFORMATION

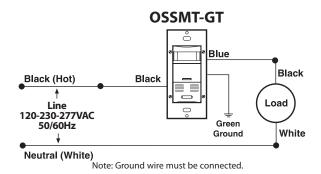
CAT. NO. *	DESCRIPTION
OSSMT-TMX	Multi-Technology Wall Switch Vacancy Sensor
OSSMT-GTx	Multi-Technology Wall Switch Vacancy Sensor, No Neutral

^{*} Replace x with (W) White, (I) Ivory, or (T) Light Almond

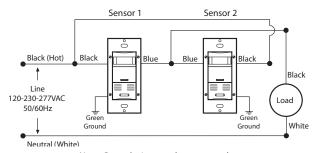
WIRING DIAGRAM



OSSMT-TD Wall Switch Vacancy Sensor Wiring Diagram, Single Location Control



OSSMT-GT Wall Switch Vacancy Sensor Wiring Diagram, Single Location Control



Note: Ground wire must be connected.

OSSMT-GT Wall Switch Vacancy Sensor Wiring Diagram, Two Location Control

 $[\]ensuremath{^{*}}$ NAFTA compliant and Made in USA models available.



LEVITON SPECIFICATION SUBMITTAL	
JOB NAME:	CATALOG NUMBERS:
JOB NUMBER:	

Leviton Manufacturing Co., Inc. Global Headquarters

201 N. Service Rd. Melville, NY 11747-3138 • Tech Line: 1-800-824-3005 Fax: 1-800-832-9538

Leviton Manufacturing Co., Inc. Lighting & Energy Solutions20497 SW Teton Avenue, Tualatin, OR 97062 • Tel: 1-800-736-6682 • Fax: 503-404-5594 • Tech Line (6:00AM-4:00PM P.S.T. Mon-Fri): 1-800-959-6004

Leviton Manufacturing of Canada, Ltd.

165 Hymus Boulevard, Pointe Claire, Quebec HgR 1Eg • Telephone: 1-800-469-7890 • FAX: 1-800-563-1853

Leviton S. de R.L. de C.V.

Lago Tana 43, Mexico DF, Mexico CP 11290 • Tel. (+52) 55-5082-1040 • FAX: (+52) 5386-1797 • www.leviton.com.mx

Visit our Website at: www.leviton.com/les