





















Lighting Solutions For a GREENER World, featuring





Our new, innovative designs and technologies for retrofit applications now provide additional choices within the most comprehensive line of LED retrofit lamps in the industry. From unique, post top lighting with external drivers and a full array of mogul base lamps, to our specialized Pool/Spa and Grow Lights, Light Efficient Design continues to build the highest quality, most cost-effective...

# ...Lighting Solutions For a Greener World!





Introduction to Additional LED Lighting	10
PL / T8 Tube	11
Residential LED Replacement	12
Turtle-Safe Amber I ED	13



000	&	Spa	14



Cinqui inhtTM	Cuali	4 /	c
Simulight	Grow	 13	

Light Efficient Design Representatives.....16

## Sample Program

Try our LED lamps in your project with no risk.

Sample quantities are available with 60-day terms, and can be returned in original cartons within 60 days. That's our "tryout before rollout" guarantee!



#### **Key Features & Benefits**

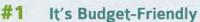
# The Most Complete Line of LED Lamps for HID Retrofit

in the Industry!





# Why Retrofit?



Unlike total fixture replacement, you can retrofit in budget-manageable phases, while achieving energy and maintenance savings.

#2 It Looks Great!

> While keeping your existing fixture styles consistent, our retrofit lamps provide high CRI and your choice of Kelvin temperatures.

#3 It's Easy

Installation is simple—with our convenient retrofits, you simply bypass the ballast, and screw them in.

#4 It's Upgradeable

Technological advances allow us to offer more efficient, high-powered LEDs at a lower cost. Easy upgrades and installation prevents you from being stuck with outdated fixtures.

#5 It's Accredited

















- Over 60 models available
- ▶ Replaces HID lamps up to 400W
- ▶ UL listed for damp locations
- Enclosed fixture safe
- Meets or exceeds Design Lights Consortium (DLC) lumen output and light quality standards
- Lighting Design Lab (LDL) listed
- ▶ 50,000 hour rated life
- 5 year limited warranty
- ▶ FCC compliant



Our patented designs and innovative technology bring you an array of products to suit any retrofit project.

- A return on your investment, often in less than 2 years!
- Design and utility patents pending
- ► -40°F to +122°F ambient temperature range with active
- CCT from 2700K to 5700K, custom CCT available



# **Active Cooling System!**

Far superior to passive cooling systems, many of our lamps feature internal fans, just like those used by major electronics manufacturers for thermal management in server facilities. These 70,000 hour rated fans keep lamps cool, allowing for their placement within enclosed fixtures.







Fixtures retain UL certification with ALL mogul base models!



minn

# Shoe Box / Wall Pack Retrofit Lamps



# NEW Innovative Design!

Includes Support Feet to Prevent Socket Sag

Utility Patent Pending 14/710,301

710,301

80W LED-8089 replaces up to 250W

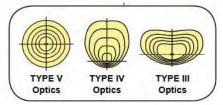
CHDICE OF BASE SIZES E26 E39 Edison Mogul



50W

LED-8088

replaces up to 175W



Pinpoint directional light so no lumens are lost in the box.

#### Compact design fits almost any shoe box application.

All models rotate easily once secured tightly in sockets.



AVAILABLE



120W

LED-8090

replaces up to 400W

Type V, IV, III optics,

PRODUCT	DESCRIPTION		+	LUMENS	POWER USED	REPLACES	BASE	CCT	(I)	<b>©</b>	DIMENSION
	LED-8088E 50W SHOEBOX/	LED-8088E40	LED-8088E40C	4700	50W	175W	E26 Edison	4000K	4	1	8.6° x 3.7
	WALL PACK TYPE V OPTICS	LED-8088E57	LED-8088E57C	5000	50W	175W	E26 Edison	5700K	7	*	8.6° x 3.7
7	LED-8088M 50W SHOEBOX/	LED-8088M40	LED-8088M40C	4700	50W	175W	E39 Mogul	4000K	*	1	8.6" x 3.7
	WALL PACK TYPE V OPTICS	LED-8088M57	LED-8088M57C	5000	50W	175W	E39 Mogul	5700K	4	*	8.6" x 3.7
	LED-8089M 80W SHOEBOX/	LED-8089M40	LED-8089M40C	6910	80W	250W	E39 Mogul	4000K	*	1	11.4" x 4.
T	WALL PACK TYPE V OPTICS	LED-8089M50	LED-8089M50C	7403	80W	250W	E39 Mogul	5000K	7	1	11.4" x 4.
	LED-8090M 120W SHOEBOX/	LED-8090M40	LED-8090M40C	9561	120W	400W	E39 Mogul	4000K	*	1	11.4" x 4.
-	WALL PACK TYPE V OPTICS	LED-8090M50	LED-8090M50C	10434	120W	400W	E39 Mogul	5000K	4	1	11.4" x 4.
	LED-8090M 120W SHOEBOX/	LED-8090M4T4	LED-8090M4C4	9561	120W	400W	E39 Mogul	4000K	1	*	11.4" x 4.
YP	WALL PACK TYPE IV OPTICS	LED-8090M5T4	LED-8090M5C4	10416	120W	400W	E39 Mogul	5000K	*	~	11.4" x 4.
	LED-8090M 120W SHOEBOX/	LED-8090M4T3	LED-8090M4C3	9561	120W	400W	E39 Mogul	4000K	*	*	11.4" x 4.
	WALL PACK TYPE III OPTICS	LED-8090M5T3	LED-8090M5C3	10416	120W	400W	E39 Mogul	5000K	1	1	11.4" x 4.

# **Recessed Can Retrofit Lamps**



30W LED-8055

replaces up to 100W 120° beam angle

> Design Patent 29/519,167







LED-8045

replaces up to 175W

45° beam angle

For use in 6-inch recessed fixtures

# **Bollard Retrofit Lamps**







LED-8029 replaces up to 100W

LED	VS.	Н	ID
24W	100W + 10	W + 100W	100Y
2444			
\$.11 per K	to Operat		
\$110	5	464	

20W LED-8039 replaces up to 70W

#### RODUCT SPECIFICATIONS

PRODUCT	DESCRIPTION		*	LUMENS	POWER USED	REPLACES	BASE	CCT	(I)	(II)	DIMENSIONS
1	LED-8039E 20W	LED-8039E30	N/A	1845	20W	70W	E28 Edison	3000K	1		5.7" X 2.75"
	BOLLARD/ JELLY JAR/SITE	LED-8039E42	N/A	1961	20W	70W	E28 Edison	4200K	1	11	5.7° X 2.75
	LIGHTING	LED-8039E57	N/A	2014	20W	70W	E28 Edison	5700K	1		5.7° X 2.75
1857	LED-8029E 24W	LED-8029E30	LED-8029E30C	2320	24W	100W	E28 Edison	3000K	1		7.1° X 3.15
-	BOLLARD/ JELLY JAR/SITE	LED-8029E42	LED-8029E42C	2319	24W	100W	E28 Edison	4200K	1		7.1° X 3.15
8	LIGHTING	LED-8029E57	LED-8029E57C	2366	24W	100W	E28 Edison	5700K	1		7.1" X 3.15
THE .	LED-8029M 24W	LED-8029M30	LED-8029M30C	2317	24W	100W	E39 Mogul	3000K	1	~	7.6° X 3.15
	BOLLARD/ POST TOP/SITE LIGHTING	LED-8029M42	LED-8029M42C	2225	24W	100W	E39 Mogul	4200K	1	4	7.6° X 3.15
I		LED-8029M57	LED-8029M57C	2387	24W	100W	E39 Mogul	5700K	1	V	7.6° X 3.15
B.	LED-8055E 30W	LED-8055E27	LED-8055E27C	1868	30W	100W	E28 Edison	2700K	1		5.8" X 4.7"
EMPO I	HI-POWER PAR 38	LED-8055E42	LED-8055E42C	2194	30W	100W	E28 Edison	4200K	1		5.8" X 4.7"
	LIGHTING	LED-8055E57	LED-8055E57C	2187	30W	100W	E26 Edison	5700K	1		5.8" X 4.7"
1	LED-8055M 30W	LED-8055M27	LED-8055M27C	1868	30W	100W	E39 Mogul	2700K	1	*	6.97° X 4.7
	HI-POWER PAR 38	LED-8055M42	LED-8055M42C	2194	30W	100W	E39 Mogul	4200K	1	4	6.97° X 4.7
" IIIIII	LIGHTING	LED-8055M57	LED-8055M57C	2187	30W	100W	E39 Moguli	5700K	1	1	6.97° X 4.7
F	LED-8045M 50W	LED-8045M27	LED-8045M27C	3478	50W	175W	E39 Mogul	2700K	4	~	7" X 4.7"
(0111110)	HI-POWER PAR 38	LED-8045M42	LED-8045M42C	4813	50W	175W	E39 Mogul	4200K	1	1	7" X 4.7"
mone	LIGHTING	LED-8045M50	LED-8045M50C	4480	50W	175W	E39 Mogul	5000K	1	1	7" X 4.7"



email: sales@led-llc.com



# Post Top Retrofit Lamps with External Drivers

# Perfect for Street Lighting





External driver can be mounted up to 20 meters from the lamp.



LED-8084
replaces up to 175W

Unique and innovative shape mimics that of traditional HID lamps.



replaces up to 250W



# Dimmable 3 Ways!

- ▶ 0-10V DC dimming
- ► PWM (Pulse Width Modulation)
- Resistive



	PRODUCT	DESCRIPTION		LUMENS	POWER USED	REPLACES	BASE	сст	LISTED	<b>®</b>	DIMENSIONS
t Top		LED-8084M 45W	LED-8084M42	4273	45W	175W	E39 Mogul	4200K	1	1	10.75" x 4.02"
iver Pos		POST TOP / SITE LIGHTING	LED-8084M57	4509	45W	175W	E39 Mogul	5700K	~	1	10.75" x 4.02"
ernal Dri		LED-8085M 60W	LED-8085M42	5807	60W	250W	E39 Mogul	4200K	1	1	10.5" X 3.93"
Extern		POST TOP / SITE LIGHTING	LED-8085M57	6130	60W	250W	E39 Mogul	5700K	v	~	10.5" X 3.93"



# Post Top Retrofit Lamps







# Five models!

Retrofit into most post tops while maintaining your current fixture style





LED \$851 SAVED

LED

45W

\$248

45W LED-8024

replaces up to 175W

100W LED-8027

replaces up to 250W





LED-8046

**Design Patent** 29/518.880









PRODUCT	DESCRIPTION		+	LUMENS	POWER USED	REPLACES	BASE	CCT	(E)	Ē	DIMENSIONS
111	LED-8033E	LED-8033E30	LED-8033E30C	3889	38W	175W	E26 Edison	3000K	1		9.53° X 3.15°
	38W POST TOP / SITE	LED-8033E42	LED-8033E42C	4367	38W	175W	E26 Edison	4200K			9.53" X 3.15"
Y	LIGHTING	LED-8033E57	LED-8033E57C	4275	38W	175W	E26 Edison	5700K	1		9.53" X 3.15"
	LED-8024E	LED-8024E30	LED-8024E30C	4969	45W	175W	E26 Edison	3000K	1		9.22" X 3.15"
ш	45W POST TOP / SITE	LED-8024E42	LED-8024E42C	5361	45W	175W	E28 Edison	4200K	~		9.22" X 3.15"
- P	LIGHTING	LED-8024E57	LED-8024E57C	5037	45W	175W	E26 Edison	5700K	1		9.22" X 3.15"
Ketro	LED-8024M	LED-8024M30	LED-8024M30C	5107	45W	175W	E39 Mogul	3000K		1	9.75" X 3.25"
<del>d</del>	45W POST TOP / SITE	LED-8024M42	LED-8024M42C	5148	45W	175W	E39 Mogul	4200K		1	9.75" X 3.25"
lsost T	LIGHTING	LED-8024M57	LED-8024M57C	5297	45W	175W	E39 Mogul	5700K	1	1	9.75" X 3.25"
	LED-8046M	LED-8046M30	LED-8046M30C	5850	65W	250W	E39 Mogul	3000K	1	1	11.22" X 3.98
I W	65W POST TOP / SITE	LED-8046M42	LED-8046M42C	6350	65W	250W	E39 Mogul	4200K	1	1	11.22" X 3.98"
V	LIGHTING	LED-8046M57	LED-8046M57C	6497	65W	250W	E39 Mogul	5700K	1	1	11.22" X 3.98
	LED-8027M	LED-8027M30	LED-8027M30C	10803	100W	250W	E39 Mogul	3000K	1	×	11.9" X 4.9"
	100W POST TOP / SITE	LED-8027M42	LED-8027M42C	10869	100W	250W	E39 Mogul	4200K	1	4	11.9" X 4.9"
8	LIGHTING	LED-8027M57	LED-8027M57C	10083	100W	250W	E39 Mogul	5700K		*	11.9" X 4.9"



# **High Bay Retrofit Lamps**

A simple upgrade to your existing high bay fixtures that can be done today!



# Retrofits into most popular high bay fixtures

# LED VS. HID 150W Cost to Operate \$.11 per KWh / 50K Hours \$825 \$2,480 LED \$1,655 SAVED

4200K 5700K

TWO
COLOR TEMPS

**AVAILABLE** 

150W LED-8032 replaces



Total downlight for ultra-high ceilings

#### Ideal for use in:

- **▶** Factories
- **▶** Warehouses
- **▶** Gymnasiums

Design Patent

29/519,210

- **▶** Auditoriums
- ► Large retail stores
- ► Industrial spaces

150W LED-8030

Design Patent D723,194



Aims light upward, sideways, and down

# replaces up to 250W

100W

PRODUCT	DESCRIPTION		+	LUMENS	POWER USED	REPLACES	BASE	ССТ	LISTED	®	DIMENSIONS
A	LED-8036M 100W	LED-8036M42	LED-8036M42C	10698	100W	250W	E39 Mogul	4200K	1	4	7.6" X 7.9
4 14	HIGH BAY LIGHTING	LED-8036M57	LED-8036M57C	10465	100W	250W	E39 Mogul	5700K	£	1	7.6" X 7.9
	LED-8030M 150W	LED-8030M42	LED-8030M42C	15515	150W	400W	E39 Mogul	4200K	1	1	9.2" X 9,1
1	HIGH BAY LIGHTING	LED-8030M57	LED-8030M57C	15515	150W	400W	E39 Mogul	5700K	*	1	9.2" X 9.1
	LED-8032M 150W	LED-8032M42	LED-8032M42C	15020	150W	400W	EX39 Mogul	4200K	*	1	9.4" X 9.1"
4111	HIGH BAY LIGHTING	LED-8032M57	LED-8032M57C	14149	150W	400W	EX39 Mogul	5700K	1	1	9.4" X 9.1"



# Low Bay Retrofit Lamps



Perfect retrofit for parking garages and retail applications



52W

CHOICE OF BASE SIZES

LED-8025

replaces up to 175W

**Design Patent** 29/415,685

**Utility Patent Pending** 13/645,209

Our low profile design is useful in low bays where substantial light pool is desired on the ground.

# Parking garages realize fast ROI due to 24/7 operation.

Bright LED light provides a safe, well lit, security camera-conducive environment.



Uplight provides ceiling illumination and eliminates cave effect

60W LED-8035

replaces up to 175W

**Design Patent** 29/461,332

**Utility Patent Pending** 14/035,504

DESCRIPTION REPLACES



COLOR TEMPS AVAILABLE

5700K

4200K



email: sales@led-llc.com



# Lighting Solutions For a GREENER World

Beyond HID Retrofit lighting solutions, Light Efficient Design offers a complete array of other energy-saving products, that are suitable for both commercial/industrial and popular residential applications.

Our LED retrofit and replacement lamp assortment is the most comprehensive product line in the industry. Making the switch to LED is easily attainable with our broad product selection. Light Efficient Design is your one-stop shop for lighting.

- Direct energy savings up to 80%
- Reduced carbon footprint and greenhouse gases
- Longer life = savings on labor and replacement
- Fewer replacements = less waste and disposal impact
- Brilliant LED colors mean brighter light with no UV or inert gases
- Light Efficient Design offers our high-quality LED products only through lighting professionals at your local electrical distributor or lighting showroom
- Visit our website for full product assortment, spec sheets, LM79/LM80 reports, and our warranty details



# PL / T8 Linear Retrofit Lamps





9W LED-7310 G24q 4 pin replaces up to 26W

Long lasting LED alternative for walls or recessed areas in offices, hotels, lobbies, schools etc.



10W LED-7308

G24q 4 pin replaces up to 26W

10W LED-7302 G24d 2 pin replaces up to 26W

10W LED-7304 G24q 4 pin replaces up to 26W



**Energy-Saving Replacement** for Fluorescent T8 Tubes

10W 2'T8 LED-6111

replaces up to 26W

12.7W 3'T8 LED-6123

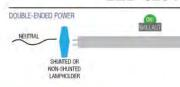
18W 4'T8 LED-6115



18W 4'T8 LED-6204



NON-SHUNTED LAMPHOLDER SINGLE-ENDED POWER BA) ASI





#### PRODUCT SPECIFICATIONS

PRODUCT	DESCRIPTION			LUMENS	POWER USED	REPLACES	BASE	CCT	BEAM ANGLE	(A)	1	DIMENSIONS
	LED-7310 9W OMNI-DIRECTIONAL 4-PIN PL LIGHTING	LED-7310-40A	N/A	750	9W	26W	G24q	4000K	360°			8.8" X 1.4"
	LED-7302 10W	LED-7302-35A	LED-7302-35C	932	10W	26W	G24d	3500K	180°	1	1	5.5" X 2.2"
-	HORIZONTAL 2-PIN PL LIGHTING	LED-7302-42A	LED-7302-42C	1013	10W	26W	G24d	4200K	180°	1	1	5.5" X 2.2
	LED-7304 10W	LED-7304-35A	LED-7304-35C	920	10W	26W	G24q	3500K	180°	1	1	5.5° X 2.2
	4-PIN PL LIGHTING	LED-7304-42A	LED-7304-42C	1032	10W	26W	G24q	4200K	180°	1	1	5.5" X 2.2"
VIII.	LED-7306 10W VERTICAL 2-PIN PL LIGHTING	LED-7306-35A	LED-7306-35C	1043	10W	26W	G24d	3500K	120°	1	1	6.11° X 3.7
		LED-7306-42A	LED-7306-42C	1071	10W	26W	G24d	4200K	120°	1	1	8.11° X 3.7
ATTIME.	LED-7308 10W	LED-7308-35A	LED-7308-35C	1085	10W	26W	G24q	3500K	120°	1	1	6.11° X 3.7
	VERTICAL 4-PIN PL LIGHTING	LED-7308-42A	LED-7308-42C	1037	10W	26W	G24q	4200K	120°	1	1	6.11° X 3.7
11.	2' T8 LED 10W FROSTED LENS	LED-6111-UL-2-40K-BFR	N/A	1000	10W	17W	G13	4000K	120°	1		23.1° X 1.12
K	3' T8 LED 12.7W FROSTED LENS	LED-6123-UL-3-40K-BFR	N/A	1346	12.7W	25W	G13	4000K	120°	1		35.1° X 1.12
	4' T8 LED 18W	LED-6115-UL-4-40K-BFR	N/A	1880	18W	32W	G13	4000K	120°	1		47.2° X 1.12
10	FROSTED LENS	LED-6115-UL-4-57K-BFR	N/A	1880	18W	32W	G13	5700K	120°	1		47.2° X 1.12
	4' T8 LED 18W DOUBLE END FROSTED LENS	LED-6204-UL-4-40K-BFR	N/A	1880	18W	32W	G13	4000K	120°			47.2° X 1.12



email: sales@led-llc.com



# Energy efficient direct replacement LED bulbs for residential and commercial applications

PRODUCT	DESCRIPTION		LUMENS	POWER USED	DIMMABLE	REPLACES	BASE	CCT	BEAM ANGLE	VOLTAGE	RATED LIFE (Hra)	WARRANTY		(E)	DIMENSIONS
(8)	LED-1735 8W PAR 20	LED-1735-30K-B	819	8W	*	50W	E26 Edison	3000K	40°	120V	25K	5 YR	¥	4	3.54" X 2.48
	REPLACEMENT LIGHTING	LED-1735-50K-B	836	8W	1	50W	E26 Edison	5000K	40°	120V	25K	5 YR		8	3.54" X 2.48
産	LED-1736 13W	LED-1736-30K-B	830	13W	8	75W	E26 Edison	3000K	40°	120V	25K	5 YR	*	1	4.5" X 3.5"
	PAR 30 REPLACEMENT	LED-1736-50K-B	1006	13W	~	75W	E26 Edison	5000K	40°	120V	25K	5 YR		*	4.5" X 3.5"
	LIGHTING	LED-1736-50K-277	1000	13W	Ý	75W	E26 Edison	5000K	40°	277V	25K	5 YR		4	4.5" X 3.5"
/2	LED-1737 17W	LED-1737-30K-B	1298	17W	*	100W	E26 Edison	3000K	40°	120V	25K	5 YR	~	1	5.2' X 4.6'
	PAR 38 REPLACEMENT	LED-1737-50K-B	1530	17W	1	100W	E26 Edison	5000K	40°	120V	25K	5 YR		v	5.2" X 4.6"
	LIGHTING	LED-1737-50K-277	1530	17W	~	100W	E26 Edison	5000K	40°	277V	25K	5 YR		*	5.2" X 4.6"
m.	LED-1739 12W	LED-1739-30K-B	912	12W	*	75W	E26 Edison	3000K	120°	120V	25K	5 YR	1	1	5.3° X 3.75
20	BR30 REPLACEMENT	LED-1739-50K-B	944	12W	- 5	75W	E26 Edison	5000K	120°	120V	25K	5 YR		1	5,3* X 3.75
-	LIGHTING	LED-1739-50K-277	944	12W	4	75W	E26 Edison	5000K	120°	277V	25K	5 YR		*	5.3° X 3.75
m	LED-1740 17W	LED-1740-27K	1111	17W	Ý	120W	E26 Edison	2700K	120°	120V	25K	5 YR	1	1	6.4" X 5.0"
200	BR40 REPLACEMENT	LED-1740-50K	1160	17W	~	120W	E26 Edison	5000K	120°	120V	25K	5 YR		7	6.4" X 5.0"
-	LIGHTING	LED-1740-50K-277	1100	17W	~	120W	E28 Edison	5000K	120°	277V	25K	5 YR		V	6.4" X 5.0"
1	CANDELABRA 3W	LED-3025	155	3W		25W	E12	2700K	240°	120V	35K	5 YR		4	4.4° X 1.25
-	FLAME REPLACEMENT	LED-3025-2200	155	3W	4	25W	E12	2200K	240°	120V	35K	5 YR		1	4.4* X 1.25
10	CANDELABRA 3W	LED-3026	160	3W	4	25W	E12	2700K	240°	120V	35K	5 YR		1	4.2" X 1"
1	TORPEDO REPLACEMENT	LED-3026-2200	180	3W	4	25W	E12	2200K	240°	120V	35K	5 YR		4	4.2° X 1°
6	MR16 3W	LED-4200	160	3W		20W	GU5.3	3000K	38°	12V	25K	5 YR		1	1.75' X 1.87
Cand	REPLACEMENT	LED-4201	200	3W		20W	GU5.3	4500K	38°	12V	25K	5 YR		1	1.75" X 1.87
dia	MR16 7W	LED-4250-27K-B	401	7W	4	45W	GU5.3	2700K	40°	12V	25K	5 YR	1	4	1.87° X 1.87
: 60	REPLACEMENT	LED-4250-50K-B	488	7W	*	50W	GU5.3	5000K	40°	12V	25K	5 YR		1	1.87° X 1.87
400	GU10 7W	LED-5250-27K	401	7W	1	40W	GU10	2700K	40°	120V	25K	5 YR		1	1.9" X 1.9"
1 816	REPLACEMENT	LED-5250-50K	439	7W	~	40W	GU10	500DK	40°	120V	25K	5 YR		1	1.9" X 1.9"
10	A19 7W REPLACEMENT	LED-1028-27K-B	480	7W	· Y	40W	E26 Edison	2700K	220°	120V	25K	5 YR		1	4.5° X 2.5°
186	A19 9.5W REPLACEMENT	LED-1029-27K-B	800	9.5W	-	60W	E26 Edison	2700K	220°	120V	25K	5 YR			4.5" X 2.5"
-0	PAR 20 3W OUTDOOR	LED-1680-B	240	3W		20W	E26 Edison	2700K	120°	120V	35K	2 YR		1	3.5" X 2.5"
	PAR 30 4W OUTDOOR	LED-1671-B	320	4W		35W	E26 Edison	2700K	120°	120V	35K	2 YR		4	3.9° X 3.82
	PAR 38 7W OUTDOOR	LED-1676-B	850	7W		50W	E28 Edison	2700K	120°	120V	35K	2 YR		4	5.5° X 4.9°

#### **Turtle Safe Retrofit Lamps**





Prevent Sea Turtle Endangerment With Turtle-Friendly Amber LEDs

Lighting management around beachfront areas is an important consideration for sea turtle conservation. According to research from The Georgia Sea Turtle Center at Jekyll Island, "Sea Turtles instinctually use lighting cues to orient themselves on the beach." Certain types of lighting can disorient turtles while nesting or searching for open water.



5W MR16 LED-4270 replaces up to 15W



6W PAR20 LED-1730 replaces up to 20W



7W A19 LED-1733 replaces up to 25W



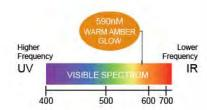
12W PAR30 LED-1731-B replaces up to 40W



15W LED-8039 replaces up to 70W



17W PAR38 LED-1732-B replaces up to 50W



PRODUCT	DESCRIPTION		LUMENS	POWER USED	BEAM ANGLE	REPLACES	BASE	CCT	VOLTAGE	RATED LIFE (Hrs)	(E)	DIMENSIONS
Am.	MR16 5W AMBER	LED-4270	150	5W	30°	15W	GU5.3	590nM	12V	25K	1	1.75" X 2"
T.	PAR 20 6W AMBER	LED-1730	200	6W	30°	20W	E26 Edison	590nM	120V	25K	1	3.4" X 2.4"
9	A19 7W AMBER	LED-1733	225	7W	120°	25W	E26 Edison	590nM	120V	25K	1	5.75" X 2.3"
9	PAR 30 12W AMBER	LED-1731-B	350	12W	40°	40W	E26 Edison	590nM	120V	25K	1	4.25" X 3.75
	LED-8039 15W AMBER	LED-8039EAMB	576	15W	360°	70W	E26 Edison	590nM	120-277∨	50K	1	5.7" X 2.75
9	PAR 38 17W AMBER	LED-1732-B	500	17W	40°	50W	E26 Edison	590nM	120V	25K	4	5.4" X 4.75





## Pool & Spa LED Replacement Lamps



#### REPLACES MOST PAR STYLE POOL LAMPS

#### **FROSTED LENS**

Diffuses and spreads LED light

#### ADVANCED LED COOLING

Internal fan ensures long LED life

#### LOW MAINTENANCE / LONG LIFE LED

Up to 50,000 hours



#### 30W **LED-8055EW**

replaces up to 300W 120° beam angle Bright white light

# 7 Solid Color Modes















example:





30W **LED-8055EC** 

replaces up to 300W 120° beam angle Color-changing animated modes

PRODUCT	DESCRIPTION		LUMENS	POWER USED	BEAM ANGLE	REPLACES	BASE	CCT	(F)	DIMENSIONS
	LED-8055EC 30W - PAR 38 COLOR CHANGING	LED-8055EC	N/A	30W	120°	>300W Halogen	E26 Edison	N/A	1	5.8" X 4.7"
	LED-8055EW 30W - PAR 38 BRIGHT WHITE	LED-8055EW	N/A	30W	120°	>300W Halogen	E26 Edison	N/A	1	5.8" X 4.7"
		LED-8055EC 30W - PAR 38 COLOR CHANGING LED-8055EW 30W - PAR 38	LED-8055EC 30W - PAR 38 COLOR CHANGING LED-8055EC LED-8055EW 30W - PAR 38 LED-8055EW	LED-8055EC 30W - PAR 38 COLOR CHANGING LED-8055EC N/A LED-8055EW 30W - PAR 38 LED-8055EW N/A	LED-8055EC 30W - PAR 38 COLOR CHANGING  LED-8055EW 30W - PAR 38 LED-8055EW N/A 30W	LED-8055EC 30W - PAR 38 COLOR CHANGING LED-8055EC N/A 30W 120°  LED-8055EW 30W - PAR 38 LED-8055EW N/A 30W 120°	LED-8055EC 30W - PAR 38 COLOR CHANGING   LED-8055EW   N/A 30W 120°   Halogen	LED-8055EC 30W - PAR 38   LED-8055EC N/A 30W 120°   S300W Halogen   Haloge	LED-8055EC 30W - PAR 38 COLOR CHANGING   LED-8055EW   N/A 30W 120°   S300W   E26 Edison   N/A   COLOR CHANGING   LED-8055EW 30W - PAR 38   LED-8055EW   N/A 30W 120°   S300W   E26   N/A   Halogen   Edison   N/A   COLOR CHANGING   E26   N/A   COLOR	LED-8055EC 30W - PAR 38 COLOR CHANGING LED-8055EC N/A 30W 120° >300W E26 Edison N/A ✓  LED-8055EW 30W - PAR 38 LED-8055EW N/A 30W 120° >300W E26 N/A ✓



## **LED Grow Lights**





SimuLight is a reliable solution for effective agricultural lighting. Using the latest scientific research, SimuLight grow lights by Light Efficient Design help growers achieve higher yields and ROI.

#### **Applications:**

Greenhouses and Nurseries
Hydroponics and Aquaponics
Indoor Farms and Plant Factories
Custom Applications (call for details)



- ENERGY EFFICIENCY Save over 50% compared to HID
- RELIABILITY
   Save money on maintenance and re-lamping
- PRODUCTIVITY Improve yields and quality throughout the year
- LOWER HEAT OUTPUT Reduces cooling and ventilation needs
- TARGETED SPECTRUM Give plants the light energy they need



Commercial LED-9630G



Retrofit LED-8032MGB



Modular LED-9613G



T8 – 4' Linear Tube LED-6114-00-UL-4-GEN

#### PRODUCT SPECIFICATIONS

				The state of the s			
Model Number	Actual Watts	Replaces (HID equiv)	Input Voltage	Base / Mount	Certifications		
LED-9630G	150	300	120-277	Bracket	UL IP65		
LED-9630G-HV	150	300	200-480	Included	UL IP65		
LED-9611G	180	300	100-277		CE		
LED-9613G	360	600	100-277	Hanging Straps	CE		
LED-9614G	540	1000	100-277	Included	CE		
LED-6114-00-UL-4-GEN	17	32	US models	Bi-Pin	UL		
LED-8055EGE	25	50	120-277	E26-Edison	UL		
LED-8025EGE	50	100		E26-Edison	UL		
LED-8026MGE	100	200	Canada models	E39-Mogul	UL		
LED-8032MGB	150	300	120-347	E39-Mogul	UL		

Whatever Your Crop, Whatever Your Season...

Grow It Right with SimuLight!





- Hallmarketing WA/AK 503-265-8028
- Pro-Line Sales & Marketing OR 503-692-6993
- Davelaar Sales N. CA 925-373-6639
- Stiles & Associates Las Vegas 702-253-7373
- The Larson Group S. CA 858-705-0718
- Hallmarketing MT/ID 208-941-6265
- Wilson Sales UT/ID 801-292-4867
- Donahue Sales AZ 760-439-0731
- Electrical Lines CO/WY 303-722-5721
- Mountain State Agency NM 505-867-5805

- 12 Bell & McCoy TX Dallas - 972-406-8700 Houston - 713-671-8000 San Antonio - 210-832-9205
- 13 JD Martin OK 800-444-2306
- 14 Precision Elec. Sales KS/W. MO 816-350-1114
- 15 Strauss Arch. Eng. IA/NE/W. IL 309-848-9010
- 16 Lee Noonan MN/ND/SD 763-560-1228
- Engineered Rep. Inc. WI 920-751-3922
- 18 McDonald & Assoc. IL 847-577-0888
- 19 Martin Electrical Sales E. MO 314-966-8659
- 20 Stone Sales AR/N. MS/W.TN 501-327-1185

- 21 Professional Lighting Sales LA 225-296-5906
- 22A JE Heusser Agency AL/FL panhandle 888-588-5368
- 22B Bishop & Brogdon GA 404-494-4333
- Gorin Cockrell McCoy FL 800-241-8657
- 24 Electri-Products NC/SC 336-294-6230
- 25 Electrical Sales Assoc. TN 615-242-2774
- 26 Hasselbach & Assoc. KY/OH KY - 573-771-9909 N. OH - 216-403-0180 S. OH - 513-771-9909
- 27 New Century Sales IN 317-334-9697
- Electrical Sales Midwest MI 248-449-2643

- Paolicelli & Assoc. PA/WV 412-276-8816
- Hudson Allianz VA 804-282-1864
- R.C. Colerick MD/W. DC 410-421-9511
- Kunz Powell E. PA/S. NJ/DE 610-722-5701
- Ultimate Sales Assoc. N. NJ 732-739-5290
- Russo Lighting Assoc. Metro NYC 516-997-4140
- RD Wright NY, N. of Westchester 518-966-5980
- Flynn & Reynolds MA/CT/RI/ME/VT 978-454-1098
- Luce Assoc. of Hawaii HI 808-681-3334



- Pacific Coast Agency British Columbia 604-598-8696
- 2 Brydan Sales Alberta 780-328-1520
- Industrial Solutions Network Saskatchewan/Manitoba 306-242-2599
- Humelec Associates Ontario 905-276-3301
- 5 Laplante Quebec 514-341-2340
- Munden Enterprises New Brunswick//Newfoundland Prince Edward Island 902-405-8545

Distributed By:

For product downloads, go to www.led-llc.com/documents/technical













Scan to learn more about our products >





(P) 847-380-3540 (F) 847-380-3542 Email: sales@led-llc.com

www.led-llc.com