Stock Guide - January 2017



Halo • Halo Track & Surface • Halo Commercial • Metalux • All-Pro Ambient • Lumark Outdoor • Lumark Indoor • All-Pro Outdoor Security & Worklights • Sure-Lites • All-Pro Emergency • Atlite Emercency/Exit • Portfolio • IRiS • Lumiere • Fail-Safe • MWS • HID Accessories • Poles • Controls



Stock Guide - January 2017



Halo • Halo Track & Surface • Halo Commercial • Metalux • All-Pro Ambient • Lumark Outdoor • Lumark Indoor • All-Pro Outdoor Security & Worklights • Sure-Lites • All-Pro Emergency • Atlite Emercency/Exit • Portfolio • IRiS • Lumiere • Fail-Safe • MWS • HID Accessories • Poles • Controls



CATALOG		CASE PALLET
NUMBER	DESCRIPTION	UPC CODE WEIGHT QTY QTY NJ IL TX CA GA

Halo 3" H3 Housing

5 115 1100	Sing					
Je le	IC Air-Tite - H36ICAT H36ICAT	3" HOUSING IC AIR-TITE SHALLOW CEILING 120V LINE VOLTAGE, GU10	623961361302	5.977	4	64 • • • • • *
- -	IC Air-Tite - H38ICAT H38ICAT	3" HOUSING IC AIR-TITE 120V LINE VOLTAGE, GU10	623961361272	4.198	4	64 • • • • • *
	Non-IC Air-Tite Remoa H36RTAT	Iel 3" HOUSING NON-IC AIR-TITE SHALLOW CEILING 120V LINE VOLTAGE, REMODEL, GU10	623961361326	0.57	6	252 • • • • • • *
All a	Non-IC Air-Tite H36TAT	3" HOUSING NON-IC AIR-TITE SHALLOW CEILING 120V LINE VOLTAGE, GU10	623961377662	1.733	6	144 • • • • • • *

3" H3 Low Voltage Housing

	IC Air-Tite - H36LVICA	г					
	H36LVICAT	3" HOUSING IC AIR-TITE SHALLOW CEILING 12V LOW VOLTAGE, MR16	623961361333	5.661	4	64 • • • • • *	
	IC Air-Tite - H38LVICA	г					
	H38LVICAT	3" HOUSING IC AIR-TITE 12V LOW VOLTAGE, MR16	623961361289	5.16	4	80 • • • • • *	
	Non-IC Air-Tite Remod	el					
- D	H36LVRTAT	3" HOUSING NON-IC AIR-TITE SHALLOW CEILING 12V LOW VOLTAGE REMODEL, MR16	623961361340	2.298	6	168 • • • • • *	
	H36LVRTAT277	3" HOUSING NON-IC AIR-TITE SHALLOW CEILING, 277V (DUAL-TAP 120/277V) TRANSFORMER, LOW VOLTAGE, REMODEL, MR16	080083528479	3.2	6	216 • *	
	Non-IC Air-Tite						
100	H36LVTAT	3" HOUSING NON-IC AIR-TITE SHALLOW CEILING 12V LOW VOLTAGE, MR16	623961361357	3.323	6	120 • • • • • *	
1 - Ch	H36LVTAT277	3" HOUSING NON-IC AIR-TITE SHALLOW CEILING, 277V (DUAL-TAP 120/277V) TRANSFORMER, LOW VOLTAGE, MR16	623961690068	4.18	6	168 • *	
3" H3 Trim	1						
	Adjustable Pinhole Ba	ffle - 15 Degree Tilt					
	3001BKBB	3" TRIM ADJUSTABLE 15 DEGREE PINHOLE BLACK TRIM WITH BLACK BAFFLE	623961379673	0.675	36	864	¢
0	3001TBZBB	3" TRIM ADJUSTABLE 15 DEGREE PINHOLE TUSCAN BRONZE TRIM WITH BLACK BAFFLE	623961591976	0.632	36	576	¢
	3001WHBB	3" TRIM ADJUSTABLE 15 DEGREE PINHOLE WHITE TRIM WITH BLACK BAFFLE	623961379727	0.632	36	864 • • • •	¢
	3001SNBB	3" TRIM ADJUSTABLE 15 DEGREE PINHOLE SATIN NICKEL TRIM WITH BLACK BAFFLE	623961379703	0.638	36	432 •	¢



	CATALOG NUMBER	DESCRIPTION	UPC CODE	WEIGHT	CASE QTY	QTY NJ IL TX CA GA	
	Adjustable Pinhole	Reflector - 15 Degree Tilt					
	3002WHC	3" TRIM ADJUSTABLE 15 DEGREE PINHOLE WHITE TRIM WITH CLEAR REFLECTOR	623961384349	0.61	36	864 • •	9
ï	Adjustable Pinhole	Baffle - 35 Degree Tilt					
	3003BKBB	3" TRIM ADJUSTABLE 35 DEGREE BAFFLE BLACK TRIM WITH BLACK BAFFLE	623961384929	0.675	36	864 • •	9
	3003SNB	3" TRIM ADJUSTABLE 35 DEGREE BAFFLE SATIN NICKEL TRIM WITH SATIN NICKEL BAFFLE	623961384417	0.692	36	864	4
	3003TBZB	3" TRIM ADJUSTABLE 35 DEGREE BAFFLE TUSCAN BRONZE TRIM WITH TUSCAN BRONZE BAFFLE	623961591990	0.69	36	864	4
	3003WHBB	3" TRIM ADJUSTABLE 35 DEGREE BAFFLE WHITE TRIM WITH BLACK BAFFLE	623961384431	0.6	36	864 • •	4
	3003WHWB	3" TRIM ADJUSTABLE 35 DEGREE BAFFLE WHITE TRIM WITH WHITE BAFFLE	623961384455	0.68	36	864 • • • • •	0
	Adjustable Reflected						
	3004SN	3" TRIM ADJUSTABLE 35 DEGREE REFLECTOR SATIN NICKEL TRIM WITH SATIN NICKEL REFLECTOR	623961384523	0.675	36	864	4
	3004TBZ	3" TRIM ADJUSTABLE 35 DEGREE REFLECTOR TUSCAN BRONZE TRIM WITH TUSCAN BRONZE REFLECTOR	623961592003	0.621	36	864	ব
	3004WHC	3" TRIM ADJUSTABLE 35 DEGREE REFLECTOR WHITE TRIM WITH CLEAR REFLECTOR	623961384547	0.596	36	864 • • • • •	4
	3004WHH	3" TRIM ADJUSTABLE 35 DEGREE REFLECTOR	080083588220	0.599	36	864 • • •	4
	3004WHW	WHITE TRIM WITH HAZE REFLECTOR 3" TRIM ADJUSTABLE 35 DEGREE REFLECTOR	623961401091	0.476	6	864 • • • • •	4
	3007TBZ	WHITE TRIM WITH WHITE REFLECTOR 3" TRIM LENSED SHOWER LIGHT 15□ TUSCAN BRONZE TRIM WITH TUSCAN BRONZE REFLECTOR	080083607389	0.764	36	432 •	•
	Adjustable Slot Ap	erture - 35 Degree Tilt					
)	3006TBZBB	3" TRIM ADJUSTABLE SLOT 35 DEGREE APERTURE TUSCAN BRONZE TRIM WITH BLACK BAFFLE	623961592010	0.6	36	864	ৰ
	3006WHBB	3" TRIM ADJUSTABLE SLOT 35 DEGREE APERTURE WHITE TRIM WITH BLACK BAFFLE	623961379635	0.669	36	864	0
	Lensed Shower Lig	ht - 15 Degree Tilt					
	3007PCC	3" TRIM LENSED SHOWER LIGHT 15 DEGREE POLISHED CHROME TRIM WITH CLEAR REFLECTOR	623961384776	0.613	6	864	ৰ
	3007SN	3" TRIM LENSED SHOWER LIGHT 15 DEGREE SATIN NICKEL TRIM WITH SATIN NICKEL REFLECTOR	623961384790	0.6	36	864	4
	3007WHC	3" TRIM LENSED SHOWER LIGHT 15 DEGREE WHITE TRIM WITH CLEAR REFLECTOR	623961384813	0.617	36	864 • • • •	4
	Shower Light						
	3008FG	3" TRIM SHOWER LIGHT WHITE PLASTIC TRIM WITH FROSTED GLASS LENS	623961384837	0.417	36	864 • • • • • •	4
i	Adjustable Gimbal	- 35 Degree Tilt					
	3009BKBB	3" TRIM ADJUSTABLE 35 DEGREE GIMBAL BLACK WITH BLACK BAFFLE	623961384592	0.6	36	864 •	4
	3009SNBB	3" TRIM ADJUSTABLE 35 DEGREE GIMBAL SATIN NICKEL WITH BLACK BAFFLE	623961384615	0.638	36	864 • •	4
	3009TBZBB	3" TRIM ADJUSTABLE 35 DEGREE GIMBAL TUSCAN BRONZE WITH BLACK BAFFLE	623961592249	0.571	36	864 • • •	4
	3009WHBB	3" TRIM ADJUSTABLE 35 DEGREE GIMBAL WHITE WITH BLACK BAFFLE	623961384646	0.599	36	864 • •	4
	3009WHWB	3" TRIM ADJUSTABLE 35 DEGREE GIMBAL WHITE WITH WHITE BAFFLE	623961384660	0.683	36	864 • • • • •	4
	Super Adjustable, 8	80 Degree, Tuscan Bronze					



DESCRIPTION

Square Adjustable - 15 Degree Tilt

CASE PALLET UPC CODE WEIGHT QTY QTY NJ IL TX CA GA



CATALOG NUMBER

		el - H99RAT					—
-	C Air-Tite - H99ICAT H99ICAT	4" HOUSING IC AIR-TITE SHALLOW CEILING 120V LINE VOLTAGE	080083582259	2.4	6	144 • • • • • *	
bu	sing						
3	3020WW	3" TRIM WALL WASH PINHOLE WHITE TRIM WITH CLEAR REFLECTOR AND CLEAR KICK REFLECTOR	080083514533	1.135	6	180	
Ī	Wall Wash Pinhole with						
3	3017FGS	3" TRIM, FROST ALL-GLASS CURVE SHOWER TRIM WITH WHITE BASE	080083514502	0.916	1	252	
	All-Glass Frost Curve	•	000000544500	0.046		050	
3	8013WH	3" TRIM ADJUSTABLE 15 DEGREE SQUARE GIMBAL TRIM, WHITE	623961978432	0.556	36	864 • • • • •	
3	3013TBZ	3" TRIM ADJUSTABLE 15 DEGREE SQUARE GIMBAL TRIM, TUSCAN BRONZE	623961978487	1.556	36	216	
3	3013SN	3" TRIM ADJUSTABLE 15 DEGREE SQUARE GIMBAL TRIM, SATIN NICKEL	623961978463	0.508	36	864 • • •	
5	Square Adjustable Gin	nbal					
3	3012WHWB	3" TRIM LENSED SQUARE SHOWER LIGHT 15 DEGREE WHITE TRIM WITH WHITE BAFFLE	623961978388	0.588	36	864 • • • •	
3	8012WHBB	3" TRIM LENSED SQUARE SHOWER LIGHT 15 DEGREE WHITE TRIM WITH BLACK BAFFLE	623961978364	0.851	36	864 • •	
3	3012TBZBB	3" TRIM LENSED SQUARE SHOWER LIGHT 15 DEGREE TUSCAN BRONZE TRIM WITH BLACK BAFFLE	623961978425	0.8	36	864	
3	8012SNBB	3" TRIM LENSED SQUARE SHOWER LIGHT 15 DEGREE SATIN NICKEL TRIM WITH BLACK BAFFLE	623961978401	0.772	36	864	
3	8012BKBB	3" TRIM LENSED SQUARE SHOWER LIGHT 15 DEGREE BLACK TRIM WITH BLACK BAFFLE	623961978395	0.5	36	864	
5	Square Regressed Len	s Adjustable Shower Light					
3	3011WHWB	3" TRIM ADJUSTABLE 15 DEGREE SQUARE WHITE TRIM WITH WHITE BAFFLE	623961978203	0.666	36	864 • • • • •	
3	3011WHBB	3" TRIM ADJUSTABLE 15 DEGREE SQUARE WHITE TRIM WITH BLACK BAFFLE		0.719	36	432 • • •	
3	3011TBZBB	3" TRIM ADJUSTABLE 15 DEGREE SQUARE TUSCAN BRONZE TRIM WITH BLACK BAFFLE	623961978357	0.652	36	864 • • •	
3	3011SNBB	3" TRIM ADJUSTABLE 15 DEGREE SQUARE SATIN NICKEL TRIM WITH BLACK BAFFLE	623961978333	0.656	36	864 • •	
		3" TRIM ADJUSTABLE 15 DEGREE SQUARE BLACK TRIM WITH BLACK BAFFLE	020001070020	0.693	36	432 • • •	



	<i>IC Air-Tite - H99ICAT</i> H99ICAT	4" HOUSING IC AIR-TITE SHALLOW CEILING 120V LINE VOLTAGE	080083582259	2.4	6	144 • • • • • • *
1000	Non-IC Air-Tite Remod	el - H99RAT				
	H99RTAT	4" HOUSING NON-IC, AIR-TITE SHALLOW CEILING REMODEL 120V LINE VOLTAGE	080083584369	1.45	6	252 • • • • • • *
	Non-IC Air-Tite - H99TA	A <i>T</i>				
A	H99TAT	4" HOUSING NON-IC, AIR-TITE SHALLOW CEILING 120V INCANDESCENT	080083584260	2.1	6	168 • • • • • *

4" H99 Trim



	^		•				
	CATALOG NUMBER	DESCRIPTION	UPC CODE	WEIGHT	CASE QTY	PALLET QTY NJ IL TX CA GA	
	Adjustable Lensed Sho	wer Light - 15 Degree Tilt					
	1951PS	4" TRIM LENSED SHOWERLIGHT WHITE TRIM, CLEAR SPECULAR SPLAY REFLECTOR, MR16	622697464974	0.801	12	384 • • • •	¢
	1951TBZS	4" TRIM LENSED SHOWERLIGHT TUSCAN	623961311758	0.781	12	720	(
		BRONZE TRIM, CLEAR SPECULAR SPLAY REFLECTOR, MR16					
	Matranalitan las Lita						
	945	For H99T, H99RT & H99ICT 4" TRIM METROPOLITAN 120V FROSTED GLASS	662400188612	1.75	6	240	¢
6							•
	•	r H99T, H99RT & H99ICT		4.045		040 L L L L	\$
A STAN	946BC	4" TRIM METROPOLITAN 120V BLACK CHROME ACCENT WITH TRANSLUCENT RINGS	662400184430	1.645	1	216	-Olb-
	Shower Light						
	951PS	4" TRIM LENSED SHOWERLIGHT 120V WHITE TRIM WITH GLASS LENS	622697283117	0.45	6	480 • • • • •	¢
	951SNS	4" TRIM LENSED SHOWERLIGHT 120V SATIN	623960387556	0.626	6	432 • •	¢
	951TBZS	NICKEL TRIM WITH GLASS LENS 4" TRIM LENSED SHOWERLIGHT 120V TUSCAN	623961311574	0.538	6	432 • •	¢
		BRONZE TRIM WITH GLASS LENS					
	Dome Lens Showerligh	t 4" TRIM, LENSED SHOWERLIGHT, WHITE TRIM	080083515967	0.683	6	252 •	¢
	3021 0	WITH FROST DOME GLASS LENS	000000010907	0.000	0	202 •	¥
	Metal Baffle						
	953P	4" TRIM, METAL BAFFLE, WHITE TRIM WITH BLACK BAFFLE	080083516001	0.4	12	864	¢
	953SN	4" TRIM METAL BAFFLE SATIN NICKEL TRIM WITH SATIN NICKEL BAFFLE	623960387532	0.3	12	576 • •	¢
	953TBZ	4" TRIM METAL BAFFLE TUSCAN BRONZE TRIM	623961311499	0.379	12	576 • •	¢
	Pinhole Trim	WITH TUSCAN BRONZE BAFFLE					
	990P	4" TRIM PINHOLE TRIM WHITE	662400320647	0.453	6	720 • • • *	¢
			002100020011	0.100	Ū		•
	Wall Wash with Baffle		00040000504	0.400			\$
	992P	4" TRIM WALL WASH WHITE TRIM AND SCOOP, BLACK BAFFLE	662400320531	0.433	6	216	ų.
	992TBZ	4" TRIM WALL WASH TUSCAN BRONZE TRIM AND SCOOP, BLACK BAFFLE	623961311550	0.492	12	576	¢
	992W	4" TRIM WALL WASH WHITE TRIM AND SCOOP, WHITE BAFFLE	662400320654	0.568	6	1296 • • • • *	¢
	Coilex Baffle						
	993P	4" TRIM COILEX BAFFLE WHITE TRIM WITH BLACK	080083628223	0.4	6	672 • • • • •	¢
	993SN	BAFFLE 4" TRIM COILEX BAFFLE SATIN NICKEL TRIM WITH	623960250485	0.4	12	576	¢
	993TBZ	BLACK BAFFLE 4" TRIM COILEX BAFFLE TUSCAN BRONZE WITH	080083628520	0.38	6	840 • • • •	¢
		BLACK BAFFLE					-
	993W	4" TRIM COILEX BAFFLE WHITE TRIM WITH WHITE BAFFLE	080083628483	0.4	6	840 • • • • •	¢
	Adjustable Eyeball - 30	•					
	996P	4" TRIM EYEBALL PAR20 LAMP WHITE TRIM WITH WHITE EYEBALL	662400320630	0.94	12	648 • • • • •	¢
	996SN	4" TRIM EYEBALL PAR20 LAMP SATIN NICKEL TRIM WITH SATIN NICKEL EYEBALL	623960282769	0.893	12	384 • •	¢
	996TBZ	4" TRIM EYEBALL PAR20 LAMP TUSCAN BRONZE	623961311512	0.904	12	360 • •	¢
		TRIM WITH TUSCAN BRONZE EYEBALL					



CATALOG NUMBER	DESCRIPTION	UPC CODE	WEIGHT				IL 1	TX CA GA	
Adjustable Eyeball - 3	0 Degree Tilt - 998								
998P	4" TRIM EYEBALL R16, PAR16 LAMP WHITE TRIM WITH WHITE EYEBALL	080083628209	0.9	6	840	•	•	• • •	
998TBZ	4" TRIM EYEBALL R16, PAR16 LAMP TUSCAN BRONZE WITH TUSCAN BRONZE EYEBALL	623961311437	1.469	12	840			• •	
Reflector									
999H	4" TRIM REFLECTOR CONE WHITE TRIM WITH HAZE REFLECTOR	622696606221	0.339	12	672	•	•	• • • •	r
999P	4" TRIM REFLECTOR CONE WHITE TRIM WITH SPECULAR CLEAR REFLECTOR	662400320586	0.35	12	840	•	• •	• • •	r.
999RG	4" TRIM REFLECTOR CONE WHITE TRIM WITH RESIDENTIAL GOLD REFLECTOR	662400320548	0.367	12	768			• 1	ł
999SN	4" TRIM REFLECTOR CONE SATIN NICKEL TRIM WITH SATIN NICKEL REFLECTOR	080083628186	0.41	6	720			• •	
999TBZ	4" TRIM REFLECTOR CONE TUSCAN BRONZE WITH TUSCAN BRONZE REFLECTOR	623961311451	0.362	12	1200			• •	
999W	4" TRIM REFLECTOR CONE WHITE TRIM WITH WHITE REFLECTOR	623961394287	0.369	6	432			• • •	r
sing									
E4ICATSB New Const	ruction								
E4ICATSB	4" IC, AIR-TITE, NEW CONSTRUCTION HOUSING, 120V W/ SOCKET BRACKET	080083751525	1.1	6	144	•	• •	• • •	
E4RTATSB Remodel									
E4RTATSB	4" NON-IC AIR-TITE, REMODEL, 120V W/ SOCKET BRACKET	080083751501	0.72	6	168	•	• •	• • •	
	NUMBER Adjustable Eyeball - 30 998P 998TBZ Reflector 999H 999P 999RG 999RG 999TBZ 999W Sing E4ICATSB New Const. E4ICATSB	NUMBERDESCRIPTIONAdjustable Eyeball - 30 Degree Tilt - 998998P4" TRIM EYEBALL R16, PAR16 LAMP WHITE TRIM WITH WHITE EYEBALL998TBZ4" TRIM EYEBALL R16, PAR16 LAMP TUSCAN BRONZE WITH TUSCAN BRONZE EYEBALL998TBZ4" TRIM REFLECTOR CONE WHITE TRIM WITH HAZE REFLECTOR999H4" TRIM REFLECTOR CONE WHITE TRIM WITH HAZE REFLECTOR CONE WHITE TRIM WITH SPECULAR CLEAR REFLECTOR999P4" TRIM REFLECTOR CONE WHITE TRIM WITH RESIDENTIAL GOLD REFLECTOR999RG4" TRIM REFLECTOR CONE WHITE TRIM WITH RESIDENTIAL GOLD REFLECTOR999BN4" TRIM REFLECTOR CONE SATIN NICKEL TRIM WITH SATIN NICKEL REFLECTOR999TBZ4" TRIM REFLECTOR CONE SATIN NICKEL TRIM WITH SATIN NICKEL REFLECTOR999W4" TRIM REFLECTOR CONE WHITE TRIM WITH WHITE REFLECTORSingE4ICATSB New Construction E4ICATSB RemodelE4RTATSB RemodelE4RTATSB4" NON-IC AIR-TITE, REMODEL, 120V W/ SOCKET	NUMBERDESCRIPTIONUPC CODEAdjustable Eyeball - 30 Degree Tilt - 998998P4" TRIM EYEBALL R16, PAR16 LAMP WHITE TRIM WITH WHITE EYEBALL BRONZE WITH TUSCAN BRONZE EYEBALL080083628209998TBZ4" TRIM EYEBALL R16, PAR16 LAMP TUSCAN BRONZE WITH TUSCAN BRONZE EYEBALL623961311437999H4" TRIM REFLECTOR CONE WHITE TRIM WITH HAZE REFLECTOR622696606221999P4" TRIM REFLECTOR CONE WHITE TRIM WITH BPECULAR CLEAR REFLECTOR662400320586999RG4" TRIM REFLECTOR CONE WHITE TRIM WITH RESIDENTIAL GOLD REFLECTOR662400320548999SN4" TRIM REFLECTOR CONE SATIN NICKEL TRIM WITH SATIN NICKEL REFLECTOR080083628186999TBZ4" TRIM REFLECTOR CONE TUSCAN BRONZE WITH SATIN NICKEL REFLECTOR623961311451999W4" TRIM REFLECTOR CONE TUSCAN BRONZE WITH TUSCAN BRONZE REFLECTOR62396131451999W4" TRIM REFLECTOR CONE WHITE TRIM WITH BE4ICATSB New Construction E4ICATSB4" IC, AIR-TITE, NEW CONSTRUCTION HOUSING, 120V W/ SOCKET BRACKET080083751525E4ICATSB Remodel E4ITATSB4" NON-IC AIR-TITE, REMODEL, 120V W/ SOCKET 080083751525080083751525	NUMBER DESCRIPTION UPC CODE WEIGHT Adjustable Eyeball - 30 Degree Tilt - 998	NUMBER DESCRIPTION UPC CODE WEIGHT QTY Adjustable Eyeball - 30 Degree Tilt - 998 989 4" TRIM EYEBALL R16, PAR16 LAMP WHITE TRIM 080083628209 0.9 6 998P 4" TRIM EYEBALL R16, PAR16 LAMP WHITE TRIM 080083628209 0.9 6 998TBZ 4" TRIM EYEBALL R16, PAR16 LAMP TUSCAN BRONZE WITH TUSCAN BRONZE EYEBALL 623961311437 1.469 12 Reflector 999H 4" TRIM REFLECTOR CONE WHITE TRIM WITH SPECULAR CLEAR REFLECTOR 622696606221 0.339 12 999P 4" TRIM REFLECTOR CONE WHITE TRIM WITH SPECULAR CLEAR REFLECTOR 662400320548 0.367 12 999RG 4" TRIM REFLECTOR CONE WHITE TRIM WITH RESIDENTIAL GOLD REFLECTOR 662400320548 0.367 12 999SN 4" TRIM REFLECTOR CONE WHITE TRIM WITH RESIDENTIAL GOLD REFLECTOR 6020803628186 0.41 6 999TBZ 4" TRIM REFLECTOR CONE TUSCAN BRONZE 623961311451 0.362 12 999W 4" TRIM REFLECTOR CONE WHITE TRIM WITH NUTK ATIN NICKEL REFLECTOR 623961394287 0.369 6 999W 4" TRIM REFLECTOR CONE WHITE TRIM WITH WHITE REFLECTOR 62	NUMBER DESCRIPTION UPC CODE WEIGHT QTY QTY Adjustable Eyeball - 30 Degree Tilt - 998	NUMBER DESCRIPTION UPC CODE WEIGHT QTY QTY NJ Adjustable Eyeball - 30 Degree Tilt - 998 4" TRIM EYEBALL R16, PAR16 LAMP WHITE TRIM 080083628209 0.9 6 840 • 998P 4" TRIM EYEBALL R16, PAR16 LAMP WHITE TRIM 080083628209 0.9 6 840 • 998TBZ 4" TRIM EYEBALL R16, PAR16 LAMP TUSCAN BRONZE WITH TUSCAN BRONZE EYEBALL 623961311437 1.469 12 840 • 999H 4" TRIM REFLECTOR CONE WHITE TRIM WITH HAZE REFLECTOR 622696606221 0.339 12 672 • 999P 4" TRIM REFLECTOR CONE WHITE TRIM WITH SPECULAR CLEAR REFLECTOR 662400320548 0.35 12 840 • 999RG 4" TRIM REFLECTOR CONE WHITE TRIM WITH SPECULAR CLEAR REFLECTOR 662400320548 0.367 12 768 • 999RG 4" TRIM REFLECTOR CONE SATIN NICKEL TRIM WITH SATIN NICKEL REFLECTOR 080083628186 0.41 6 720 • 999TBZ 4" TRIM REFLECTOR CONE SATIN NICKEL TRIM WITH SATIN NICKEL REFLECTOR 6239613914287 0.369 6 432	NUMBER DESCRIPTION UPC CODE WEIGHT QTY QTY	NUMBERDESCRIPTIONUPC CODEWEIGHTQTYNJILTXCAGAAdjustable Eyeball - 30Degree Tilt - 998998P4* TRIM EYEBALL R16, PAR16 LAMP WHITE TRIM WITH WHITE EYEBALL0800836282090.96840•• <t< td=""></t<>



E4TATSB	4" NON-IC, AIR-TITE, NEW CONSTRUCTION HOUSING, 120V W/ SOCKET BRACKET	080083751488	1.588	6	168 • • • • •



				, onen		
	CATALOG NUMBER	DESCRIPTION	UPC CODE	WEIGHT	CASE QTY	PALLET QTY NJ IL TX CA GA
4" 4000 Tr	'n					
	4001BB Baffle 4001BB	4" BLACK PLASTIC STEP BAFFLE, WHITE RING	080083751440	0.2	6	576 • • • • • * 🕸
	4001WB Baffle 4001WB	4" WHITE PLASTIC STEP BAFFLE - WHITE RING	080083745869	0.184	12	576 • • • • • •
(D)	4002WH Eyeball 4002WH	4" WHITE ADJUSTABLE EYEBALL, 30-DEGREE TILT	080083751464	0.2	12	672 • • • • • * •
	4003SC Reflector 4003SC	4" SPECULAR REFLECTOR - WHITE RING	080083745883	0.293	12	480 • • • • • •
	4010WB Baffle 4010WB	4" WHITE METAL BAFFLE, WHITE RING	080083745906	0.306	12	576 • • • • •
0	4013BB Baffle 4013BB	4" BLACK FULL BAFFLE, WHITE SELF-FLANGE RING (H99 HOUSINGS ONLY)	080083745968	0.185	48	1728
	4013WB Baffle 4013WB	4" WHITE FULL BAFFLE, SELF-FLANGE RING (H9 HOUSINGS ONLY)	9 080083745944	0.233	12	1344 • • • 🕸
\bigcirc	4055WH Showerlight 4055WH	4" FLAT PRISMATIC LENS, WHITE PLASTIC RING SHOWERLIGHT	, 080083745982	0.55	12	576 • • • • •



	CATALOG	DESCRIPTION	UPC CODE	WEIGHT		PALLET QTY NJ IL TX CA GA
4" H1499	Low Voltage Hous				<u></u>	
	IC Air-Tite - H1499ICA	•				
	H1499ICAT	4" HOUSING IC AIR-TITE 12V LOW VOLTAGE, MR16	080083584079	5.955	4	80 • • • • • *
	Non-IC Air-Tite Remo	el - H1499RTAT				
5	H1499RTAT	4" HOUSING NON-IC, AIR-TITE SHALLOW CEILING REMODEL 12V LOW VOLTAGE MR16	080083584406	3.769	6	144 • • • • • *
	Non-IC Air-Tite - H149	9TAT				
	H1499TAT	4" HOUSING NON-IC, AIR-TITE SHALLOW CEILING 12V LOW VOLTAGE, MR16	080083584383	3.108	6	144 • • • • • • *
	Non-IC Dual Tap Trans					
	H1499T75	4" HOUSING NON-IC SHALLOW CEILING 120/277V DUAL TAP TRANSFORMER LOW VOLTAGE 75W MR16 MAX.	662400611660	4.972	6	84 • • • *
4" H1499	Low Voltage Trim					
	1 - 7 / 8" Pinhole Baffle	9				
	1419P	4" TRIM PINHOLE BAFFLE WHITE TRIM WITH BLACK BAFFLE, MR16	662400320494	0.689	6	1296
	1419SN	4" TRIM PINHOLE BAFFLE SATIN NICKEL TRIM WITH BLACK BAFFLE, MR16	623960295226	0.73	6	768 • 🐠
	1419TBZ	4" TRIM PINHOLE BAFFLE TUSCAN BRONZE TRIM WITH BLACK BAFFLE, MR16	623961311611	0.6	6	1200
	1419W	4" TRIM PINHOLE BAFFLE WHITE TRIM WITH WHITE BAFFLE, MR16	662400320760	0.6	6	1248 • • • • * 🕸
	Adjustable Slot Apertu	ıre - 35 Degree Tilt				
	1420P	4" TRIM SLOT APERTURE WHITE, MR16	662400132264	0.69	12	864 • • • • 🐠
lacksquare	1420TBZ	4" TRIM SLOT APERTURE TUSCAN BRONZE, MR16	623961311673	0.863	6	1200
	Reflector Trim					
	1421C	4" TRIM REFLECTOR WHITE TRIM, CLEAR SPECULAR REFLECTOR, MR16	662400320524	0.474	12	1008 • • • • • * 🕸
	1421CG	4" TRIM REFLECTOR WHITE TRIM, CHAMPAGNE GOLD REFLECTOR, MR16	662400603054	0.4	6	960 🛛 🔸 🕸

1421MB1	4" TRIM REFLECTOR WHITE TRIM, SPECULAR BLACK REFLECTOR, MR16	662400102045	0.4	6	720 • * 🕸
1421SN	4" TRIM REFLECTOR SATIN NICKEL TRIM, SATIN NICKEL REFLECTOR, MR16	623960295257	0.475	6	1200
1421TBZ	4" TRIM REFLECTOR TUSCAN BRONZE TRIM, TUSCAN BRONZE REFLECTOR, MR16	623961311598	0.513	6	672
1421W	4" TRIM REFLECTOR WHITE TRIM, WHITE REFLECTOR, MR16	623961394270	0.538	6	1248 • • • ★ 🕸
Metal Baffle - 35 Degre	e Tilt				
1453SN	4" TRIM METAL BAFFLE SATIN NICKEL TRIM WITH SATIN NICKEL BAFFLE, MR16	623960387570	1	6	1200
1453TBZ	4" TRIM METAL BAFFLE TUSCAN BRONZE TRIM WITH TUSCAN BRONZE BAFFLE, MR16	623961311659	0.488	6	1200
1493P	4" TRIM COILEX BAFFLE WHITE TRIM WITH BLACK BAFFLE, MR16	662400320555	0.533	6	1200 • • • • * •
1493TBZ	4" TRIM COILEX BAFFLE TUSCAN BRONZE TRIM WITH BLACK BAFFLE, MR16	623961311635	0.555	6	1200
1493W	4" TRIM COILEX BAFFLE WHITE TRIM WITH WHITE BAFFLE, MR16	662400320623	0.563	6	972 • • • • • * •

662400621508 0.476

★ Indicates ARRA Eligible Product 🛛 💽 Indicates EISA Compliant Pulse Start Products 🛛 🐠 Indicates Off the Shelf Product



• * 🕸

•

960

6

1421H

REFLECTOR, MR16

4" TRIM REFLECTOR WHITE TRIM, HAZE

	CATALOG NUMBER	DESCRIPTION	UPC CODE	WEIGHT	CASE QTY			∟тхс	A GA	
100	Adjustable Gimbal - 30	Degree Tilt								
	1495P	4" TRIM ADJUSTABLE GIMBAL WHITE, MR16	662400659679	0.448	6	1056	• •	• •	•	¢
	1495SN	4" TRIM ADJUSTABLE GIMBAL SATIN NICKEL, MR16	623960295271	0.473	6	720		•	•	¢
	1495TBZ	4" TRIM ADJUSTABLE GIMBAL TUSCAN BRONZE, MR16	623961311697	0.478	6	1200		•	•	¢
	Retractable Elbow - 60	Degree Tilt								
	1496P	4" TRIM RETRACTABLE ELBOW WHITE , MR16	662400659686	0.506	6	960	• •	• • •	•	¢¢>
	1496SN	4" TRIM RETRACTABLE ELBOW SATIN NICKEL, MR16	623960295172	0.528	6	720			•	¢
	1496TBZ	4" TRIM RETRACTABLE ELBOW TUSCAN BRONZE, MR16	623961311710	0.604	6	1200		•	•	¢
	Adjustable Mirror Trim	- 90 Degree Tilt								
	1497P	4" TRIM ADJUSTABLE MIRROR WHITE TRIM WITH WHITE SCOOP, MR16	662400671879	0.55	6	432		•	•	\$
	Adjustable Eyeball wit	h Baffle - 30 Degree Tilt								
	1498P	4" TRIM EYEBALL WHITE TRIM WITH WHITE EYEBALL, BLACK BAFFLE, MR16	662400320517	0.8	6	600		•	*	¢
	1498W	4" TRIM EYEBALL WHITE TRIM WITH WHITE EYEBALL, WHITE BAFFLE, MR16	662400302858	0.717	6	216	•	•	• *	4
	Metropolitan Ice Lite -	For H1499T, 1499RT & H1499IC								
6	1945	4" TRIM METROPOLITAN FROSTED GLASS, MR16	662400194989	2.19	6	300	•		• *	()

4" H4 LED Housing

野

	H457 LED Housing					
-	H457ICAT1E	4" LED HOUSING IC AIR-TITE, DIMMABLE, 120V, FOR HALO EL406, ELG406, ELSG406 LED LIGHT ENGINES	080083692484	1.717	6	144 • • • • • *
	H457RICAT1E	4" LED REMODEL HOUSING IC AIR-TITE, DIMMABLE, 120V, FOR HALO EL406, ELG406, ELSG406 LED LIGHT ENGINES	080083692507	1.909	6	108 • • • • *
	H457TATE010	4" LED HOUSING NON-IC, AIR-TITE, 120V-277V, FOR HALO EL406, ELG406, ELSG406 LED LIGHT ENGINES, 120V & 0-10VDC DIMMABLE	080083692521	1.224	6	120 • • • • • *
	H457RTATE010	4" LED REMODEL HOUSING NON-IC, AIR-TITE, 120V-277V, FOR HALO EL406, ELG406, ELSG406 LED LIGHT ENGINES	080083694464	2.25	6	180 • • • *

4" 995 LED Housing

	-							
	4" LED Housing I	C Air-Tite, 120V Line Voltage						
	H995ICAT	4" LED HOUSING IC AIR-TITE SHALLOW CEILING 080083616930 0.96 6 144 • 120V LINE VOLTAGE	• • • • • *					
4" LED Remodel Housing IC Air-Tite, 120V Line Voltage								
	H995RICAT	4" LED REMODEL HOUSING IC AIR-TITE SHALLOW 080083616947 1.5 6 162 • CEILING 120V LINE VOLTAGE	• • • • *					
	4" LED Ultra Shal	llow Housing						
	H245RICAT	4" HOUSING ULTRA-SHALLOW FOR USE WITH 080083756520 0.82 6 540 LED INTEGRATED TRIMS	•••					

4" H4 LED Downlight Engine and Trim



	CATALOG NUMBER	DESCRIPTION	UPC CODE	WEIGHT	CASE F QTY	ALLET QTY NJ IL TX CA GA
N	4" LED Light Engine, 2 EL406927	2700K, for Halo H457 Gen2 LED Housing 4" LED LIGHT ENGINE, 2700K, FOR HALO H457 LED HOUSINGS - GEN2	I S 080083693559	1.206	6	310 • • • • • • *
	4" LED Light Engine, 3 EL406930	3000K, for Halo H457 Gen2 LED Housing 4" LED LIGHT ENGINE, 3000K, FOR HALO H457 LED HOUSINGS - GEN2	IS 080083693573	1.4	6	360 • • • • • *
	4" LED Light Engine, 3 EL406935	3500K, for Halo H457 Gen2 LED Housing 4" LED LIGHT ENGINE, 3500K, FOR HALO H457 LED HOUSINGS - GEN2	IS 080083693597	1.52	6	310 • • • • *
	4" LED Light Engine, 4 EL406940	4000K, for Halo H457 Gen2 LED Housing 4" LED LIGHT ENGINE, 4000K, FOR HALO H457 LED HOUSINGS - GEN2	IS 080083693610	1.71	6	310
0	4" LED Reflector - Haz TL410H	e , Matte White Ring 4" LED TRIM, FROST DOME POLYMER LENS, HAZE REFLECTOR, MATTE WHITE RING, SHOWER RATED	080083694501	0.388	18	720 • • • • •
0	4" LED Reflector - Spe TL410SBK	Cular Black, Matte White Ring 4" LED TRIM, FROST DOME POLYMER LENS, SPECULAR BLACK REFLECTOR, MATTE WHITE RING, SHOWER RATED	080083694549	0.4	18	720
•	4" LED Reflector - Spe TL410SC	ecular Clear, Matte White Ring 4" LED TRIM, FROST DOME POLYMER LENS, SPECULAR CLEAR REFLECTOR, MATTE WHITE RING, SHOWER RATED	080083694488	0.3	18	720 • • • • • •
	4" LED Reflector - Tus TL410TBZ	4" LED TRIM, FROST DOME POLYMER LENS, TUSCAN BRONZE REFLECTOR AND RING, SHOWER RATED	080083694587	0.4	18	720
0	4" LED Reflector - Mat TL410WH	te White, Matte White Ring 4" LED TRIM, FROST DOME POLYMER LENS, WHITE REFLECTOR, MATTE WHITE RING, SHOWER RATED	080083694525	0.4	18	720 • • • •
0	4" LED Reflector - Bla TL411BB	ck Baffle, Matte White Ring 4" LED TRIM, FROST DOME POLYMER LENS, BLACK BAFFLE, MATTE WHITE RING, SHOWER RATED	080083694624	0.4	18	720
0	4" LED Reflector - Wh TL411WB	ite Baffle, Matte White Ring 4" LED TRIM, FROST DOME POLYMER LENS, WHITE BAFFLE, MATTE WHITE RING, SHOWER RATED	080083694600	0.35	18	720 • • • •
10		Eligible Product (C Indicates EISA Compliant Pulse Start Products e the Cooper Lighting Stock Guide Terms and Conditions page. Pictures are				FAT•N

Powering Business Worldwide

	CATALOG NUMBER	DESCRIPTION	UPC CODE		CASE F QTY	PALLET QTY NJ IL TX CA GA
•	4" LED Regressed Ler TL402HS	is - Haze Reflector, Matte White Ring 4" LED TRIM, SOLITE(R) GLASS LENS, HAZE REFLECTOR, MATTE WHITE RING, SHOWER RATED	080083527892	0.549	18	720 • • •
	4" LED Regressed Ler TL402SBKS	AS - Specular Black Reflector, Matte Wh 4" LED TRIM, SOLITE(R) GLASS LENS, SPECULAR BLACK REFLECTOR, MATTE WHITE RING, SHOWER RATED	•	0.4	18	432
0	4" LED Regressed Ler TL402SCS	AS - Specular Clear Reflector, Matte Whi 4" LED TRIM, SOLITE(R) GLASS LENS, SPECULAR CLEAR REFLECTOR, MATTE WHITE RING, SHOWER RATED	-	0.43	18	540 • • •
	4" LED Regressed Ler TL402SNS	As - Satin Nickel Reflector, Satin Nickel 4" LED TRIM, SOLITE(R) GLASS LENS, SATIN NICKEL REFLECTOR, SATIN NICKEL RING,	Ring 080083544240	0.452	18	648
	TL410SN	SHOWER RATED 4" LED TRIM, FROST DOME POLYMER LENS, SATIN NICKEL REFLECTOR AND RING, SHOWER	080083694563	0.368	18	720 • •
	4" LED Regressed Ler TL402TBZS	RATED IS - TUSCAN Bronze Reflector, Matte Wh 4" LED TRIM, SOLITE(R) GLASS LENS, TUSCAN BRONZE REFLECTOR, MATTE WHITE RING, SHOWER RATED	<i>ite Ring</i> 080083544257	0.471	18	540
•	4" LED Regressed Ler TL402WHS	As - Matte White Reflector, Matte White 4" LED TRIM, SOLITE(R) GLASS LENS, MATTE WHITE REFLECTOR, MATTE WHITE RING, SHOWER RATED	Ring 080083527908	0.441	18	630 • • • • •
0	4" LED Regressed Ler TL403BBS	As - Black Baffle Reflector, Matte White 4" LED TRIM, SOLITE(R) GLASS LENS, BLACK BAFFLE REFLECTOR, MATTE WHITE RING, SHOWER RATED	Ring 080083544271	0.4	18	720
0	4" LED Regressed Ler TL403WBS	PS - White Baffle, Matte White Ring 4" LED TRIM, SOLITE(R) GLASS LENS, WHITE BAFFLE, MATTE WHITE RING, SHOWER RATED	080083527915	0.4	18	576 • • • •
	4" LED Wall Wash Trin TL409WHWW	n, White Reflector, Specular Wall Wash 4" LED TRIM, WALL WASH, WHITE REFLECTOR WITH SPECULAR WALL WASH OPTIC, MATTE WHITE RING	Optic, Matte 080083575800		8 Ring 18	576 • • • •
	4" LED Wall Wash Trin White Ring TL409WW	n, Semi-Specular Clear Reflector, Specular 4" LED TRIM, WALL WASH, SEMI-SPECULAR CLEAR REFLECTOR WITH SPECULAR WALL WASH OPTIC, MATTE WHITE RING	ular Wall Wa	-	t ic, Ma 18	720 • •
	4" LED Optional Reflec Engines	ctor Kit 25, 35, 50 degree, for ELG4 and	ELSG4 Gim	bal Trii	m / Lig	ght
	TL412RK	4" LED OPTIONAL REFLECTOR KIT 25, 35, 50 DEGREE, FOR ELG4 AND ELSG4 GIMBAL TRIM / LIGHT ENGINES	080083575817	0.288	18	540 • • • • •
11	★ Indicates ARRA E	iligible Product (C) Indicates EISA Compliant Pulse Start Products	Indicates Off the S	helf Product		EATON

Please reference the Cooper Lighting Stock Guide Terms and Conditions page. Pictures are a representation of product categories and may not illustrate the exact skus listed. Product information is subject to change without notice. Consult factory representative for additional information and inventory details. Visit www.cooperlighting.com for more product information.

Powering Business Worldwide

			•
	CATALOG NUMBER	DESCRIPTION	CASE PALLET UPC CODE WEIGHT QTY QTY NJ IL TX CA GA
	4" LED Trim, Rated	"Dead Front" Polymer Trim Ring and Lens Le	ens, Matte White Ring, Shower
9	TL422PS	4" LED TRIM, "DEAD FRONT" POLYMER TRIM I AND LENS LENS, MATTE WHITE RING, SHOWI RATED	
	4" LED Trim, Ring	Square Baffle Trim with Solite(R) Regressed	Lens, Black Baffle, Satin Nickel
	TLS408SNBB	4" LED TRIM, SQUARE BAFFLE TRIM WITH SOLITE(R) REGRESSED LENS, BLACK BAFFLE SATIN NICKEL RING, SHOWER RATED	080083575787 0.4 18 576 • • •
~	4" LED Trim, Bronze Ring	Square Baffle Trim with Solite(R) Regressed	Lens, Black Baffle, Tuscan
	TLS408TBZBB	4" LED TRIM, SQUARE BAFFLE TRIM WITH SOLITE(R) REGRESSED LENS, BLACK BAFFLE TUSCAN BRONZE RING, SHOWER RATED	080083575794 0.46 18 576 • • •
	4" LED Trim,	Square Baffle Trim with Solite(R) Regressed	Lens, Black Baffle, White Ring
	TLS408WHBB	4" LED TRIM, SQUARE BAFFLE TRIM WITH SOLITE(R) REGRESSED LENS, BLACK BAFFLE WHITE RING, SHOWER RATED	080083575770 0.457 18 576 • • •
	4" LED Squa	re Baffle Trim with Solite(R) Regressed Lens,	White Baffle, White Ring
	TLS408WHWB	4" LED TRIM, SQUARE BAFFLE TRIM WITH SOLITE(R) REGRESSED LENS, WHITE BAFFLE WHITE RING, SHOWER RATED	080083575763 0.5 18 576 • • • • • •
	4" LED Acces	ssory	
	TRM400BK	4" LED ACCESSORY - SLIM RING, BLACK	080083544585 0.178 24 4032 •
\bigcirc	TRM400PC	4" LED ACCESSORY - SLIM RING, POLISHED CHROME	080083544646 0.2 24 3600
	TRM400SN	4" LED ACCESSORY - SLIM RING, SATIN NICK	EL 080083544608 0.2 24 3840 •
	TRM400TBZ	4" LED ACCESSORY - SLIM RING, TUSCAN BRONZE	080083544622 0.2 24 3840
	TRM400WH	4" LED ACCESSORY - SLIM RING, MATTE WHI	TE 080083544561 0.162 24 3840

			UPC CODE	WEIGHT	CASE I	PALLET QTY NJ IL TX CA GA
4" H4 LED	Gimbal Trim / Lig		ULC CODE	WEIGHT	QII	
		Trim / Light Engine, 2700K 4" LED WHITE GIMBAL TRIM / LIGHT ENGINE, 2700K, FOR HALO H457 LED HOUSINGS - GEN2	080083693634	2.815	6	240 • • • • *
	4" LED Satin Nickel Gi ELG406930SN	mbal Trim / Light Engine, 3000K 4" LED SATIN NICKEL GIMBAL TRIM / LIGHT ENGINE, 3000K, FOR HALO H457 LED HOUSINGS - GEN2	080083693733	2.815	6	240
	4" LED Tuscan Bronze ELG406930TBZ	Gimbal Trim / Light Engine, 3000K 4" LED TUSCAN BRONZE GIMBAL TRIM / LIGHT ENGINE, 3000K, FOR HALO H457 LED HOUSINGS - GEN2	080083693818	2.815	6	240
	4" LED White Gimbal 1 ELG406930WH	Trim / Light Engine, 3000K 4" LED WHITE GIMBAL TRIM / LIGHT ENGINE, 3000K, FOR HALO H457 LED HOUSINGS - GEN2	080083693658	2.815	6	240 • • • • • *
	4" LED White Gimbal 1 ELG406935WH	Trim / Light Engine, 3500K 4" LED WHITE GIMBAL TRIM / LIGHT ENGINE, 3500K, FOR HALO H457 LED HOUSINGS - GEN2	080083693672	2.815	6	240 • • • • *
	4" LED White Gimbal 1 ELG406940WH	Trim / Light Engine, 4000K 4" LED WHITE GIMBAL TRIM / LIGHT ENGINE, 4000K, FOR HALO H457 LED HOUSINGS - GEN2	080083693696	2.815	6	240
	4" LED White Square C ELSG406927WH	Gimbal Trim / Light Engine, 2700K 4" LED WHITE SQUARE GIMBAL TRIM / LIGHT ENGINE, 2700K, FOR HALO H457 LED HOUSINGS - GEN2	080083693870	2.815	6	240
	4" LED White Square (ELSG406930WH	Gimbal Trim / Light Engine, 3000K 4" LED WHITE SQUARE GIMBAL TRIM / LIGHT ENGINE, 3000K, FOR HALO H457 LED HOUSINGS - GEN2	080083693894	2.815	6	240
4" LT4 LE0	D Retrofit Trim Kit	t				
	Baffle-Trim					
	LT460WH6930	4" RETROFIT BAFFLE-TRIM LED MODULE, 120V, 90CRI, 3000 K, WHITE	080083742394	0.39	6	420 • • • •
	LT460WH6927	4" RETROFIT BAFFLE-TRIM LED MODULE, 120V, 90CRI, 2700 K, WHITE	080083762033	1	6	240 • 🐠

	90CRI, 2700 K, WHITE	000000.02000		Ũ	210
LT460WH6935	4" RETROFIT BAFFLE-TRIM LED MODULE, 120V, 90CRI, 3500 K, WHITE	080083762057	1	6	240
LT460WH6940	4" RETROFIT BAFFLE-TRIM LED MODULE, 120V, 90CRI, 4000 K, WHITE	080083762873	1	6	240 •
LT460WH6950	4" RETROFIT BAFFLE-TRIM LED MODULE, 120V, 90CRI, 5000 K, WHITE	080083762590	1	6	240 •

¢

Þ

Þ

	CATALOG NUMBER	DESCRIPTION	UPC CODE	WEIGHT	CASE P QTY	ALLET QTY	LΤ	х са	GA
ML4 LED	Surface Housing	6							
	HS4R LED Housing								
	HS4RMB	ML4 SURFACE MOUNT HOUSING, ROUND, MATTE BLACK	080083756469	1.25	6	384		•	•
\bigcirc	HS4RMW	ML4 SURFACE HOUSING, ROUND, MATTE WHITE	080083756445	1.25	6	384		•	•
	HS4S LED Housing								
	HS4SMB	ML4 SURFACE HOUSING, SQUARE, MATTE BLACK	080083756506	1.5	6	384		•	•
	HS4SMW	ML4 SURFACE HOUSING, SQUARE, MATTE WHITE	080083756483	1.5	6	384		•	•

	CATALOG NUMBER	DESCRIPTION	UPC CODE	WEIGHT	CASE QTY	PALLET QTY	NJ IL	TX CA GA
L4 LED	Trims							
	TL41R 2" Open	Pinholo Pound						
	TL41RBCU	2" ROUND OPEN PINHOLE ML4 TRIM, BRUSHED	080083755905	0.18	6	1260		• •
		COPPER FLANGE				- 2		
	TL41RBN	2" ROUND OPEN PINHOLE ML4 TRIM, BRUSHED NICKEL FLANGE	080083755868	0.18	6	1260		• •
	TL41RGB	2" ROUND OPEN PINHOLE ML4 TRIM, GERMAN BRONZE FLANGE	080083755929	0.18	6	1260		• •
	TL41RMB	2" ROUND OPEN PINHOLE ML4 TRIM, MATTE	080083755844	0.18	6	1260		• •
	TL41RMW	BLACK FLANGE 2" ROUND OPEN PINHOLE ML4 TRIM, MATTE WHITE FLANGE	080083755820	0.18	6	1260		• •
	TL41RORB	2" ROUND OPEN PINHOLE ML4 TRIM, OIL RUBBED BRONZE FLANGE	080083755882	0.18	6	1260		• •
100	TL42S 2" Open	Pinhole Square						
	TL42SBCU	2" SQUARE OPEN PINHOLE ML4 TRIM, BRUSHED	080083756025	0.21	6	1260		• •
	TL42SBN	COPPER FLANGE 2" SQUARE OPEN PINHOLE ML4 TRIM, BRUSHED NICKEL FLANGE	080083755981	0.21	6	1260		• •
	TL42SGB	2" SQUARE OPEN PINHOLE ML4 TRIM, GERMAN	080083756049	0.21	6	1260		• •
	TL42SMB	BRONZE FLANGE 2" SQUARE OPEN PINHOLE ML4 TRIM, MATTE BLACK FLANGE	080083755967	0.21	6	1260		• •
	TL42SMW	2" SQUARE OPEN PINHOLE ML4 TRIM, MATTE WHITE FLANGE	080083755943	0.21	6	1260		• •
	TL42SORB	2" SQUARE OPEN PINHOLE ML4 TRIM, OIL RUBBED BRONZE FLANGE	080083756001	0.21	6	1260		• •
	TL43R 2" Lens	Pinhole Round						
	TL43R2GBCUBB	2" ROUND LENS PINHOLE ML4 TRIM, BRUSHED COPPER FLANGE, BLACK LENS FRAME	080083756223	0.24	6	1260		• •
	TL43R2GBNBB	2" ROUND LENS PINHOLE ML4 TRIM, BRUSHED NICKEL FLANGE, BLACK LENS FRAME	080083756186	0.24	6	1260		• •
	TL43R2GGBBB	2" ROUND LENS PINHOLE ML4 TRIM, GERMAN BRONZE FLANGE, BLACK LENS FRAME	080083756247	0.24	6	1260		• •
	TL43R2GMBBB	2" ROUND LENS PINHOLE ML4 TRIM, MATTE BLACK FLANGE, BLACK LENS FRAME	080083756162	0.24	6	1260		• •
	TL43R2GMWBB	2" ROUND LENS PINHOLE ML4 TRIM, MATTE WHITE FLANGE, BLACK LENS FRAME	080083756148	0.24	6	1260		• •
	TL43R2GMWWB	2" ROUND LENS PINHOLE ML4 TRIM, MATTE WHITE FLANGE, WHITE LENS FRAME	080083756124	0.24	6	1260		• •
	TL43R2GORBBB	2" ROUND LENS PINHOLE ML4 TRIM, OIL RUBBED BRONZE FLANGE, BLACK LENS FRAME	080083756209	0.24	6	1260		• •
	TL44S 2" Lens	Pinhole Square						
	TL44S2GBCUBB	2" SQUARE LENS PINHOLE ML4 TRIM, BRUSHED COPPER FLANGE, BLACK LENS FRAME	080083756360	0.28	6	1260		• •
	TL44S2GBNBB	2" SQUARE LENS PINHOLE ML4 TRIM, BRUSHED NICKEL FLANGE, BLACK LENS FRAME	080083756322	0.28	6	1260		• •
	TL44S2GGBBB	2" SQUARE LENS PINHOLE ML4 TRIM, GERMAN BRONZE FLANGE, BLACK LENS FRAME	080083756384	0.28	6	1260		• •
	TL44S2GMBBB	2" SQUARE LENS PINHOLE ML4 TRIM, MATTE BLACK FLANGE, BLACK LENS FRAME	080083756308	0.28	6	1260		• •
	TL44S2GMWBB	2" SQUARE LENS PINHOLE ML4 TRIM, MATTE WHITE FLANGE, BLACK LENS FRAME	080083756285	0.28	6	1260		• •
	TL44S2GMWWB	2" SQUARE LENS PINHOLE ML4 TRIM, MATTE WHITE FLANGE, WHITE LENS FRAME	080083756261	0.28	6	1260		• •
	TL44S2GORBBB	2" SQUARE LENS PINHOLE ML4 TRIM, OIL RUBBED BRONZE FLANGE, BLACK LENS FRAME	080083756346	0.28	6	1260		• •
	TL45R 2" Lens	Wall Wash Pinhole Round						
	TL45R6GMWWB	2" ROUND LENS WALL WASH PINHOLE, MATTE WHITE FLANGE, WHITE LENS FRAME	080083756407	0.41	6	1260		• •
	TL45R6GMWBB	2" SQUARE LENS PINHOLE, ML4 TRIM, MATTE WHITE FLANGE, BLACK LENS FRAME	080083758470	0.41	6	1260		• •
	TL46S 2" Lens	Wall Wash Pinhole Square						
	TL46S6GMWWB	2" SQUARE LENS WALL WASH PINHOLE, MATTE WHITE FLANGE, WHITE LENS FRAME	080083756421	0.45	6	1260		• •
	TL46S6GMWBB	2" SQUARE LENS WALL WASH PINHOLE, MATTE WHITE FLANGE, BLACK LENS FRAME	080083758494	0.45	6	1260		• •



🖈 Indicates ARRA Eligible Product 🛛 🗊 Indicates EISA Compliant Pulse Start Products 🔹 🐠 Indicates Off the Shelf Product

Please reference the Cooper Lighting Stock Guide Terms and Conditions page. Pictures are a representation of product categories and may not illustrate the exact skus listed. Product information is subject to change without notice. Consult factory representative for additional information and inventory details. Visit www.cooperlighting.com for more product information.

CATALOG NUMBER

ML4 LE



ED N	lodule						
26	4" LED Module						
	ML4D09NFL927E	4" LED DOWNLIGHT MODULE, 900 LM, NARROW FLOOD, 90 CRI, 2700 K, 120 - 277V, LE/TE 5% DIMMING	080083756629	1.541	6	384	•••
3	ML4D09NFL930E	4" LED DOWNLIGHT MODULE, 900 LM, NARROW FLOOD, 90 CRI, 3000 K, 120 - 277V, LE/TE 5% DIMMING	080083756643	1.4	6	384	•••
	ML4D09NFL935E	4" LED DOWNLIGHT MODULE, 900 LM, NARROW FLOOD, 90 CRI, 3500 K, 120 - 277V, LE/TE 5% DIMMING	080083756667	1.4	6	384	•••
	ML4D09NFL940E	4" LED DOWNLIGHT MODULE, 900 LM, NARROW FLOOD, 90 CRI, 4000 K, 120 - 277V, LE/TE 5% DIMMING	080083756681	1.4	6	384	•••
	TIR50AWW25	ML4 ASYMETRIC WALL WASH TIR OPTIC	080083755783	0.11	12	4536	• •
	TIR50FL40	ML4 40 DEGREE, FLOOD, TIR OPTIC	080083755646	0.11	12	4536	• •
	TIR50NFL25	ML4 25 DEGREE, NARROW FLOOD, TIR OPTIC	080083755622	0.11	12	4536	• •
	TIR50WFL55	ML4 55 DEGREE, WIDE FLOOD, TIR OPTIC	080083755769	0.11	12	4536	• •
	T24HWKIT	ML4 TITLE 24 LED HARDWARE KIT	080083754670	0.25	1	432	•
	Media Holder						
3	LH501MB12PK	MEDIA HOLDER FOR 50MM LENS, MATTE BLACK, 12 PACK	080083755806	0.4	1	540	••

CASE PALLET UPC CODE WEIGHT QTY QTY NJ IL TX CA GA

4" Mounting Frame (Used with H245RICAT, HS4R and HS4S Housings)

DESCRIPTION

2	Mounting Frame H4NCMF	4" MOUNTING FRAME FOR NEW CONSTRUCTION	080083758265	0.5	6	84

5" E5 Housing

	IC Air-Tite					
	E5ICATNB	5" IC, AIR-TITE, NEW CONSTRUCTION, NO SOCKET BRACKET HOUSING, 120V	080083737390	1.87	6	144 🛛 🔹 🕨 🕈
Ó.	E5ICAT	5" IC, AIR-TITE, NEW CONSTRUCTION HOUSING, 120V	080083737420	0.96	6	144 • • • • • ★
	IC Air-Tite Remodel					
	E5RICAT	5" IC, AIR-TITE, REMODEL HOUSING, 120V	080083737307	0.68	6	180 • • • • *
	Non-IC Air-Tite Remo	del				
	E5RTAT	5" NON-IC, AIR-TITE, REMODEL HOUSING, 120V	080083737277	1.8	6	180 🛛 🔹 🛑 🔹 ★
	Non-IC Air-Tite					
RE	E5TAT	5" NON-IC, AIR-TITE, NEW CONSTRUCTION HOUSING, 120V	080083737369	1.87	6	144 • • • *
	E5TATNB	5" NON-IC, AIR-TITE, NEW CONSTRUCTION, NO SOCKET BRACKET HOUSING, 120V	080083737338	1.85	6	144 • • • *
5" 5100 ai	nd 5200 Trim					
	5102BB Baffle					
0	5102BB	5" BLACK TAPERED METAL BAFFLE, WHITE SELF- FLANGE RING	080083743834	0.33	6	1512 • • •





	CATALOG NUMBER	DESCRIPTION	UPC CODE	WEIGHT	CASE	PALLET QTY NJ IL TX CA GA	
0	5102WB Baffle	5" WHITE TAPERED METAL BAFFLE, WHITE SELF- FLANGE RING					\$
	5107SC Reflector 5107SC	5" SPECULAR CLEAR TAPERED REFLECTOR, WHITE SELF-FLANGE RING	080083743858	8 0.17	6	1512 • • •	¢
0	5109BB Baffle 5109BB	5" BLACK PLASTIC TAPERED COILEX? BAFFLE, WHITE SELF-FLANGE RING	080083743049	0.23	6	600	¢
0	5109BKBB Baffle 5109BKBB	5" BLACK PLASTIC TAPERED COILEX? BAFFLE, BLACK SELF-FLANGE RING	080083743056	0.23	6	600	4
\bigcirc	5109WB Baffle 5109WB	5" WHITE PLASTIC TAPERED COILEX? BAFFLE, WHITE SELF-FLANGE RING	080083743063	0.35	36	864	4
\bigcirc	5110BB Baffle 5110BB	5" BLACK PERFTEX? BAFFLE, WHITE SELF- FLANGE RING	080083743070	0.2	6	900	4
	5110BKBB Baffle 5110BKBB	5" BLACK PERFTEX? BAFFLE, BLACK SELF- FLANGE RING	080083743087	0.2	6	900	4
	5110WB Baffle 5110WB	5" WHITE PERFTEX? BAFFLE, WHITE SELF- FLANGE RING	080083743094	0.35	36	864	4
0	5120SN Reflector 5120SN	5" FULL CONE SATIN NICKEL REFLECTOR, SATIN NICKEL SELF-FLANGE	080083743100	0.28	6	288 • • •	4
	5120TBZ Reflector 5120TBZ	5" FULL CONE TUSCAN BRONZE REFLECTOR, TUSCAN BRONZE SELF-FLANGE RING	080083743117	0.28	6	288	¢
\bigcirc	5120WH Reflector 5120WH	5" FULL CONE WHITE REFLECTOR, WHITE SELF- FLANGE RING	080083743124	0.28	6	288 • • •	4



	CATALOG NUMBER	DESCRIPTION	UPC CODE	WEIGHT	CASE	PALLET QTY NJ IL TX CA GA	
\bigcirc	5121WH Reflector 5121WH	5" SHALLOW FULL CONE WHITE REFLECTOR, WHITE SELF-FLANGE RING	080083743131		6	288	4
0	5125BB Baffle 5125BB	5" FULL CONE BLACK BAFFLE, WHITE SELF- FLANGE RING	080083743148	3 0.31	6	288 • • •	\$
0	5125BKBB Baffle 5125BKBB	5" FULL CONE BLACK BAFFLE, BLACK SELF- FLANGE RING	080083743155	5 0.31	6	288	4
\bigcirc	5125WB Baffle 5125WB	5" FULL CONE WHITE BAFFLE, WHITE SELF- FLANGE RING	080083743162	2 0.458	24	288	\$
0	5126BB Baffle 5126BB	5" SHALLOW FULL CONE BLACK BAFFLE, WHITE SELF-FLANGE RING	080083743179	0.26	6	360	\$
\bigcirc	5126WB Baffle 5126WB	5" SHALLOW FULL CONE WHITE BAFFLE, WHITE SELF-FLANGE RING	080083745425	5 0.26	6	288 • • •	\$
Ø	5130WH Eyeball 5130WH	5" WHITE ADJUSTABLE EYEBALL & SELF-FLANGE RING 35-DEGREE MAX. TILT FOR PAR30'S	080083743605	5 0.66	12	288 • • • •	\$
Ø	5135WH Eyeball 5135WH	5" WHITE ADJUSTABLE EYEBALL & SELF-FLANGE RING 35-DEGREE MAX. TILT FOR PAR20'S	080083743612	2 0.72	6	288 • • •	\$
0	5145SN Reflector 5145SN	5" SATIN NICKEL REFL. OPEN WET LOCATION SHOWER, DEEP SELF-FLANGE RING	080083742998	3 0.29	6	360 • • •	\$
	5145TBZ Reflector 5145TBZ	5" TUSCAN BRONZE REFL. OPEN WET LOCATION SHOWER, DEEP SELF-FLANGE RING	080083743001	0.29	6	360 • • •	\$
0	5145WH Reflector 5145WH	5" WHITE REFL. OPEN WET LOCATION SHOWERLIGHT, DEEP SELF-FLANGE RING	080083743018	3 0.29	6	360 • • •	4



	CATALOG NUMBER		UPC CODE	WEIGHT	CASE	PALLET QTY NJ IL TX CA GA	
	5146SN Reflector 5146SN	5" SATIN NICKEL REFL. OPEN WET LOCATION SHOWERLIGHT, SELF-FLANGE RING	080083743025		6		\$
	5146TBZ Reflector 5146TBZ	5" TUSCAN BRONZE REFL. OPEN WET LOCATION SHOWERLIGHT, SELF-FLANGE RING	080083743032	2 0.31	6	360 • • •	¢
\bigcirc	5146WH Reflector 5146WH	5" WHITE REFLECTOR, OPEN WET LOCATION SHOWERLIGHT, SELF-FLANGE RING	080083745463	0.31	6	288 • • •	4
	5150SN Showerlight 5150SN	5" FROST DOME GLASS LENS, SATIN NICKEL PLASTIC SF RING, SHOWERLIGHT	080083743766	0.6	6	180 • • •	4
0	5150TBZ Showerlight 5150TBZ	5" FROST DOME GLASS LENS, TUSCAN BRONZE PLASTIC SF RING, SHOWERLIGHT	080083743773	8 0.6	6	180	\$
\bigcirc	5150WH Showerlight 5150WH	5" FROST DOME GLASS LENS, WHITE PLASTIC SELF-FLANGE RING, SHOWERLIGHT	080083743780	0.6	6	180 • • •	\$
0	5162WH Reflector 5162WH	5" DROP OPAL PLASTIC LENS, REFLECTOR, WHITE PLASTIC TRIM, SHOWERLIGHT	080083745487	0.34	6	144	<u>م</u> ه
0	5165BK Gimbal 5165BK	5" BLACK ADJUSTABLE GIMBAL & BLACK TRIM RING 35-DEGREE MAX. TILT	080083743629	0.46	6	576 • • •	\$
۲	5165SN Gimbal 5165SN	5" SATIN NICKEL ADJUSTABLE GIMBAL & TRIM RING 35-DEGREE MAX. TILT	080083743636	0.46	6	576 • • •	4
	5165TBZ Gimbal 5165TBZ	5" TUSCAN BRONZE ADJUSTABLE GIMBAL & TRIM RING 35-DEGREE MAX. TILT	080083743643	0.46	6	576 • • •	4
	5165WH Gimbal 5165WH	5" WHITE ADJUSTABLE GIMBAL & TRIM RING 35- DEGREE MAX. TILT	080083745500	0 0.46	6	576 • • •	4

	CATALOG			CASE	PALLET	
	NUMBER	DESCRIPTION	UPC CODE WEIG	GHT QTY	QTY NJ IL TX CA GA	
0	5175SN Open 5175SN	5" OPEN, SATIN NICKEL SELF-FLANGE	080083743865 0).28 12	1728 • • •	4
0	5175TBZ Open 5175TBZ	5" OPEN, TUSCAN BRONZE SELF-FLANGE	080083743872 0).28 12	1440 • • •	4
	5175WH Open 5175WH	5" OPEN, WHITE SELF-FLANGE	080083743889 0).28 12	1728 • • •	\$
	5176SN Open 5176SN	5" OPEN, W/ SOCKET SUPPORT, SATIN NICKEL SELF-FLANGE	080083743896 0).54 6	192 • • •	4
0	5176TBZ Open 5176TBZ	5" OPEN, W/ SOCKET SUPPORT, TUSCAN BRONZE SELF-FLANGE	080083743902 0).54 6	192 • • •	٩
0	5176WH Open 5176WH	5" OPEN, W/ SOCKET SUPPORT, WHITE SELF- FLANGE	080083743919 0).54 6	192 • • •	¢
	5185SN Splay 5185SN	5" SPLAY, SATIN NICKEL SELF-FLANGE	080083743926 0).29 12	1080 • • •	٩
0	5185TBZ Splay 5185TBZ	5" SPLAY, TUSCAN BRONZE SELF-FLANGE	080083743933 0).29 12	1080	4
Ø	5185WH Splay 5185WH	5" SPLAY, WHITE SELF-FLANGE	080083743940 0).29 12	1080	٩
	5186SN Splay 5186SN	5" SPLAY, W/ SOCKET SUPPORT, SATIN NICKEL SELF-FLANGE	. 080083743957 0).57 6	192 • • •	٩
0	5186TBZ Splay 5186TBZ	5" SPLAY, W/ SOCKET SUPPORT, TUSCAN BRONZE SELF-FLANGE	080083743964 0).57 6	192 • • • •	\$



	CATALOG NUMBER		UPC CODE	WEIGHT	CASE	PALLET QTY NJ IL TX CA GA	
0	5186WH Splay 5186WH	5" SPLAY, W/ SOCKET SUPPORT, WHITE SELF- FLANGE	080083745449		6	192 • • •	4
0	5222BB Baffle 5222BB	5" REGRESSED ADJUSTABLE, BLACK BAFFLE, WHITE RING 30-DEGREE MAX. TILT	080083743568	3.36	6	192 • • •	\$
•	5222H Reflector 5222H	5" REGRESSED ADJUSTABLE, HAZE REFLECTOR, WHITE RING 30-DEG. MAX. TILT	080083743575	3.36	6	192 • • •	¢
	5222SC Reflector 5222SC	5" REGRESSED ADJUSTABLE, SPEC. REFLECTOR, WHITE RING 30-DEG. MAX. TILT	080083743582	3.36	6	192 • • •	¢
•	5222WB Baffle 5222WB	5" REGRESSED ADJUSTABLE, WHITE BAFFLE, TRIM RING 30-DEG. MAX. TILT	080083743599	3.36	6	192 • • •	¢
0	5230AH Showerlight 5230AH	5" SQUIRCLE FROST GLASS LENS, ALUMINUM HAZE METAL RING, SHOWERLIGHT	080083743650	0.8	6	144	¢
0	5230PN Showerlight 5230PN	5" SQUIRCLE FROST GLASS LENS, POLISHED NICKEL METAL RING, SHOWERLIGHT	080083743667	0.8	6	144	¢
6	5230SN Showerlight 5230SN	5" SQUIRCLE FROST GLASS LENS, SATIN NICKEL METAL RING, SHOWERLIGHT	080083743674	0.8	6	144	\$
0	5230TBZ Showerlight 5230TBZ	5" SQUIRCLE FROST GLASS LENS, TUSCAN BRONZE METAL RING, SHOWERLIGHT	080083743681	0.8	6	144	4
0	5255SN Showerlight 5255SN	5" SOFT SQUARE FROST CURVE GLASS LENS, SATIN NICKEL PLASTIC SF RING, SHOWERLIGHT	080083743698	0.9	6	300	4
0	5255TBZ Showerlight 5255TBZ	5" SOFT SQUARE FROST CURVE GLASS LENS, TUSCAN BRONZE PLASTIC SF RING, SHOWERLIGHT	080083743704	0.9	6	240 • • •	4

🖈 Indicates ARRA Eligible Product 🛛 🕼 Indicates EISA Compliant Pulse Start Products 🛛 🐠 Indicates Off the Shelf Product

Powering Business Worldwide

	CATALOG NUMBER	DESCRIPTION	UPC CODE	WEIGHT	CASE QTY		L T)	(CA GA	
	5255WH Showerlight								
	5255WH	5" SOFT SQUARE FROST CURVE GLASS LENS, WHITE PLASTIC SF RING, SHOWERLIGHT	080083743711	0.9	18	720		•	4
5" H5 Hou	sing								

5 115 1100	ising			
	IC Air-Tite H5ICAT H5ICATNB	5" HOUSING IC AIR-TITE 120V LINE VOLTAGE 5" IC, AIR-TITE NEW CONSTRUCTION, NO SOCKET BRACKET HOUSING, 120V	080083609413 080083756063	2.4 6 120 • • • • • • * * 2.4 6 120 • • • • • * *
	IC Air-Tite Remodel H5RICAT	5" HOUSING IC AIR-TITE REMODEL 120V LINE VOLTAGE	080083609444	1.4 6 144 • • • • • *
	Non-IC Remodel H5RT	5" HOUSING NON-IC REMODEL 120V LINE VOLTAGE	662400602668	2.4 6 180 • • • • *
	Non-IC н5тNB н5т	5" NON-IC, NEW CONSTRUCTION, NO SOCKET BRACKET HOUSING, 120V 5" HOUSING NON-IC 120V LINE VOLTAGE	080083756087 662400602651	Consult Factory ● ● ● ● ★ 1.86 6 120 ● ● ● ● ● ★

5" H5 Shallow Housing

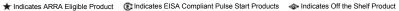
	IC Air-Tite					
is.	H25ICATNB	5" IC, AIR-TITE SHALLOW, NEW CONST., NO SOCKET BRACKET HOUSING, 120V	080083756100	Consul	t Facto	pry Dry
	H25ICAT	5" HOUSING ICAT SHALLOW 120V LINE VOLTAGE	662400664109	2.059	6	120 • • • • • *

5" H5 Trim

Splay Trim						
5000P	5" TRIM SPLAY WHITE TRIM AND WHITE SPLAY	662400602712	0.45	6	300 • • • •	¢¢
5000SN	5" TRIM SPLAY SATIN NICKEL TRIM AND SATIN NICKEL SPLAY	623961112881	0.45	6	300 • •	٩
5000TBZ	5" TRIM SPLAY TUSCAN BRONZE TRIM AND TUSCAN BRONZE SPLAY	623961311802	0.496	6	240 • •	¢
Metal Splay Baffle						
5001MB	5" TRIM METAL BAFFLE WHITE TRIM WITH BLACK BAFFLE	662400602736	0.45	6	360 • •	¢
5001P	5" TRIM METAL SPLAY BAFFLE WHITE TRIM WITH WHITE BAFFLE	662400602729	0.45	6	360 • • • • •	¢
5001SN	5" TRIM BAFFLE SATIN NICKEL TRIM WITH SATIN NICKEL BAFFLE	080083588886	0.668	6	360 • • *	¢
5001TBZ	5" TRIM BAFFLE TUSCAN BRONZE TRIM WITH TUSCAN BRONZE BAFFLE	623961311826	0.588	6	360 • • • •	¢
Step Baffle						
5010	5" TRIM BAFFLE WHITE TRIM WITH BLACK BAFFLE PAR	662400602743	0.74	6	360 • • *	٩
5010W	5" TRIM BAFFLE WHITE TRIM WITH WHITE BAFFLE PAR	662400602750	0.844	6	360 • • • • •	¢



	CATALOG	DESCRIPTION	UPC CODE	WEIGHT	CASE	PALLET QTY NJ IL TX CA GA	
			0. 9 00DL		w (11		
	High Coilex Baffle 5012W	5" TRIM DEEP BAFFLE WHITE TRIM WITH WHITE BAFFLE	662400602811	1.021	6	192	¢
	Shallow Metal Baffle						
Y	5014P	5" TRIM SHALLOW METAL BAFFLE WHITE TRIM WITH WHITE BAFFLE	662400664086	0.593	6	270 • • • • •	4
	Coilox Pofflo with Pofle	ector and Torsion Springs					
	5016P	5" TRIM BAFFLE WHITE TRIM WITH BLACK BAFFLE COILEX	623961558962	1.18	6	180	\$
	5016W	5" TRIM BAFFLE WHITE TRIM WITH WHITE BAFFLE COILEX	623961558979	0.989	6	144	\$
	Reflector Cone						
	5020H	5" TRIM REFLECTOR CONE WHITE TRIM WITH HAZE REFLECTOR	622697053390	0.337	6	216 • • • • *	¢
	5020P	5" TRIM REFLECTOR CONE WHITE TRIM WITH WHITE REFLECTOR	662400602781	0.84	6	192 🕴 🔸 🛧	¢
	5020RG	5" TRIM REFLECTOR CONE WHITE TRIM WITH RESIDENTIAL GOLD REFLECTOR	662400602798	0.721	6	192	¢
	5020SC	5" TRIM REFLECTOR CONE WHITE TRIM WITH CLEAR SPECULAR REFLECTOR	662400602767	0.28	6	288 • • • • • *	¢
	5020SN	5" TRIM REFLECTOR CONE SATIN NICKEL TRIM WITH SATIN NICKEL REFLECTOR	623961112843	0.662	6	144	¢
	5020TBZ	5" TRIM REFLECTOR CONE TUSCAN BRONZE WITH TUSCAN BRONZE REFLECTOR	623961311772	0.883	6	216 •	¢
O	Reflector Trim 5021H	5" TRIM, FULL REFLECTOR HAZE, WHITE TRIM	622697053406	0.784	6	84	¢
	Full Reflector						
	5021SC	5" TRIM FULL REFLECTOR WHITE TRIM WITH	662400602828	0.666	6	216	¢
${ \bigcirc}$	5021SN	CLEAR SPECULAR REFLECTOR 5" TRIM FULL REFLECTOR SATIN NICKEL TRIM WITH SATIN NICKEL REFLECTOR	080083508587	0.51	6	192	¢
	Wall Wash with Baffle						
	5030W	5" TRIM WALL WASH WHITE TRIM AND SCOOP, WHITE BAFFLE	662400664949	1.06	6	144	¢
	Frosted Lens Shower L	iaht					
\bigcirc	5051PS	5" TRIM SHOWERLIGHT WHITE TRIM WITH FLAT FROST LENS	080083521388	1.16	6	180 • • • • •	\$
	Shower Light						
	5054PS	5" TRIM SHOWERLIGHT WHITE TRIM WITH	623961531644	1.25	6	144 • • • •	¢
	5054SNS	FROSTED DOME DIFFUSER 5" TRIM DROP SHOWERLIGHT SATIN NICKEL TRIM WITH FROSTED DIFFUSER	623961836251	1.411	6	144	¢
	5054TBZS	5" TRIM DROP SHOWERLIGHT TUSCAN BRONZE TRIM WITH FROSTED DIFFUSER	623961827365	1.725	6	144	¢
	Adjustable Gimbal - 25 5060P		662400610700	0.734	6	750 • • • • *	¢



	CATALOG NUMBER	DESCRIPTION	UPC CODE	WEIGHT	CASE P QTY	ALLET QTY		IL	тх	СА	GA	
	Adjustable Eyeball - 30) Degree Tilt - 5070										
0	5070P	5" TRIM PAR30 EYEBALL WHITE TRIM WITH WHITE EYEBALL	662400602682	0.8	6	360	•	•	•	•	•	¢
	5070SN	5" TRIM PAR30 EYEBALL SATIN NICKEL TRIM WITH SATIN NICKEL EYEBALL, 30 DEGREE TILT	623961113789	0.963	6	360				•	•	¢
	5070TBZ	5" TRIM PAR30 EYEBALL TUSCAN BRONZE TRIM WITH TUSCAN BRONZE EYEBALL, 30 DEGREE TILT	623961311864	2.617	6	360				•	•	()
	Adjustable Eyeball - 30	Degree Tilt - 5071										
	5071P	5" TRIM PAR20 EYEBALL WHITE TRIM WITH WHITE EYEBALL, 30 DEGREE TILT	662400602705	1.026	6	360	•	•			• *	¢

5" LED Housing

5" IC Air-Tite Housing H550ICAT	5" LED HOUSING, IC AIR-TITE, FOR LISTED HALO LED MODULES	080083626533	2.25	6	120 • • • • • • *
5" IC Air-Tite Remodel	Housing				
H550RICAT	5" LED HOUSING, REMODEL, IC AIR-TITE, FOR LISTED HALO LED MODULES	080083626557	1.15	6	144

5" ML56 LED Trim

591WB Reflector Trim 592H 592SC 592W Baffle Trim 593BB	5" TRIM, "DEAD FRONT" SHALLOW WHITE POLYMER BAFFLE & TRIM 5" TRIM, REFLECTOR, HAZE, WHITE TRIM 5" TRIM, REFLECTOR, SPECULAR CLEAR, WHITE TRIM 5" TRIM, REFLECTOR, WHITE, WHITE TRIM	080083623280 080083634286 080083623303 080083623341	0.588 0.548 0.5 0.614	6 6 6	300 300 300 360 • • • •
592H 592SC 592W Baffle Trim	5" TRIM, REFLECTOR, SPECULAR CLEAR, WHITE TRIM	080083623303	0.5	6	360 •
592SC 592W Baffle Trim	5" TRIM, REFLECTOR, SPECULAR CLEAR, WHITE TRIM	080083623303	0.5	6	360 • • •
592W Baffle Trim	TRIM				
Baffle Trim	5" TRIM, REFLECTOR, WHITE, WHITE TRIM	080083623341	0.614	6	
					360 • •
593BB					
CCCEE	5" TRIM, BLACK BAFFLE, WHITE TRIM	080083623884	0.01	6	288
593SNB	5" TRIM, SATIN NICKEL BAFFLE, SATIN NICKEL TRIM	080083634309	0.5	6	300
593TBZB	5" TRIM, TUSCAN BRONZE BAFFLE, TUSCAN BRONZE TRIM	080083623921	0.61	6	300
593WB	5" TRIM, WHITE BAFFLE, WHITE TRIM	080083634293	0.488	6	300 •
Eyeball Trim - 30	degree Tilt				
594SNB	5" TRIM, LOW PROFILE EYEBALL, SATIN NICKEL	080083623198	0.92	6	300
594TBZB	5" TRIM, LOW PROFILE EYEBALL, TUSCAN BRONZE	080083623211	0.01	6	300
594WB	5" TRIM, LOW PROFILE EYEBALL, WHITE	080083634347	0.95	6	360 • •
Wall Wash Trim					
595WW	5" WALL WASH TRIM, SPECULAR CLEAR, REPOSTIONABLE KICK REFLECTOR	080083623945	0.663	6	300 •
Shallow Baffle Tr	im - 596WB				
596WB	5" TRIM, SHALLOW WHITE BAFFLE, WHITE TRIM	080083623969	0.555	6	300



★ Indicates ARRA Eligible Product 🛛 🚯 Indicates EISA Compliant Pulse Start Products 🛛 🐵 Indicates Off the Shelf Product

Please reference the Cooper Lighting Stock Guide Terms and Conditions page. Pictures are a representation of product categories and may not illustrate the exact skus listed. Product information is subject to change without notice. Consult factory representative for additional information and inventory details. Visit www.cooperlighting.com for more product information.

CATALOG NUMBER

5/6" LT4 LED Retrofit Trim Kit

DESCRIPTION	UPC CODE	WEIGHT		QTY		IL
			CASE		г	

\sim	E
	Ľ
- MARINA CONTRACTOR	Ľ

	Baffle-Trim					
*	LT560WH6927	5"/6" RETROFIT BAFFLE-TRIM LED MODULE, 120V, 90CRI, 2700 K, MATTE WHITE	080083762897	1	6	288 • 4
	LT560WH6930	5"/6" RETROFIT BAFFLE-TRIM LED MODULE, 120V, 90CRI, 3000 K, MATTE WHITE	080083742417	1.1	6	216 • • • • •
	LT560WH6935	5"/6" RETROFIT BAFFLE-TRIM LED MODULE, 120V, 90CRI, 3500 K, MATTE WHITE	080083762910	1.1	6	288
	LT560WH6940	5"/6" RETROFIT BAFFLE-TRIM LED MODULE, 120V, 90CRI, 4000 K, MATTE WHITE	080083762934	1.1	6	288 • •
	LT560WH6950	5"/6" RETROFIT BAFFLE-TRIM LED MODULE, 120V, 90CRI, 5000 K, MATTE WHITE	080083762613	1	6	240 • •
6" H7 Hou	using					
	IC and IC Air-Tite					
	H7ICAT	6" HOUSING IC AIR-TITE 120V LINE VOLTAGE	080083609628	2.65	6	120 • • • • • *
	H7ICATNB	6" HOUSING IC AIR-TITE NO SOCKET BRACKET 120V LINE VOLTAGE INCANDESCENT	662400612032	2.5	6	120 • • • • • *
	H7ICT	6" HOUSING IC 120V LINE VOLTAGE	080083609680	3	6	120 • • • • •
	H7ICTNB	6" HOUSING IC NO SOCKET BRACKET 120V LINE VOLTAGE INCANDESCENT	662400608523	2.4	6	
	IC and IC Air Tite Dam					
-	IC and IC Air-Tite Rem				~	
	H7RICAT	6" HOUSING IC AIR-TITE REMODEL HOUSING 120V LINE VOLTAGE	662400610588	1.7	6	144 • • • • • • • • • • *
	IC and IC Air-Tite Rem	odel				
	H7RICT	6" HOUSING IC REMODEL HOUSING 120V LINE VOLTAGE	662400600718	1.65	6	144 • • • • • • *
	Non-IC Remodel					
1	H7RT	6" HOUSING NON-IC REMODEL HOUSING 120V	662400600725	2.4	6	144 • • • • • *
		LINE VOLTAGE				
	Non-IC					
	Н7Т	6" HOUSING NON-IC 120V LINE VOLTAGE	080083609727	2.444	6	120 • • • • • *
	6" HOUSING NON-IC, NO H7TNB	6" HOUSING NON-IC, NO SOCKET BRACKET, 120V	662400664620	3.1	6	120
	H/INB	LINE VOLTAGE	662400664628	3.1	0	120
	IC Air-Tite Universal					
	H7UICAT	6" HOUSING UNIVERSAL IC AIR-TITE 120V LINE VOLTAGE	662400164753	3.416	4	60 • • • • • ★
- AND A						



TX CA GA

🖈 Indicates ARRA Eligible Product 🛛 🕼 Indicates EISA Compliant Pulse Start Products 🛛 🐠 Indicates Off the Shelf Product

NUMBER	DESCRIPTION	UPC CODE	WEIGHT	CASE QTY	PALLET QTY	NJ IL TX CA GA	
Shallow Housing							
IC and IC Air-Tite H27ICAT	6" HOUSING SHALLOW CEILING IC AIR-TITE 120V LINE VOLTAGE	662400605898	2.7	6	144	• • • • • • *	
IC and IC Air-Tite Re	e model 6" Housing Shallow Ceiling ic Air-Tite Remodel 120V Line Voltage	080083609253	1.6	6	180	• • • • • *	
Non-IC Remodel H27RT	6" HOUSING SHALLOW CEILING NON-IC REMODEL 120V LINE VOLTAGE	662400600732	1.548	6	180	• • • • • *	
Non-IС H27T	6" HOUSING SHALLOW CEILING NON-IC 120V LINE VOLTAGE	662400133148	2.431	6	120	• • • • • *	
Albalite Lens with R	eflector - 170						
Albalite Lens with R 170P 170PS	eflector - 170 6" TRIM ALBALITE LENS WITH REFLECTOR - SOCKET SUPPORTING WHITE TRIM WITH FROSTED ALBALITE LENS 6" TRIM SHOWERLIGHT ALBALITE LENS WITH REFLECTOR - SOCKET SUPPORTING WET LOCATION & AIR-TITE LISTED WHITE TRIM WITH FROSTED ALBALITE LENS	662400130758 662400130765	1.2	6 6	240 240	• * • • • • •	
170P	6" TRIM ALBALITE LENS WITH REFLECTOR - SOCKET SUPPORTING WHITE TRIM WITH FROSTED ALBALITE LENS 6" TRIM SHOWERLIGHT ALBALITE LENS WITH REFLECTOR - SOCKET SUPPORTING WET LOCATION & AIR-TITE LISTED WHITE TRIM WITH FROSTED ALBALITE LENS - 172 6" TRIM SHOWERLIGHT WITH DOME LENS AND REFLECTOR - SOCKET SUPPORTING WET LOCATION & AIR-TITE LISTED WHITE TRIM WITH						
170P 170PS Dome Shower Light	6" TRIM ALBALITE LENS WITH REFLECTOR - SOCKET SUPPORTING WHITE TRIM WITH FROSTED ALBALITE LENS 6" TRIM SHOWERLIGHT ALBALITE LENS WITH REFLECTOR - SOCKET SUPPORTING WET LOCATION & AIR-TITE LISTED WHITE TRIM WITH FROSTED ALBALITE LENS - 172 6" TRIM SHOWERLIGHT WITH DOME LENS AND REFLECTOR - SOCKET SUPPORTING WET LOCATION & AIR-TITE LISTED WHITE TRIM WITH FROSTED GLASS DOME 6" TRIM SHOWERLIGHT WITH DOME LENS AND REFLECTOR - SOCKET SUPPORTING WET LOCATION & AIR-TITE LISTED SATIN NICKEL TRIM	662400130765	1	6	240		
170P 170PS Dome Shower Light 172PS	6" TRIM ALBALITE LENS WITH REFLECTOR - SOCKET SUPPORTING WHITE TRIM WITH FROSTED ALBALITE LENS 6" TRIM SHOWERLIGHT ALBALITE LENS WITH REFLECTOR - SOCKET SUPPORTING WET LOCATION & AIR-TITE LISTED WHITE TRIM WITH FROSTED ALBALITE LENS - 172 6" TRIM SHOWERLIGHT WITH DOME LENS AND REFLECTOR - SOCKET SUPPORTING WET LOCATION & AIR-TITE LISTED WHITE TRIM WITH FROSTED GLASS DOME 6" TRIM SHOWERLIGHT WITH DOME LENS AND REFLECTOR - SOCKET SUPPORTING WET	662400130765 662400663553	1	6	240 192 192		
170P 170PS Dome Shower Light 172PS 172SNS 172TBZS	6" TRIM ALBALITE LENS WITH REFLECTOR - SOCKET SUPPORTING WHITE TRIM WITH FROSTED ALBALITE LENS 6" TRIM SHOWERLIGHT ALBALITE LENS WITH REFLECTOR - SOCKET SUPPORTING WET LOCATION & AIR-TITE LISTED WHITE TRIM WITH FROSTED ALBALITE LENS - 172 6" TRIM SHOWERLIGHT WITH DOME LENS AND REFLECTOR - SOCKET SUPPORTING WET LOCATION & AIR-TITE LISTED WHITE TRIM WITH FROSTED GLASS DOME 6" TRIM SHOWERLIGHT WITH DOME LENS AND REFLECTOR - SOCKET SUPPORTING WET LOCATION & AIR-TITE LISTED SATIN NICKEL TRIM WITH FROSTED GLASS DOME 6" TRIM SHOWERLIGHT WITH DOME LENS AND REFLECTOR - SOCKET SUPPORTING WET LOCATION & AIR-TITE LISTED SATIN NICKEL TRIM WITH FROSTED GLASS DOME 6" TRIM SHOWERLIGHT WITH DOME LENS AND REFLECTOR - SOCKET SUPPORTING WET LOCATION & AIR-TITE LISTED TUSCAN BRONZE TRIM WITH FROSTED GLASS DOME	662400130765 662400663553 623961114274	1.3	6	240 192 192	• • • • •	
170P 170PS Dome Shower Light 172PS 172SNS	6" TRIM ALBALITE LENS WITH REFLECTOR - SOCKET SUPPORTING WHITE TRIM WITH FROSTED ALBALITE LENS 6" TRIM SHOWERLIGHT ALBALITE LENS WITH REFLECTOR - SOCKET SUPPORTING WET LOCATION & AIR-TITE LISTED WHITE TRIM WITH FROSTED ALBALITE LENS - 172 6" TRIM SHOWERLIGHT WITH DOME LENS AND REFLECTOR - SOCKET SUPPORTING WET LOCATION & AIR-TITE LISTED WHITE TRIM WITH FROSTED GLASS DOME 6" TRIM SHOWERLIGHT WITH DOME LENS AND REFLECTOR - SOCKET SUPPORTING WET LOCATION & AIR-TITE LISTED SATIN NICKEL TRIM WITH FROSTED GLASS DOME 6" TRIM SHOWERLIGHT WITH DOME LENS AND REFLECTOR - SOCKET SUPPORTING WET LOCATION & AIR-TITE LISTED SATIN NICKEL TRIM WITH FROSTED GLASS DOME 6" TRIM SHOWERLIGHT WITH DOME LENS AND REFLECTOR - SOCKET SUPPORTING WET LOCATION & AIR-TITE LISTED TUSCAN BRONZE TRIM WITH FROSTED GLASS DOME	662400130765 662400663553 623961114274	1.3	6	240 192 192	• • • • •	
170Р 170PS Dome Shower Light 172PS 172SNS 172TBZS Fresnel Lens with R 173P	6" TRIM ALBALITE LENS WITH REFLECTOR - SOCKET SUPPORTING WHITE TRIM WITH FROSTED ALBALITE LENS 6" TRIM SHOWERLIGHT ALBALITE LENS WITH REFLECTOR - SOCKET SUPPORTING WET LOCATION & AIR-TITE LISTED WHITE TRIM WITH FROSTED ALBALITE LENS - 172 6" TRIM SHOWERLIGHT WITH DOME LENS AND REFLECTOR - SOCKET SUPPORTING WET LOCATION & AIR-TITE LISTED WHITE TRIM WITH FROSTED GLASS DOME 6" TRIM SHOWERLIGHT WITH DOME LENS AND REFLECTOR - SOCKET SUPPORTING WET LOCATION & AIR-TITE LISTED WHITE TRIM WITH FROSTED GLASS DOME 6" TRIM SHOWERLIGHT WITH DOME LENS AND REFLECTOR - SOCKET SUPPORTING WET LOCATION & AIR-TITE LISTED SATIN NICKEL TRIM WITH FROSTED GLASS DOME 6" TRIM SHOWERLIGHT WITH DOME LENS AND REFLECTOR - SOCKET SUPPORTING WET LOCATION & AIR-TITE LISTED TUSCAN BRONZE TRIM WITH FROSTED GLASS DOME 6" TRIM SHOWERLIGHT WITH DOME LENS AND REFLECTOR - SOCKET SUPPORTING WET LOCATION & AIR-TITE LISTED TUSCAN BRONZE TRIM WITH FROSTED GLASS DOME 6" TRIM FRESNEL LENS WITH REFLECTOR - SOCKET SUPPORTING WHITE TRIM WITH	662400130765 662400663553 623961114274 623961312038 662400130802 662400318385	1 1.3 1.55 1.75	6 6 6	240 192 192 240	• • • • •	



	CATALOG NUMBER	DESCRIPTION	UPC CODE	WEIGHT	CASE QTY	PALLET QTY NJ IL TX CA GA	
	Air-Tite Super Trim - Ba	affle - 30					
	30HAT	6" TRIM AIR-TITE SUPER TRIM - BAFFLE WHITE TRIM WITH HAZE REFLECTOR	622697839826	0.5	6	450 • • •	¢
	30PAT	6" TRIM AIR-TITE SUPER TRIM - BAFFLE WHITE TRIM, BLACK BAFFLE, CLEAR REFLECTOR	662400603313	0.416	18	360	¢
	30TBZAT	6" TRIM AIR-TITE SUPER TRIM - BAFFLE TUSCAN BRONZE TRIM WITH TUSCAN BRONZE BAFFLE AND REFLECTOR	623961312052	0.477	18	432 • • • •	¢
	30WAT	6" TRIM AIR-TITE SUPER TRIM - BAFFLE WHITE TRIM, WHITE BAFFLE, WHITE REFLECTOR	662400603320	0.452	18	540 • • • • •	¢
	30WATH	6" TRIM AIR-TITE SUPER TRIM - BAFFLE WHITE TRIM, WHITE BAFFLE, CLEAR REFLECTOR	080083628469	0.4	6	450 • • •	¢
	30SNAT	6" TRIM AIR-TITE SUPER TRIM - BAFFLE SATIN NICKEL TRIM, SATIN NICKEL BAFFLE AND REFLECTOR	080083588893	0.474	18	648	¢
	Air-Tite Super Trim - R	eflector White - 30					
	30RGAT	6" TRIM AIR-TITE SUPER TRIM - REFLECTOR WHITE TRIM WITH RESIDENTIAL GOLD REFLECTOR	662400603344	0.447	18	540	¢
	30CAT	6" TRIM AIR-TITE SUPER TRIM - REFLECTOR WHITE TRIM WITH CLEAR SPECULAR REFLECTOR	662400603337	0.453	18	540 • • • • •	¢
	Air-Tite Super Trim - R	eflector Black - 30					
	30SBAT	6" TRIM AIR-TITE SUPER TRIM - REFLECTOR BLACK SPECULAR REFLECTOR AND TRIM	622697060855	0.441	18	432 • • •	٩
	Open Trim with Socket	t Support - 30					
	300P	6" TRIM OPEN - SOCKET SUPPORTING WHITE	662400302421	0.6	6	288 • • • • •	¢
0	300SN	6" TRIM OPEN - SOCKET SUPPORTING SATIN NICKEL	623961113819	0.766	6	360	¢
	Open Trim - 301						
	301P	6" TRIM OPEN WHITE	662400130864	0.4	12	900 • • • • •	¢
	301SN 301TBZ	6" TRIM - OPEN SATIN NICKEL 6" TRIM OPEN TUSCAN BRONZE	623961113802 623961311901		12 12	1080 1200	@ @
	Wall Wash - 303 ^{303P}		662400130901	1.118	6	200	
	505F	6" TRIM WALL WASH WHITE TRIM AND SCOOP	002400130901	1.110	6	288	¥
	Coilex Baffle - 310						
	310P	6" TRIM COILEX BAFFLE WHITE TRIM WITH BLACK BAFFLE	662400130932	0.611	6	360 • • • • • *	¢
	310SN	6" TRIM COILEX BAFFLE SATIN NICKEL TRIM WITH BLACK BAFFLE	080083515929	0.6	6	360 • •	¢
Sec. 1	310TBZ	6" TRIM COILEX BAFFLE TUSCAN BRONZE TRIM WITH BLACK BAFFLE	623961311949	0.6	6	360 • •	¢
	310W	6" TRIM COILEX BAFFLE WHITE TRIM WITH WHITE BAFFLE	080083515882	0.45	6	540 • • • • •	¢
	310WG	6" TRIM COILEX BAFFLE WHITE OVERSIZE TRIM RING WITH WHITE BAFFLE	662400302360	0.6	6	300 • • *	¢
	Coilex Baffle - 312						
	312P	6" TRIM COILEX BAFFLE - NARROW LAMP OPENING WHITE TRIM WITH BLACK BAFFLE	662400634089	0.469	9	360 • *	¢
	312W	6" TRIM COILEX BAFFLE - NARROW LAMP OPENING WHITE TRIM WITH WHITE BAFFLE	662400634096	0.502	9	360 • • • • *	¢
	White Splay Trim - 327						
	327P	6" TRIM SPLAY TRIM - SOCKET SUPPORTING WHITE SPLAY TRIM WITH TORSION SPRINGS	662400635451	0.78	6	360	\$

Please reference the Cooper Lighting Stock Guide Terms and Conditions page. Pictures are a representation of product categories and may not illustrate the exact skus listed. Product information is subject to change without notice. Consult factory representative for additional information and inventory details. Visit www.cooperlighting.com for more product information.

	CATALOG NUMBER	DESCRIPTION	UPC CODE	WEIGHT	CASE QTY	PALLET QTY NJ IL TX CA GA	
0	White Splay Trim - 328 328P	6" TRIM SPLAY WHITE SPLAY TRIM	662400163831	0.554	12	600	¢
	Metal Baffle - 353 353SN 353TBZ	6" TRIM METAL BAFFLE SATIN NICKEL TRIM WITH SATIN NICKEL BAFFLE 6" TRIM METAL BAFFLE TUSCAN BRONZE TRIM WITH TUSCAN BRONZE BAFFLE	623961114236 623961311963	0.35 0.464	6 6	540 • • • 450 • • •	4) 4)
	Adjustable - 376 ^{376P}	6" TRIM PAR30 ADJUSTABLE WITH BAFFLE WHITE TRIM RING, BLACK BAFFLE	662400183754	0.673	12	600	٩
	Adjustable with Splay - 378P	• 378 6" TRIM PAR30 ADJUSTABLE SPLAY WHITE TRIM WITH WHITE SPLAY	662400164630	0.817	6	300	\$
	Open Trim - 401 401AL 401P	6" TRIM OPEN LARGE APERTURE SATIN ALUMINUM TRIM 6" TRIM OPEN LARGE APERTURE WHITE TRIM	662400131045 662400131069	0.39 0.376	12 12	1200 • • • * 960 • • • • *	\$ \$
	Specular Reflector - 40 404C	4 6" TRIM FULL REFLECTOR - SOCKET SUPPORTING WHITE TRIM WITH CLEAR SPECULAR REFLECTOR INCANDESCENT	662400131120	0.59	6	180	¢
	404H	6" TRIM FULL REFLECTOR - SOCKET SUPPORTING WHITE TRIM WITH HAZE REFLECTOR INCANDESCENT	622697063641	0.557	6	144	¢
	404SN	6" TRIM FULL REFLECTOR - SOCKET SUPPORTING SATIN NICKEL TRIM WITH SATIN NICKEL REFLECTOR	623961114267	0.585	6	180	¢
	404TBZ	6" TRIM FULL REFLECTOR - SOCKET SUPPORTING TUSCAN BRONZE TRIM WITH TUSCAN BRONZE REFLECTOR	623961312007	0.743	6	192	4
	Specular Reflector - 40 405H	5 6" TRIM FULL REFLECTOR - SOCKET SUPPORTING WHITE TRIM WITH HAZE REFLECTOR	622697053598	0.8	6	360	
	405RG	6" TRIM FULL REFLECTOR - SOCKET SUPPORTING WHITE TRIM WITH RESIDENTIAL GOLD REFLECTOR	662400131168	0.8	6	180	
	405SC	6" TRIM FULL REFLECTOR - SOCKET SUPPORTING WHITE TRIM WITH CLEAR SPECULAR REFLECTOR	662400131175	0.48	6	180	¢
\bigcirc	Self Flanged White Ref 4051P	Flector - 4051P 6" TRIM SELF FLANGED REFLECTOR WHITE WITH WHITE TRIM RING	662400161097	0.983	6	180	٩
	Specular Reflector - 40 406BA	6 6" TRIM BAFFLE WITH REFLECTOR BLACK BAFFLE WITH CLEAR SPECULAR REFLECTOR AND TORSION SPRINGS	662400615811	0.8	6	360	\$
	406WB	AND TORSION SPRINGS 6" TRIM BAFFLE WITH REFLECTOR WHITE BAFFLE WITH CLEAR SPECULAR REFLECTOR AND TORSION SPRINGS	662400615828	0.592	6	360	4
	406WWB	AND TORSION SPRINGS 6" TRIM BAFFLE WITH REFLECTOR WHITE BAFFLE WITH WHITE REFLECTOR AND TORSION SPRINGS	622696032174	0.56	15	360 • • • •	(



pilex Baffle - 410 pp pw pwg egressed Eyeball - 30 pp fall Wash / Reflector L fall Wash with Coilex sp sw	6" TRIM REGRESSED EYEBALL WITH BAFFLE WHITE TRIM WITH WHITE EYEBALL AND BLACK BAFFLE 6" TRIM REGRESSED EYEBALL WITH BAFFLE WHITE TRIM WITH WHITE EYEBALL AND WHITE BAFFLE	662400131229 662400163039 662400302988 662400606000 662400606017 662400131298	0.5 0.621 0.54 1.051 1.104	6 6 6 6	360 • 360 • 360 • 240 • 300 •		• • •	• • • • • •	* * *	\$ \$ \$ \$ \$
ow egressed Eyeball - 30 op all Wash / Reflector L P all Wash with Coilex 5P	BLACK BAFFLE 6" TRIM R40, PAR38 BAFFLE WHITE TRIM WITH WHITE BAFFLE 6" TRIM R40, PAR38 BAFFLE OVERSIZE WHITE TRIM R10G WITH WHITE BAFFLE Degree Tilt - 420 6" TRIM REGRESSED EYEBALL WITH BAFFLE WHITE TRIM WITH WHITE EYEBALL AND BLACK BAFFLE 6" TRIM REGRESSED EYEBALL WITH BAFFLE WHITE TRIM WITH WHITE EYEBALL AND WHITE BAFFLE Downlight - 424 6" TRIM WALL WASH DOWNLIGHT WHITE TRIM	662400163039 662400302988 662400606000 6624006060017	0.621 0.54 1.051 1.104	6 6 6	360 • 360 • 240 300 •		• • • •	• • • • • • • • •	* * *	\$ \$ \$ \$ \$
agressed Eyeball - 30 P W all Wash / Reflector L P all Wash with Coilex	WHITE BAFFLE 6" TRIM R40, PAR38 BAFFLE OVERSIZE WHITE TRIM RING WITH WHITE BAFFLE Degree Tilt - 420 6" TRIM REGRESSED EYEBALL WITH BAFFLE WHITE TRIM WITH WHITE EYEBALL AND BLACK BAFFLE 6" TRIM REGRESSED EYEBALL WITH BAFFLE WHITE TRIM WITH WHITE EYEBALL AND WHITE BAFFLE Downlight - 424 6" TRIM WALL WASH DOWNLIGHT WHITE TRIM	662400302988 662400606000 662400606017	0.54 1.051 1.104	6	360 • 240 300 •			• •	* * *	\$
egressed Eyeball - 30 DP Sow Sall Wash / Reflector L 4P Sall Wash with Coilex 5P	TRIM RING WITH WHITE BAFFLE Degree Tilt - 420 6" TRIM REGRESSED EYEBALL WITH BAFFLE WHITE TRIM WITH WHITE EYEBALL AND BLACK BAFFLE 6" TRIM REGRESSED EYEBALL WITH BAFFLE WHITE TRIM WITH WHITE EYEBALL AND WHITE BAFFLE Downlight - 424 6" TRIM WALL WASH DOWNLIGHT WHITE TRIM	662400606000 662400606017	1.051 1.104	6	240 300 •			• •	*	\$ \$ \$
all Wash / Reflector L P P AP	6" TRIM REGRESSED EYEBALL WITH BAFFLE WHITE TRIM WITH WHITE EYEBALL AND BLACK BAFFLE 6" TRIM REGRESSED EYEBALL WITH BAFFLE WHITE TRIM WITH WHITE EYEBALL AND WHITE BAFFLE Downlight - 424 6" TRIM WALL WASH DOWNLIGHT WHITE TRIM	662400606017	1.104	6	300	•	•	• •	*	\$ \$
୦୦୦ all Wash / Reflector L ^{4P} all Wash with Coilex ୨୦	WHITE TRIM WITH WHITE EYEBALL AND BLACK BAFFLE 6" TRIM REGRESSED EYEBALL WITH BAFFLE WHITE TRIM WITH WHITE EYEBALL AND WHITE BAFFLE Downlight - 424 6" TRIM WALL WASH DOWNLIGHT WHITE TRIM	662400606017	1.104	6	300	•	•	• •	*	\$ (1)
all Wash / Reflector L ^{4P} all Wash with Coilex	6" TRIM REGRESSED EYEBALL WITH BAFFLE WHITE TRIM WITH WHITE EYEBALL AND WHITE BAFFLE Downlight - 424 6" TRIM WALL WASH DOWNLIGHT WHITE TRIM		_		_	•	•	• •		¢۵
4P all Wash with Coilex 5P	6" TRIM WALL WASH DOWNLIGHT WHITE TRIM	662400131298	1.01	6	144					
4P all Wash with Coilex 5P	6" TRIM WALL WASH DOWNLIGHT WHITE TRIM	662400131298	1.01	6	144				. i .	
5P	Baffle and Reflector Scoon - 425							•		\$
	unu nonoutor outop									
5W	6" TRIM WALL WASH WHITE WITH BLACK BAFFLE		1.032	4	240			•	*	¢
	6" TRIM WALL WASH WHITE WITH WHITE BAFFLE	662400302957	1.03	4	288	•		•	*	\$
eflector Cone - 426										
3	6" TRIM REFLECTOR CONE WHITE WITH CLEAR SPECULAR REFLECTOR CONE	662400131311	0.46	6	360	•	•	• •		¢
SCG	6" TRIM REFLECTOR CONE WHITE TRIM WITH CHAMPAGNE GOLD REFLECTOR CONE	662400131328	1.631	6	1440			•		¢
6H	6" TRIM REFLECTOR CONE WHITE TRIM WITH HAZE REFLECTOR CONE	662400165170	0.392	6	360	•	•	• •		¢
6MB	6" TRIM REFLECTOR CONE WHITE TRIM WITH SPECULAR BLACK REFLECTOR CONE	662400131342	0.4	6	360			•		¢
BRG	6" TRIM REFLECTOR CONE WHITE TRIM WITH RESIDENTIAL GOLD REFLECTOR CONE	662400131359	0.515	6	360			• •		¢
SSN	6" TRIM REFLECTOR CONE SATIN NICKEL TRIM WITH SATIN NICKEL REFLECTOR CONE	623961114250	0.446	6	288	•		• •		¢
STBZ	6" TRIM REFLECTOR CONE TUSCAN BRONZE TRIM WITH TUSCAN BRONZE REFLECTOR CONE	623961311987	0.448	6	360			• •		¢
elf Flanged White Ref	lector Cone - 426									
61P	6" TRIM SELF FLANGED REFLECTOR CONE WHITE WITH WHITE TRIM RING	662400161127	0.31	6	180			•	*	¢
ayform White Cone -	429									
)P	6" TRIM DAYFORM CONE WHITE TRIM AND SPLAY REFLECTOR	662400167532	0.545	6	432			• •	*	\$
all Wash with Baffle -	- 430									
)P	6" TRIM WALL WASH WHITE TRIM WITH BLACK	662400664932	1.083	6	180			•		¢
W	6" TRIM WALL WASH WHITE TRIM WITH WHITE BAFFLE	662400664925	1.153	6	144			• •		P
djustable with Splay -	- 478									
BP	6" TRIM ADJUSTABLE WITH SPLAY REFLECTOR WHITE TRIM WITH WHITE SPLAY	662400164654	0.682	6	300			•	*	()
	TBZ If Flanged White Ref 1P yform White Cone P all Wash with Baffle - P W Ijustable with Splay -	SN 6" TRIM REFLECTOR CONE SATIN NICKEL TRIM WITH SATIN NICKEL REFLECTOR CONE TBZ 6" TRIM REFLECTOR CONE TUSCAN BRONZE TRIM WITH TUSCAN BRONZE REFLECTOR CONE <i>If Flanged White Reflector Cone - 426</i> 1P 6" TRIM SELF FLANGED REFLECTOR CONE <i>WHITE WITH WHITE TRIM RING yform White Cone - 429</i> P 6" TRIM DAYFORM CONE WHITE TRIM AND SPLAY REFLECTOR <i>all Wash with Baffle - 430</i> P 6" TRIM WALL WASH WHITE TRIM WITH BLACK BAFFLE <i>W</i> 6" TRIM WALL WASH WHITE TRIM WITH BLACK BAFFLE <i>Ijustable with Splay - 478</i> P 6" TRIM ADJUSTABLE WITH SPLAY REFLECTOR	SN 6" TRIM REFLECTOR CONE SATIN NICKEL TRIM WITH SATIN NICKEL REFLECTOR CONE 182 623961114250 TBZ 6" TRIM REFLECTOR CONE TUSCAN BRONZE TRIM WITH TUSCAN BRONZE REFLECTOR CONE 623961311987 If Flanged White Reflector Cone - 426 1P 6" TRIM SELF FLANGED REFLECTOR CONE WHITE WITH WHITE TRIM RING 662400161127 yform White Cone - 429 P 6" TRIM DAYFORM CONE WHITE TRIM AND SPLAY REFLECTOR 662400167532 REFLECTOR 6" TRIM WALL WASH WHITE TRIM WITH BLACK BAFFLE 662400664932 BAFFLE W 6" TRIM WALL WASH WHITE TRIM WITH BLACK BAFFLE 662400664932 BAFFLE Ijustable with Splay - 478 P 6" TRIM ADJUSTABLE WITH SPLAY REFLECTOR 662400164654	SN6" TRIM REFLECTOR CONE SATIN NICKEL TRIM WITH SATIN NICKEL REFLECTOR CONE6239611142500.446TBZ6" TRIM REFLECTOR CONE TUSCAN BRONZE TRIM WITH TUSCAN BRONZE REFLECTOR CONE6239613119870.448If Flanged White Reflector Cone - 426 1P6" TRIM SELF FLANGED REFLECTOR CONE6624001611270.31yform White Cone - 429 P6" TRIM DAYFORM CONE WHITE TRIM RING6624001675320.545REFLECTOR6" TRIM DAYFORM CONE WHITE TRIM AND SPLAY REFLECTOR6624001675320.545all Wash with Baffle - 430 P6" TRIM WALL WASH WHITE TRIM WITH BLACK BAFFLE6624006649321.083W6" TRIM WALL WASH WHITE TRIM WITH BLACK BAFFLE6624006649321.153W6" TRIM WALL WASH WHITE TRIM WITH WHITE6624006649251.153P6" TRIM WALL WASH WHITE TRIM WITH WHITE6624006649251.153BAFFLE6" TRIM ADJUSTABLE WITH SPLAY REFLECTOR6624001646540.682	SN 6" TRIM REFLECTOR CONE SATIN NICKEL TRIM WITH SATIN NICKEL REFLECTOR CONE 623961114250 0.446 6 TBZ 6" TRIM REFLECTOR CONE TUSCAN BRONZE TRIM WITH TUSCAN BRONZE REFLECTOR CONE 623961311987 0.448 6 If Flanged White Reflector Cone - 426 1P 6" TRIM SELF FLANGED REFLECTOR CONE 662400161127 0.31 6 yform White Cone - 429 P 6" TRIM DAYFORM CONE WHITE TRIM RING 662400167532 0.545 6 all Wash with Baffle - 430 P 6" TRIM WALL WASH WHITE TRIM WITH BLACK BAFFLE 662400664932 1.083 6 w 6" TRIM WALL WASH WHITE TRIM WITH BLACK BAFFLE 662400664932 1.083 6 W 6" TRIM WALL WASH WHITE TRIM WITH WHITE 662400664932 1.083 6 W 6" TRIM WALL WASH WHITE TRIM WITH WHITE 662400664932 1.083 6 BAFFLE 6" TRIM WALL WASH WHITE TRIM WITH WHITE 662400664935 1.153 6 W 6" TRIM ADJUSTABLE WITH SPLAY REFLECTOR 662400164654 0.682 6	SN 6" TRIM REFLECTOR CONE SATIN NICKEL TRIM WITH SATIN NICKEL REFLECTOR CONE 623961114250 0.446 6 288 TBZ 6" TRIM REFLECTOR CONE TUSCAN BRONZE TRIM WITH TUSCAN BRONZE REFLECTOR CONE 623961311987 0.448 6 360 If Flanged White Reflector Cone - 426 17 18 6" TRIM SELF FLANGED REFLECTOR CONE 662400161127 0.31 6 180 yform White Cone - 429 6" TRIM DAYFORM CONE WHITE TRIM RING 662400167532 0.545 6 432 P 6" TRIM WALL WASH WHITE TRIM WITH BLACK REFLECTOR 662400664932 1.083 6 180 P 6" TRIM WALL WASH WHITE TRIM WITH BLACK BAFFLE 662400664932 1.083 6 144 BAFFLE BAFFLE 6 602400164654 0.682 6 300	SN 6" TRIM REFLECTOR CONE SATIN NICKEL TRIM WITH SATIN NICKEL REFLECTOR CONE 623961114250 0.446 6 288 TBZ 6" TRIM REFLECTOR CONE TUSCAN BRONZE TRIM WITH TUSCAN BRONZE REFLECTOR CONE 623961311987 0.448 6 360 If Flanged White Reflector Cone - 426 17 11 11 11 0.31 6 180 IP 6" TRIM SELF FLANGED REFLECTOR CONE WHITE WITH WHITE TRIM RING 662400161127 0.31 6 180 yform White Cone - 429 P 6" TRIM DAYFORM CONE WHITE TRIM AND SPLAY 662400167532 0.545 6 432 all Wash with Baffle - 430 P 6" TRIM WALL WASH WHITE TRIM WITH BLACK BAFFLE 662400664932 1.083 6 180 W 6" TRIM WALL WASH WHITE TRIM WITH BLACK BAFFLE 662400664932 1.083 6 144 W 6" TRIM WALL WASH WHITE TRIM WITH WHITE 662400664925 1.153 6 144 W 6" TRIM WALL WASH WHITE TRIM WITH WHITE 662400664925 1.153 6 144	SN 6" TRIM REFLECTOR CONE SATIN NICKEL TRIM WITH SATIN NICKEL REFLECTOR CONE 623961114250 0.446 6 288 TBZ 6" TRIM REFLECTOR CONE TUSCAN BRONZE TRIM WITH TUSCAN BRONZE REFLECTOR CONE 623961311987 0.448 6 360 If Flanged White Reflector Cone - 426 6" TRIM SELF FLANGED REFLECTOR CONE 662400161127 0.31 6 180 IP 6" TRIM DAYFORM CONE WHITE TRIM RING 662400167532 0.545 6 432 yform White Cone - 429 P 6" TRIM DAYFORM CONE WHITE TRIM AND SPLAY 662400167532 0.545 6 432 all Wash with Baffle - 430 P 6" TRIM WALL WASH WHITE TRIM WITH BLACK BAFFLE 662400664932 1.083 6 180 W 6" TRIM WALL WASH WHITE TRIM WITH BLACK BAFFLE 662400664935 1.153 6 144 W 6" TRIM WALL WASH WHITE TRIM WITH WHITE 662400664935 1.153 6 144	SN 6" TRIM REFLECTOR CONE SATIN NICKEL TRIM WITH SATIN NICKEL REFLECTOR CONE 623961114250 0.446 6 288 • • TBZ 6" TRIM REFLECTOR CONE TUSCAN BRONZE TRIM WITH TUSCAN BRONZE REFLECTOR CONE 623961311987 0.448 6 360 • • If Flanged White Reflector Cone - 426 6" TRIM SELF FLANGED REFLECTOR CONE WHITE WITH WHITE TRIM RING 662400161127 0.31 6 180 • • yform White Cone - 429 6" TRIM DAYFORM CONE WHITE TRIM AND SPLAY 662400167532 0.545 6 432 • • all Wash with Baffle - 430 6" TRIM WALL WASH WHITE TRIM WITH BLACK BAFFLE 662400664932 1.083 6 180 • • • W 6" TRIM WALL WASH WHITE TRIM WITH BLACK BAFFLE 662400664932 1.083 6 144 • • W 6" TRIM WALL WASH WHITE TRIM WITH WHITE 662400664925 1.153 6 144 • • Ijustable with Splay - 4778 F 6 300 • • •	SN 6" TRIM REFLECTOR CONE SATIN NICKEL TRIM WITH SATIN NICKEL REFLECTOR CONE 623961114250 0.446 6 288 • • TBZ 6" TRIM REFLECTOR CONE 623961311987 0.448 6 360 • • If Flanged White Reflector Cone - 426 6 76" TRIM SELF FLANGED REFLECTOR CONE 662400161127 0.31 6 180 • • If P 6" TRIM SELF FLANGED REFLECTOR CONE WHITE WITH WHITE TRIM RING 662400161127 0.31 6 180 • • yform White Cone - 429 P 6" TRIM DAYFORM CONE WHITE TRIM AND SPLAY 662400167532 0.545 6 432 • • • all Wash with Baffle - 430 P 6" TRIM WALL WASH WHITE TRIM WITH BLACK BAFFLE 662400664932 1.083 6 180 • • • v 6" TRIM WALL WASH WHITE TRIM WITH WHITE 662400664932 1.153 6 144 • • • giustable with Splay - 4778 P 6" TRIM ADJUSTABLE WITH SPLAY REFLECTOR 662400164654 0.682 6 300 • • *

	~ ~	•	•				
	CATALOG NUMBER	DESCRIPTION	UPC CODE	WEIGHT		PALLET QTY NJ IL TX CA GA	
	Albalite Lens with Refl	ector - 70					-
	70P	6" TRIM ALBALITE LENS WHITE TRIM WITH FROSTED ALBALITE LENS	662400130383	0.872	12	720 • • • •	۲
	70PS	6" TRIM WET LOCATION AND AIR-TITE LISTED WHITE TRIM WITH FROSTED ALBALITE LENS	080083628247	0.625	6	600 • • • • • •	*
	6" Albalite Lens with R	Reflector and Satin Nickel Ring - 70					-
	70SNS	6" TRIM, WET LOCATION AND AIR-TITE LISTED SATIN NICKEL TRIM WITH FROSTED ALBALITE LENS	080083628506	1	6	600	•
	Drop Opal Lens with R	eflector - 71					•
	71P	6" TRIM DROP OPAL LENS WHITE TRIM WITH DROP OPAL LENS	662400130437	1.28	6	450 • * 🐠	۲
	71PS	6" TRIM DROP OPAL LENS WET LOCATION AND AIR-TITE LISTED WHITE TRIM WITH DROP OPAL LENS	662400646631	1.109	6	300 • • • * 🕸	*
	Fresnel Lens - 73						•
795-50	73P	6" TRIM FRESNEL LENS WHITE TRIM WITH FRESNEL LENS	662400130505	1	12	480 • 🕸	۲
	73PS	6" TRIM FRESNEL LENS WET LOCATION AND AIR- TITE LISTED WHITE TRIM WITH FRESNEL LENS	662400601241	1.258	12	480 • • • * 🕸	*
	Adjustable Gimbal - 76	;					-
	76P	6" TRIM GIMBAL RING - PAR 38 STANDARD OR SIDE PRONG LAMPS WHITE TRIM WITH GIMBAL RING	662400130536	1.055	12	384	•
	Eyeball - 30 Degree Til	t					-
	78P	6" TRIM PAR30L EYEBALL WHITE TRIM WITH WHITE EYEBALL, 30 DEGREE TILT	662400130628	1.1	6	240 • • • • •	۶
	78PAT	6" TRIM PAR30L EYEBALL WHITE TRIM WITH WHITE EYEBALL - AIR-TITE TRIM, 30 DEGREE TILT	662400611745	1.31	6	300 • • * 🐠	۲
	78SN	6" TRIM PAR30L EYEBALL SATIN NICKEL TRIM WITH SATIN NICKEL EYEBALL, 30 DEGREE TILT	623961113796	1.1	6	240	۲
	78TBZ	6" TRIM PAR30L EYEBALL TUSCAN BRONZE TRIM WITH TUSCAN BRONZE EYEBALL, 30 DEGREE TILT	623961311888	0.981	6	240 • • • • •	*
	Pinhole Trim - 79						-
	79P	6" TRIM PINHOLE WHITE TRIM - PINHOLE TRIM	662400130666	0.832	12	384 🛛 🖌 🖈 🐠	*



	CATALOG NUMBER	DESCRIPTION	UPC CODE	WEIGHT	CASE QTY	PALLET QTY NJ IL TX CA GA
' E7 Hou						
	E27ICAT New Const	ruction				
	E27ICAT	6" IC, AIR-TITE, SHALLOW NEW CONSTRUCTION HOUSING, 120V	080083737604	0.98	6	192 • • • • • *
	E27RICAT Remodel					
	E27RICAT	6" IC, AIR-TITE, SHALLOW REMODEL HOUSING, 120V	080083737482	0.68	6	192 • • • • *
	E27RTAT Remodel					
T	E27RTAT	6" NON-IC, AIR-TITE, SHALLOW REMODEL HOUSING, 120V	080083737451	1.8	6	192 • • • • *
	E27TAT New Constru	uction				
	E27TAT	6" NON-IC, AIR-TITE, SHALLOW NEW CONSTRUCTION HOUSING, 120V	080083737574	1.89	6	192 • • • *
	E7ICAT New Constru	iction				
R	E7ICAT	6" IC, AIR-TITE, NEW CONSTRUCTION HOUSING, 120V	080083737727	1.02	6	144 • • • • • • *
	E7ICATNB New Cons	struction				
R.	E7ICATNB	6" IC, AIRTITE, NEW CONSTRUCTION, NO SOCKE BRACKET HOUSING, 120V	T 080083737697	2.23	6	144 • • • • *
	E7RICAT Remodel					
R	E7RICAT	6" IC, AIR-TITE, REMODEL HOUSING, 120V	080083737543	0.72	6	144 • • • • • *
	E7RTAT Remodel					
	E7RTAT	6" NON-IC, AIR-TITE, REMODEL HOUSING, 120V	080083737512	1.9	6	144 • • • • *
	E7TAT New Constru	ction				
R	E7TAT	6" NON-IC, AIR-TITE, NEW CONSTRUCTION HOUSING, 120V	080083737666	1.96	6	144 • • • • • *
	E7TATNB New Cons					
R	E7TATNB	6" NON-IC, AIR-TITE, NEW CONSTRUCTION, NO SOCKET BRACKET HOUSING, 120V	080083737635	1.94	6	144 • • • *

6" 6100 and 6200 Trim



	CATALOG		UPC CODE		CASE	PALLET	
\bigcirc	NUMBER 6100BB Baffle 6100BB	6" BLACK TAPERED METAL BAFFLE, 2-WHITE RINGS NARROW & WIDE	080083743445		18	QTY NJ IL TX CA GA 720 •	\$
	6100WB Baffle 6100WB	6" WHITE TAPERED METAL BAFFLE, 2-WHITE RINGS NARROW & WIDE	080083743452	0.47	18	1080 • • • • •	\$
\bigcirc	6101BB Baffle 6101BB	6" BLACK STRAIGHT-SIDE METAL BAFFLE, 2- WHITE RINGS NARROW & WIDE	080083743469	0.36	18	720 • • • • • •	\$
\bigcirc	6101WB Baffle 6101WB	6" WHITE STRAIGHT-SIDE METAL BAFFLE, 2- WHITE RINGS NARROW & WIDE	080083743476	0.36	18	960 • • • • •	\$
	6102BB Baffle 6102BB	6" BLACK TAPERED METAL BAFFLE, WHITE SELF- FLANGE RING	- 080083743483	0.49	18	1080	\$
	6102WB Baffle 6102WB	6" WHITE TAPERED METAL BAFFLE, WHITE SELF- FLANGE RING	080083743490	0.49	18	1800	\$
0	6103BB Baffle 6103BB	6" BLACK STRAIGHT-SIDE METAL BAFFLE, WHITE SELF-FLANGE RING	080083743506	0.51	18	720 • • •	\$
0	6103WB Baffle 6103WB	6" WHITE STRAIGHT-SIDE METAL BAFFLE, WHITE SELF-FLANGE RING	080083743513	0.51	18	720 • • •	\$
	6106SC Reflector 6106SC	6" SPECULAR CLEAR STRAIGHT-SIDE REFLECTOR, WHITE SELF-FLANGE RING	080083743520	0.22	18	1080 • • • • •	\$
	6107SC Reflector 6107SC	6" SPECULAR CLEAR TAPERED REFLECTOR, WHITE SELF-FLANGE RING	080083743537	0.18	6	300	\$
0	6108BB Baffle 6108BB	6" BLACK PLASTIC STRAIGHT-SIDE COILEX? BAFFLE, WHITE SELF-FLANGE RING	080083743544	0.32	6	300	4



	CATALOG		•	weight	CASE	PALLET	
	NUMBER 6108BKBB Baffle 6108BKBB	6" BLACK PLASTIC STRAIGHT-SIDE COILEX?	UPC CODE 080083743551		QTY 6	QTY NJ IL TX CA GA 240 • • • • • •	\$
0		BAFFLE, BLACK SELF-FLANGE RING					
	6108WB Baffle 6108WB	6" WHITE PLASTIC STRAIGHT-SIDE COILEX? BAFFLE, WHITE SELF-FLANGE RING	080083745548	3 0.32	36	432 • • • •	٩
	6109BB Baffle						
0	6109BB	6" BLACK PLASTIC TAPERED COILEX? BAFFLE, WHITE SELF-FLANGE RING	080083742790	0.29	36	480	¢
0	6109BKBB Baffle 6109BKBB	6" BLACK PLASTIC TAPERED COILEX? BAFFLE, BLACK SELF-FLANGE RING	080083742806	6 0.29	36	576 • • •	4
\bigcirc	6109WB Baffle 6109WB	6" WHITE PLASTIC TAPERED COILEX? BAFFLE, WHITE SELF-FLANGE RING	080083742813	3 0.29	36	648 • • • •	4
\bigcirc	6110BB Baffle 6110BB	6" BLACK PERFTEX? BAFFLE, WHITE SELF- FLANGE RING	080083742820	0.25	36	288 • • •	4
	6110BKBB Baffle 6110BKBB	6" BLACK PERFTEX? BAFFLE, BLACK SELF- FLANGE RING	080083742837	0.25	36	288 • • •	4
0	6110WB Baffle 6110WB	6" WHITE PERFTEX? BAFFLE, WHITE SELF- FLANGE RING	080083742844	0.4	36	648 • • •	4
	6120SN Reflector 6120SN	6" FULL CONE SATIN NICKEL REFLECTOR, SATIN NICKEL SELF-FLANGE	080083742851	0.33	6	384 • • •	\$
	6120TBZ Reflector 6120TBZ	6" FULL CONE TUSCAN BRONZE REFLECTOR, TUSCAN BRONZE SELF-FLANGE RING	080083742868	3 0.33	6	288 • • • •	•
	6121WH Reflector 6121WH	6" SHALLOW FULL CONE WHITE REFLECTOR, WHITE SELF-FLANGE RING	080083742882	2 0.33	6	288 • • •	4



	CATALOG NUMBER	DESCRIPTION	UPC CODE	WEIGHT	CASE QTY	PALLET QTY NJ IL TX CA GA	
0	6125BB Baffle 6125BB	6" FULL CONE BLACK BAFFLE, WHITE SELF- FLANGE RING	080083742899		36	432 • • •	4
0	6125BKBB Baffle 6125BKBB	6" FULL CONE BLACK BAFFLE, BLACK SELF- FLANGE RING	080083742905	õ 0.483	36	432 • •	\$
\bigcirc	6125WB Baffle 6125WB	6" FULL CONE WHITE BAFFLE, WHITE SELF- FLANGE RING	080083742912	2 0.483	36	432 • • • • • •	\$
0	6126BB Baffle 6126BB	6" SHALLOW FULL CONE BLACK BAFFLE, WHITE SELF-FLANGE RING	080083742929	0.32	6	384 • • •	¢
	6126WB Baffle 6126WB	6" SHALLOW FULL CONE WHITE BAFFLE, WHITE SELF-FLANGE RING	080083742936	0.32	36	432 • • • •	4
	6130WH Eyeball 6130WH	6" WHITE ADJUSTABLE EYEBALL & SELF-FLANGE RING 35-DEGREE MAX. TILT	080083745609	0.95	6	384 • • • • •	\$
0	6145SN Showerlight 6145SN	6" SATIN NICKEL REFL. OPEN WET LOCATION SHOWER, DEEP SELF-FLANGE RING	080083742943	0.35	6	360 • •	¢
0	6145TBZ Showerlight 6145TBZ	6" TUSCAN BRONZE REFL. OPEN WET LOCATION SHOWER, DEEP SELF-FLANGE RING	080083742950	0.35	6	360 • • •	()
	6145WH Showerlight 6145WH	6" WHITE REFL. OPEN WET LOCATION SHOWERLIGHT, DEEP SELF-FLANGE RING	080083742967	0.35	36	432 • • •	¢
	6146SN Showerlight 6146SN	6" SATIN NICKEL REFL. OPEN WET LOCATION SHOWERLIGHT, SELF-FLANGE RING	080083742974	0.37	6	360 • • •	\$
	6146TBZ Showerlight 6146TBZ	6" TUSCAN BRONZE REFL. OPEN WET LOCATION SHOWERLIGHT, SELF-FLANGE RING	080083742981	0.37	6	360 • • •	\$



	CATALOG NUMBER	DESCRIPTION	UPC CODE	WEIGHT	CASE	PALLET QTY NJ IL TX CA GA	
\bigcirc	6146WH Showerlight 6146WH	6" WHITE REFLECTOR, OPEN WET LOCATION SHOWERLIGHT, SELF-FLANGE RING	080083745524		36	648	4
	6150SN Showerlight 6150SN	6" FROST DOME GLASS LENS, SATIN NICKEL PLASTIC SF RING, SHOWERLIGHT	080083743377	0.67	6	120 • • •	\$
0	6150TBZ Showerlight 6150TBZ	6" FROST DOME GLASS LENS, TUSCAN BRONZE PLASTIC SF RING, SHOWERLIGHT	080083743384	0.67	6	120 • • •	4
0	6150WH Showerlight 6150WH	6" FROST DOME GLASS LENS, WHITE PLASTIC SELF-FLANGE RING, SHOWERLIGHT	080083743391	0.67	12	432 • • • • •	¢
	6160WH Showerlight 6160WH	6" DROP OPAL PLASTIC LENS, WHITE PLASTIC TRIM, SHOWERLIGHT	080083743438	3 0.27	6	120	\$
0	6162WH Showerlight 6162WH	6" DROP OPAL PLASTIC LENS, REFLECTOR, WHITE PLASTIC TRIM, SHOWERLIGHT	080083745562	2 0.38	6	384	\$
	6170BK Gimbal 6170BK	5" BLACK ADJUSTABLE GIMBAL & TRIM RING 25- DEGREE MAX. TILT	080083742769	0.6	6	384 • • •	\$
	6170SN Gimbal 6170SN	5" SATIN NICKEL ADJUSTABLE GIMBAL & TRIM RING 25-DEGREE MAX. TILT	080083742776	0.6	6	384 • • •	¢
	6170TBZ Gimbal 6170TBZ	5" TUSCAN BRONZE ADJUSTABLE GIMBAL & TRIM RING 25-DEGREE MAX. TILT	080083742783	0.6	6	384 • • •	4
	6170WH Gimbal 6170WH	5" WHITE ADJUSTABLE GIMBAL & TRIM RING 25- DEGREE MAX. TILT	080083745586	0.6	6	360 • • •	4
	6215BK Gimbal 6215BK	6" BLACK ADJUSTABLE DOUBLE GIMBAL & TRIM RING 35-50-DEGREE MAX. TILT	080083743186	6 0.72	6	360 • • •	\$



	CATALOG NUMBER		UPC CODE	WEIGHT	CASE	PALLET QTY NJ IL TX CA GA	
	6215SN Gimbal 6215SN	6" SATIN NICKEL ADJUST. DOUBLE GIMBAL & TRIM RING 35-50-DEGREE MAX. TILT	080083743193		6	360	\$
	6215TBZ Gimbal 6215TBZ	6" TUSCAN BRONZE ADJUST. DOUBLE GIMBAL & TRIM RING 35-50-DEGREE MAX. TILT	080083743209	0.72	6	360 • • •	٩
0	6215WH Gimbal 6215WH	6" WHITE ADJUSTABLE DOUBLE GIMBAL & TRIM RING 35-50-DEGREE MAX. TILT	080083743216	0.72	6	360 • • •	4
0	6222BB Baffle 6222BB	6" REGRESSED ADJUSTABLE, BLACK BAFFLE, WHITE RING 45-DEGREE MAX. TILT	080083743223	4.5	6	144	\$
0	6222H Reflector 6222H	6" REGRESSED ADJUSTABLE, HAZE REFLECTOR, WHITE RING 45-DEG. MAX. TILT	080083743230	9 4.5	6	144	\$
	6222SC Reflector 6222SC	6" REGRESSED ADJUSTABLE, SPEC. REFLECTOR, WHITE RING 45-DEG. MAX. TILT	080083743247	' 4.5	6	144	\$
0	6222WB Baffle 6222WB	6" REGRESSED ADJUSTABLE, WHITE BAFFLE, TRIM RING 45-DEG. MAX. TILT	080083743254	4.5	6	144	4
6	6230SN Showerlight 6230SN	6" SQUIRCLE FROST GLASS LENS, SATIN NICKEL METAL RING, SHOWERLIGHT	080083743285	5 1.1	6	144	¢
0	6230TBZ Showerlight 6230TBZ	6" SQUIRCLE FROST GLASS LENS, TUSCAN BRONZE METAL RING, SHOWERLIGHT	080083743292	. 1.1	6	144	¢
0	6255SN Showerlight 6255SN	6" SOFT SQUARE FROST CURVE GLASS LENS, SATIN NICKEL PLASTIC SF RING, SHOWERLIGHT	080083743308	0.95	6	240 • • •	4
0	6255TBZ Showerlight 6255TBZ	6" SOFT SQUARE FROST CURVE GLASS LENS, TUSCAN BRONZE PLASTIC SF RING, SHOWERLIGHT	080083743315	5 0.95	6	240 • • •	4



	CATALOG NUMBER	DESCRIPTION	UPC CODE	WEIGHT	CASE QTY		. тх	CA GA	
	6255WH Showerlight 6255WH	6" SOFT SQUARE FROST CURVE GLASS LENS, WHITE PLASTIC SF RING, SHOWERLIGHT	080083743322	0.95	6	240		•	
6" CFL Ho	using								

 0					
IC Air-Tite, CFL H272ICAT	6" HOUSING 26W IC AIR-TITE COMPACT FLUORESCENT, ELECTRONIC BALLAST, 120V	622697900700	2.95	4	80 • • • • *
IC Air-Tite Remode	I, CFL				
H272RICAT	6" HOUSING 26W IC AIR-TITE COMPACT FLUORESCENT, REMODEL ELECTRONIC BALLAST, 120V	623961597527	2.4	6	144

6" CFL Trim

	Drop Opal Lens with F	Reflector - 171					
	171PS	6" TRIM SHOWERLIGHT DROP OPAL LENS WITH REFLECTOR - SOCKET SUPPORTING WET LOCATION & AIR-TITE LISTED WHITE TRIM WITH DROP OPAL LENS	662400130796	1.558	6	144 • • • *	4
	Albalite Lens with Ref	lector - 270					
0	270PS	6" TRIM SHOWERLIGHT TRIM WET LOCATION LISTED WHITE TRIM WITH FROSTED ALBALITE LENS AND REFLECTOR	623961524462	0.99	6	144	(
	Regressed Albalite Le	ns with White Baffle, CFL					
\bigcirc	370W	6" TRIM REGRESSED ALBALITE LENS FOR COMPACT FLUORESCENT WITH WHITE BAFFLE	623961559020	0.52	6	108	4
	Haze Reflector, CFL						
	470H	6" TRIM REFLECTOR FOR COMPACT FLUORESCENT WHITE TRIM WITH HAZE REFLECTOR	623961558993	0.7	6	240	\$
	Specular Reflector, Cl	=/					
	470SC	6" TRIM REFLECTOR FOR COMPACT FLUORESCENT WHITE TRIM WITH CLEAR SPECULAR REFLECTOR	623961558986	0.577	6	288 • • • •	4



	CATALOG NUMBER	DESCRIPTION	UPC CODE	WEIGHT	CASE F	PALLE QTY		IL	тх	СА	GA	
6" LED Ho	ousing											
	6" LED ICAT Housing											
(Re	H2750ICAT	6" LED SHALLOW HOUSING, IC AIR-TITE, FOR LISTED HALO LED MODULES	080083618163	2.15	6	144	•	•		•	• •	r
A	H750ICAT	6" LED HOUSING, IC AIR-TITE, FOR LISTED HALO LED MODULES	623961872655	2.25	6	120	•	•	•	•	• •	r
	6" LED ICAT Remodel	Housing										
B	H750RICAT	6" LED HOUSING, IC AIR-TITE, REMODEL, FOR LISTED HALO LED MODULES	623961052248	1.55	6	144	•	•		•	• •	P
	6" LED NON-IC Housir	ng										
	H750T	6" LED HOUSING, NON-IC, FOR LISTED HALO LED MODULES	623961052224	1.428	6	120	•	•		•	• 1	þ
	6" LED NON-IC Housir	ng, Chicago Plenum, for Halo ML7 - 1200) Series LE	D Modi	ıles							
	H750TCP	6" LED HOUSING, NON-IC, CHICAGO PLENUM, FOR HALO ML7 - 600 & 900 SERIES LED MODULES	623961052231		6	120		•				P

6" ML56 LED Trim

	Shallow Baffle Trim					
9	691WB	6" TRIM, "DEAD FRONT" SHALLOW WHITE POLYMER BAFFLE & TRIM	080083623983	0.722	6	300 • • • • •
	Reflector Trim					
	692H	6" TRIM, REFLECTOR, HAZE, WHITE TRIM	080083634316	0.643	6	300 • • • • •
	692SC	6" TRIM, REFLECTOR, SPECULAR CLEAR, WHITE TRIM	080083624003	0.633	6	300 • • • • •
	692W	6" TRIM, REFLECTOR, WHITE, WHITE TRIM	080083624041	0.667	6	300 • • • • •
	Baffle Trim					
	693BB	6" TRIM, BLACK BAFFLE, WHITE TRIM	080083624089	0.733	6	300 •
	693SNB	6" TRIM, SATIN NICKEL BAFFLE, SATIN NICKEL TRIM	080083634330	0.667	6	300
	693TBZB	6" TRIM, TUSCAN BRONZE BAFFLE, TUSCAN BRONZE TRIM	080083624126	0.751	6	300
	693WB	6" TRIM, WHITE BAFFLE, WHITE TRIM	080083634323	0.628	6	300 • • • • •
	Eyeball Trim - 30 deg	ree Tilt				
	694SNB	6" TRIM, LOW PROFILE EYEBALL, SATIN NICKEL	080083623259	1.097	6	300
3	694TBZB	6" TRIM, LOW PROFILE EYEBALL, TUSCAN BRONZE	080083626373	1.131	6	300 • • •
_	694WB	6" TRIM, LOW PROFILE EYEBALL, WHITE	080083634354	1.06	6	360 • • • •
1	Wall Wash Trim					
5	695WW	6" WALL WASH TRIM, SPECULAR CLEAR, REPOSTIONABLE KICK REFLECTOR	080083624140	0.794	6	240 • • •
	Challow Daffle Trim	COCIMID				
	Shallow Baffle Trim -		00000004404	0.050		000
Ö	696WB	6" TRIM, SHALLOW WHITE BAFFLE, WHITE TRIM	080083624164	0.653	6	300

ML56 LED Module





	CATALOG NUMBER	DESCRIPTION	UPC CODE	WEIGHT	CASE QTY	PALLET QTY NJ IL TX CA GA
	5"/6" LED Module 600	Series				
R	ML5606827	5" / 6" LED MODULE, UNV, 600 SERIES, 80CRI,	080083630967	1.615	6	288
- And	ML5606830	2700K 5" / 6" LED MODULE, UNV, 600 SERIES, 80CRI, 3000K	080083633265	1.541	6	288 • • • •
	ML5606835	5000K 5" / 6" LED MODULE, UNV, 600 SERIES, 80CRI, 3500K	080083630981	1.539	6	288 • • • • *
	ML5606840	5" / 6" LED MODULE, UNV, 600 SERIES, 80CRI, 4000K	080083631001	1.832	6	288
	ML5606927	5" / 6" LED MODULE, UNV, 600 SERIES, 90CRI, 2700K	080083631087	1.301	6	288
	ML5606930	5" / 6" LED MODULE, UNV, 600 SERIES, 90CRI, 3000K	080083626496	1.953	6	288
	ML5606935	5" / 6" LED MODULE, UNV, 600 SERIES, 90CRI, 3500K	080083631100	1.714	6	288
	ML5606940	5" / 6" LED MODULE, UNV, 600 SERIES, 90CRI, 4000K	080083631124	1.714	6	288
	5"/6" LED Module 900	Series				
	ML5609827	5" / 6" LED MODULE, UNV, 900 SERIES, 80CRI, 2700K	080083631025	1.92	6	288
	ML5609830	5" / 6" LED MODULE, UNV, 900 SERIES, 80CRI, 3000K	080083633289	1.93	6	288 • • • •
	ML5609835	5" / 6" LED MODULE, UNV, 900 SERIES, 80CRI, 3500K	080083631049	1.694	6	288 • • • •
	ML5609840	5" / 6" LED MODULE, UNV, 900 SERIES, 80CRI, 4000K	080083631063	1.913	6	288 • • • •
	ML5609927	5" / 6" LED MODULE, UNV, 900 SERIES, 90CRI, 2700K	080083631148	1.758	6	288
	ML5609930	5" / 6" LED MODULE, UNV, 900 SERIES, 90CRI, 3000K	080083626519	1.894	6	288 • • •
	ML5609935	5" / 6" LED MODULE, UNV, 900 SERIES, 90CRI, 3500K	080083631162	1.619	6	288 • • •
	ML5609940	5" / 6" LED MODULE, UNV, 900 SERIES, 90CRI, 4000K	080083631186	1.935	6	288
	5"/6" LED Module 120	0 Series				
	ML5612827	5" / 6" LED MODULE, UNV, 1200 SERIES, 80CRI, 2700K	080083654048	2.008	6	288 • • •
	ML5612830	5" / 6" LED MODULE, UNV, 1200 SERIES, 80CRI, 3000K	080083654666	1.945	6	288 • • • • •
	ML5612835	5" / 6" LED MODULE, UNV, 1200 SERIES, 80CRI, 3500K	080083654703	1.459	6	288 • • • •
	ML5612840	5" / 6" LED MODULE, UNV, 1200 SERIES, 80CRI, 4000K	080083654727	2.172	6	288 • • • •
	ML5612927	5" / 6" LED MODULE, UNV, 1200 SERIES, 90CRI, 2700K	080083654765	2.3	6	288 • • •
	ML5612930	5" / 6" LED MODULE, UNV, 1200 SERIES, 90CRI, 3000K	080083654789	2.3	6	288 • • •
	ML5612935	5" / 6" LED MODULE, UNV, 1200 SERIES, 90CRI, 3500K	080083654802	2.3	6	288 • • • •
	ML5612940	5" / 6" LED MODULE, UNV, 1200 SERIES, 90CRI, 4000K	080083654826	2.3	6	288 • • •
	5" LED Accessory - Th	RM590WH				
\bigcirc	TRM590WH	5" LED ACCESSORY - OVERSIZE TRIM RING	080083624225	0.183	12	1080
	6" LED Accessory - Th					
\mathbf{O}	TRM690WH	6" LED ACCESSORY - OVERSIZE TRIM RING	080083624249	0.353	12	1152 • • • • •
	6" LED Accessory					
	WW695SC	6" LED ACCESSORY - WALL WASH KICK REFLECTOR	080083633180	0.05	12	2520
	Clip Kit for ML56					
	ML56CLIP	6" FRICTION CLIP KIT FOR ML56 LED MODULES	080083624195	0.434	12	1200 • •
	★ Indicates ARRA E	Eligible Product Indicates EISA Compliant Pulse Start Products	Indicates Off the S	helf Product		
39		e the Cooper Lighting Stock Guide Terms and Conditions page. Pictures a not illustrate the exact skus listed. Product information is subject to change				
01/2017	categories and may	r not illustrate the exact skus listed. Product information is subject to change additional information and inventory details. Visit www.cooperlighting.cor	ye without notice. Consu	in ractory		Powering Business Worldwide

Please reference the Cooper Lighting Stock Guide Terms and Conditions page. Pictures are a representation of product categories and may not illustrate the exact skus listed. Product information is subject to change without notice. Consult factory representative for additional information and inventory details. Visit www.cooperlighting.com for more product information.

Powering Business Worldwide

	CATALOG NUMBER	DESCRIPTION	UPC CODE	WEIGHT	CASE QTY	PALLE QTY	r Nj II	. тх	CA	GA
	Beam Forming Reflect	or								
	BFR56NFL	ML56-1200 / PD6LED BEAM FORMING REFLECTOR - NARROW FLOOD	080083691876	0.216	6	2700	•			•
\bigcirc	Media Holder BFR56MH	ML56-1200 / PD6LED MEDIA HOLDER FOR BEAM FORMING REFLECTORS	080083691913	1	12	3024				•
	Soft Focus Len L345SF	ACCESSORY 3.45 IN SOFT FOCUS LENS FOR ML56-1200 SERIES LED MODULES	080083691937	1	1	2			•	•

RA4 LED Retrofit Module

6	Narrow Flood RA406927NFLWH RA406930NFLWH	4" RETROFIT ADJUSTABLE LED MODULE, 90CRI, 120V, 2700 K, NARROW FLOOD, WHITE 4" RETROFIT ADJUSTABLE LED MODULE, 90CRI, 120V, 3000 K, NARROW FLOOD, WHITE	080083693269 080083693283	1.483 1.71	6 6	384 • • • • ★ ● 384 • • • • ★ ●
8	Very Wide Flood RA406927WH RA406930WH	4" RETROFIT ADJUSTABLE LED MODULE, 90CRI, 120V, 2700 K, VERY WIDE FLOOD, WHITE 4" RETROFIT ADJUSTABLE LED MODULE, 90CRI, 120V, 3000 K, VERY WIDE FLOOD, WHITE	080083693184 080083693207	1.525 1.5	6 6	384 • • • • ★ 40+ 384 • • • • ★ 40+
RA56 LED	Retrofit Module					

0	Narrow Flood RA5606927NFLWH RA5606930NFLWH	5/6" RETROFIT ADJUSTABLE LED MODULE, 90CRI, 080083693306 120V, 2700 K, NARROW FLOOD, WHITE 5/6" RETROFIT ADJUSTABLE LED MODULE, 90CRI, 080083693320 120V, 3000 K, NARROW FLOOD, WHITE	1.71 2.024	6 6	192 • • • • • ★ Φ 192 • • • • • ★ Φ
6	Very Wide Flood RA5606927WH RA5606930WH	5/6" RETROFIT ADJUSTABLE LED MODULE, 90CRI, 080083693221 120V, 2700 K, VERY WIDE FLOOD, WHITE 5/6" RETROFIT ADJUSTABLE LED MODULE, 90CRI, 080083693245 120V, 3000 K, VERY WIDE FLOOD, WHITE	1.966 1.967	6 6	240 • • • • • * •

CASE PALLET

CATALOG

	NUMBER	DESCRIPTION	UPC CODE	WEIGHT	QTY	QTY	NJ	IL	ТΧ	CA	GA	
RL4 LED												
	4" LED Retrofit											
	RL460WH830PK	4" RETROFIT BAFFLE-TRIM LED MODULE, 120V, 80CRI, 3000 K, WHITE	080083669844	0.55	6	540	•	•	•	•	•	¢
	RL460WH835PK	4" RETROFIT BAFFLE-TRIM LED MODULE, 120V, 80CRI, 3500 K, WHITE	080083690794	1.132	6	450		•		•	•	¢
	RL460WH930PK	4" RETROFIT BAFFLE-TRIM LED MODULE, 120V, 90CRI, 3000 K, WHITE	080083690770	1.132	6	540				•	•	¢
	RL460WH935PK	4" RETROFIT BAFFLE-TRIM LED MODULE, 120V, 90CRI, 3500 K, WHITE	080083690817	1.132	6	450				•	•	¢
	RL460WH827PK	4" RETROFIT BAFFLE-TRIM LED MODULE, 80CRI, 120V, 2700 K, WHITE	080083669806	1.132	6	300	•	•	•	•	•	¢
	RL460WH927PK	4" RETROFIT BAFFLE-TRIM LED MODULE, 90CRI, 120V, 2700 K, WHITE	080083699445	0.4	6	540				•	•	¢
	RL460WH840PK	4" RETROFIT BAFFLE-TRIM LED MODULE, 120V, 80CRI, 4000 K, WHITE	080083711888	1.132	6	450		•		•	•	¢
	RL460WH940PK	4" RETROFIT BAFFLE-TRIM LED MODULE, 120V, 90CRI, 4000 K, WHITE	080083711925	1.132	6	360				•	•	¢
	Accessory											
-	RL4TRMSN	RL4 DESIGNER TRIM, SATIN NICKEL	080083728398	0.58	6	1260		•		•	•	¢]Þ
	RL4TRMWH	RL4 DESIGNER TRIM, WHITE (PAINTABLE)	080083728435	1	6	1280				•	•	¢]Þ
	RL4TRMTBZ	RL4 DESIGNER TRIM, TUSCAN BRONZE	080083728411	0.58	6	1280		٠		•	•	¢]Þ

RL56 LED



5"/6" LED Retrofit										
 RL560WH6827	5"/6" RETROFIT BAFFLE-TRIM LED MODULE, 120V, 80CRI, 2700 K, WHITE	080083642175	0.57	6	300	• • •	•	•		¢
RL560WH6935	5"/6" RETROFIT BAFFLE-TRIM LED MODULE, 120V, 90CRI, 3500 K, WHITE	080083690626	2	6	300		٠	•		¢
RL560WH6930	5"/6" RETROFIT BAFFLE-TRIM LED MODULE, 120V, 90CRI, 3000 K, WHITE	080083690602	0.9	6	300	• •	٠	•		¢
RL560WH6835	5"/6" RETROFIT BAFFLE-TRIM LED MODULE, 120V, 80CRI, 3500 K, WHITE	080083642199	2	6	300	• •	•	•		¢
RL560WH6830	5"/6" RETROFIT BAFFLE-TRIM LED MODULE, 120V, 80CRI, 3000 K, WHITE	080083682027	0.85	6	300	• • •	•	•		¢
RL560WH6927	5"/6" RETROFIT BAFFLE-TRIM LED MODULE, 120V, 90CRI, 2700 K, WHITE	080083699384	2	6	300	•	٠	•		¢
RL560WH6840	5"/6" RETROFIT BAFFLE-TRIM LED MODULE, 120V, 80CRI, 4000 K, WHITE	080083710805	2	6	300	• • •	•	•		¢
RL560WH6940	5"/6" RETROFIT BAFFLE-TRIM LED MODULE, 120V, 90CRI, 4000 K, WHITE	080083710843	2	6	240		•	•		¢
RL560WH9935	5"/6" RETROFIT BAFFLE-TRIM LED MODULE, 900 SERIES, 120V, 90CRI, 3500 K, WHITE	080083712557	2	6	300	•	•	•		¢
RL560WH9827	5"/6" RETROFIT BAFFLE-TRIM LED MODULE, 900 SERIES, 120V, 80CRI, 2700 K, WHITE	080083711635	2	6	240	•	•	•		¢
RL560WH9830	5"/6" RETROFIT BAFFLE-TRIM LED MODULE, 900 SERIES, 120V, 80CRI, 3000 K, WHITE	080083711659	2	6	240	•	•	•		¢
RL560WH9835	5"/6" RETROFIT BAFFLE-TRIM LED MODULE, 900 SERIES, 120V, 80CRI, 3500 K, WHITE	080083712472	2	6	288	•	٠	•	*	¢
RL560WH9940	5"/6" RETROFIT BAFFLE-TRIM LED MODULE, 900 SERIES, 120V, 90CRI, 4000 K, WHITE	080083712571	2	6	240	•	٠	•		¢
RL560WH9840	5"/6" RETROFIT BAFFLE-TRIM LED MODULE, 900 SERIES, 120V, 80CRI, 4000 K, WHITE	080083712496	2	6	240	•	٠	•		¢
RL560WH9927	5"/6" RETROFIT BAFFLE-TRIM LED MODULE, 900 SERIES, 120V, 90CRI, 2700 K, WHITE	080083712519	2	6	240	•	٠	•	*	¢
RL560WH9930	5"/6" RETROFIT BAFFLE-TRIM LED MODULE, 900 SERIES, 120V, 90CRI, 3000 K, WHITE	080083712533	2	6	192	•	•	•		¢
RL56 Designer Trim Sa	atin Nickel									
RL56TRMSN	RL56 DESIGNER TRIM, SATIN NICKEL	080083728459	0.97	6	720	•	•	•		¢
RL56TRMTBZ	RL56 DESIGNER TRIM, TUSCAN BRONZE	080083728671	0.97	6	720	•	•	•		¢
RL56TRMWH	RL56 DESIGNER TRIM, WHITE (PAINTABLE)	080083728695	0.28	6	720	•	•	•		¢



	*	ARRA Eligible EISA Compliant	$\oplus O\pi$ The	Snen	r i	
	CATALOG NUMBER	DESCRIPTION	UPC CODE	WEIGHT		PALLET QTY NJ IL TX CA GA
SLD4 LED						
	4" LED					
	SLD405827WH	4" SURFACE LED DOWNLIGHT, 120V, 80CRI,	080083697526	1.1	6	360 • • • •
	SLD405830WH	2700K, WHITE 4" SURFACE LED DOWNLIGHT, 120V, 80CRI, 3000K, WHITE	080083697564	1.1	6	630 • • • • • •
	SLD405830WHJB	4" SURFACE LED DOWNLIGHT, 120V, 80CRI, 3000K, WHITE, JUNCTION BOX MOUNT ONLY	080083705979	1	6	450 • • • • * 🐠
	SLD405835WH	4" SURFACE LED DOWNLIGHT, 120V, 80CRI, 3500K, WHITE	080083714025	1.1	6	360 • 🐠
	SLD405835WHJB	4" SURFACE LED DOWNLIGHT, 120V, 80CRI, 3500K, WHITE, JUNCTION BOX MOUNT ONLY	080083713868	1	6	360 • 🐠
	SLD405840WH	4" SURFACE LED DOWNLIGHT, 120V, 80CRI, 4000K, WHITE	080083714100	1.1	6	450 • • •
	SLD405840WHJB	4" SURFACE LED DOWNLIGHT, 120V, 80CRI, 4000K, WHITE, JUNCTION BOX MOUNT ONLY	080083713943	1.35	6	432 • 🕫
	SLD405927WH	4000K, WHITE, JOKE HOR BOX MOONT OKET 4" SURFACE LED DOWNLIGHT, 120V, 90CRI, 2700K, WHITE	080083706242	1.1	6	450 • • • •
	SLD405927WHJB	4" SURFACE LED DOWNLIGHT, 120V, 90CRI,	080083706174	1.35	6	360 • 🦸
	SLD405930WH	2700K, WHITE, JUNCTION BOX MOUNT ONLY 4" SURFACE LED DOWNLIGHT, 120V, 90CRI, 3000K, WHITE	080083697601	1.1	6	360 • • • • •
	SLD405930WHJB	4" SURFACE LED DOWNLIGHT, 120V, 90CRI, 3000K, WHITE, JUNCTION BOX MOUNT ONLY	080083706013	1	6	450 • • • •
	SLD405935WH	4" SURFACE LED DOWNLIGHT, 120V, 90CRI, 3500K, WHITE	080083714063	1.1	6	360 • 4
	SLD405935WHJB	4" SURFACE LED DOWNLIGHT, 120V, 90CRI, 3500K, WHITE, JUNCTION BOX MOUNT ONLY	080083713905	1	6	360 • •
	SLD405940WH	4" SURFACE LED DOWNLIGHT, 120V, 90CRI, 4000K, WHITE	080083714148	1.237	6	450
	SLD405940WHJB	4" SURFACE LED DOWNLIGHT, 120V, 90CRI, 4000K, WHITE, JUNCTION BOX MOUNT ONLY	080083713981	1	6	360 • 4
	SLD405827WHJB	4" SURFACE LED DOWNLIGHT, 120V, 80CRI, 2700K, WHITE, JUNCTION BOX MOUNT ONLY	080083706211	1	6	360 • 🐠
-	SLD4 Accessory F	Retrofit Hardware Kit				
	SLD4ACCKIT	4" SLD ACCESSORY RETROFIT HARDWARE KIT TORSION SPRINGS & SCREWBASE ADAPTER	- 080083705498	0.15	6	900
	SI D4 Accessory F	Replacement J-Box Bracket				
	SLD4 Accessory T	4" SLD ACCESSORY REPLACEMENT J-BOX BRACKET	080083705504	0.15	1	6 • 4
	SLD4 Accessory S	Surface Extender				
0	SLD4EXT	4" SLD ACCESSORY SURFACE EXTENDER	080083715671	0.7	6	480 • • • • 480
	SLD4 Accessory S	Surface Box Adapter				
O	SLD4RAD	4" SLD ACCESSORY ROUND & OCTAGON SURFACE BOX ADAPTER	080083715718	0.6	6	600
	Designer Trim Sat	in Nickel				
0	SLD4TRMSN	4" SLD DESIGNER TRIM, SATIN NICKEL	080083715299	1	6	1080 • • • •
	Designer Trim Wh	ite				
	SLD4TRMWH	4" SLD DESIGNER TRIM, WHITE (PAINTABLE)	080083724505	1	6	1080 • • • 🕫
O	SLD4TRMTBZ	4" SLD DESIGNER TRIM, TUSCAN BRONZE	080083715312	0.3	6	1080 • • • •

* Indicates ARRA Eligible Product 🔹 Indicates EISA Compliant Pulse Start Products 🔹 Indicates Off the Shelf Product



CATALOG NUMBER	DESCRIPTION	UPC CODE	WEIGHT		PALLET QTY NJ IL TX CA GA
6" FD					
SLD606830WH	6" SURFACE LED DOWNLIGHT, 120V, 80CRI, 3000K, WHITE	080083697588	1.8	6	300 • • • •
SLD606930WH	6" SURFACE LED DOWNLIGHT, 120V, 90CRI, 3000K, WHITE	080083697625	1.823	6	300 • • • • •
SLD606930WHJB	6" SURFACE LED DOWNLIGHT, 120V, 90CRI, 3000K, WHITE, JUNCTION BOX MOUNT ONLY	080083706037	1.6	6	300 • • • • * 🕸
SLD606830WHJB	6" SURFACE LED DOWNLIGHT, 120V, 80CRI, 3000K, WHITE, JUNCTION BOX MOUNT ONLY	080083705993	1.253	6	300 • • • • • •
SLD606827WH	6" SURFACE LED DOWNLIGHT, 120V, 80CRI, 2700K, WHITE	080083697540	1.8	6	300 • • • •
SLD606827WHJB	6" SURFACE LED DOWNLIGHT, 120V, 80CRI, 2700K, WHITE, JUNCTION BOX MOUNT ONLY	080083706051	1.6	6	300 • 🐠
SLD606835WH	6" SURFACE LED DOWNLIGHT, 120V, 80CRI, 3500K, WHITE	080083714049	1.8	6	300 • • • •
SLD606835WHJB	6" SURFACE LED DOWNLIGHT, 120V, 80CRI, 3500K, WHITE, JUNCTION BOX MOUNT ONLY	080083713882	1.6	6	300 • 🕸
SLD606840WH	6" SURFACE LED DOWNLIGHT, 120V, 80CRI, 4000K, WHITE	080083714124	1.8	6	300 • • • •
SLD606840WHJB	6" SURFACE LED DOWNLIGHT, 120V, 80CRI, 4000K, WHITE, JUNCTION BOX MOUNT ONLY	080083713967	1.6	6	240 • • • * 🐠
SLD606927WH	6" SURFACE LED DOWNLIGHT, 120V, 90CRI, 2700K. WHITE	080083706266	1.83	6	300 • • • * 🕸
SLD606927WHJB	6" SURFACE LED DOWNLIGHT, 120V, 90CRI,	080083706198	1.6	6	300 🛛 🔸 🕸
SLD606935WH	6" SURFACE LED DOWNLIGHT, 120V, 90CRI,	080083714087	1.823	6	300 🛛 🔸 🔹 🕸
SLD606935WHJB	6" SURFACE LED DOWNLIGHT, 120V, 90CRI,	080083713929	1.6	6	300 • 4
SLD606940WH	6" SURFACE LED DOWNLIGHT, 120V, 90CRI,	080083714162	1.823	6	300 • • • * 🕸
SLD606940WHJB	6" SURFACE LED DOWNLIGHT, 120V, 90CRI,	080083714001	1.6	6	300 🛛 🔸 🕸
SLD612827WH	6" SURFACE LED DOWNLIGHT, 120V, 80CRI,	080083714186	1.8	6	300 • • • •
SLD612827WHUNVJB	6" SURFACE LED DOWNLIGHT, 120V-277V, 80CRI,	080083724727	2	6	300 • • • * 🕸
SLD612830WH	6" SURFACE LED DOWNLIGHT, 120V, 80CRI,	080083714209	1.823	6	300 • • • * 🕸
SLD612830WHUNVJB	6" SURFACE LED DOWNLIGHT, 120V-277V, 80CRI,	080083724765	2	6	300 • • • * 🕸
SLD612835WH	6" SURFACE LED DOWNLIGHT, 120V, 80CRI,	080083714247	1.8	6	300 • • • * 🕸
SLD612835WHUNVJB	6" SURFACE LED DOWNLIGHT, 120V-277V, 80CRI,	080083724802	2	6	300 • • • * 🕸
SLD612840WH	6" SURFACE LED DOWNLIGHT, 120V, 80CRI,	080083714285	1.8	6	300 • • • •
SLD612840WHUNVJB	6" SURFACE LED DOWNLIGHT, 120V-277V, 80CRI,	080083724840	2	6	300 • • • * 🕸
SLD612927WH	6" SURFACE LED DOWNLIGHT, 120V, 90CRI,	080083715275	1.823	6	300 • • • •
SLD612927WHUNVJB	6" SURFACE LED DOWNLIGHT, 120V-277V, 90CRI,	080083724741	2	6	300 • • • •
SLD612930WH	6" SURFACE LED DOWNLIGHT, 120V, 90CRI,	080083714223	1.823	6	300 • • • * 🕸
SLD612930WHUNVJB	6" SURFACE LED DOWNLIGHT, 120V-277V, 90CRI,	080083724789	2	6	300 • • • •
SLD612935WH	6" SURFACE LED DOWNLIGHT, 120V, 90CRI,	080083714261	1.823	6	300 • • • •
SLD612935WHUNVJB	6" SURFACE LED DOWNLIGHT, 120V-277V, 90CRI,	080083724826	2	6	300 • • • * 🕸
SLD612940WH	6" SURFACE LED DOWNLIGHT, 120V, 90CRI,	080083713745	1.823	6	300 • • • * 🕸
	4000K, WHITE, 1200 SERIES 6" SURFACE LED DOWNLIGHT, 120V-277V, 90CRI,	080083724864	2	6	300 • • • •
	NUMBER 6" LED SLD606830WH SLD606930WHJB SLD606830WHJB SLD606830WHJB SLD606830WHJB SLD606832WHJB SLD606835WHJB SLD606835WHJB SLD606835WHJB SLD606835WHJB SLD606835WHJB SLD606835WHJB SLD606840WHJB SLD606927WHJB SLD606935WHJB SLD606935WHJB SLD606935WHJB SLD606935WHJB SLD606935WHJB SLD606935WHJB SLD612827WHUNVJB SLD612837WHUNVJB SLD612830WHUNVJB SLD612835WHUNVJB SLD612835WHUNVJB SLD612835WHUNVJB SLD612835WHUNVJB SLD612840WHUNVJB SLD612927WH SLD612930WHUNVJB SLD612830WHUNVJB SLD612930WHUNVJB SLD612930WHUNVJB SLD612930WHUNVJB SLD612930WHUNVJB SLD612930WHUNVJB SLD612935WHUNVJB	NUMBER DESCRIPTION 6" LED SUD606930WH 6" SURFACE LED DOWNLIGHT, 120V, 80CRI, 3000K, WHITE SLD606930WH 6" SURFACE LED DOWNLIGHT, 120V, 90CRI, 3000K, WHITE SLD606930WHJB 6" SURFACE LED DOWNLIGHT, 120V, 80CRI, 3000K, WHITE SLD606930WHJB 6" SURFACE LED DOWNLIGHT, 120V, 80CRI, 3000K, WHITE, JUNCTION BOX MOUNT ONLY SLD606827WH 6" SURFACE LED DOWNLIGHT, 120V, 80CRI, 2700K, WHITE, JUNCTION BOX MOUNT ONLY SLD606827WHJB 6" SURFACE LED DOWNLIGHT, 120V, 80CRI, 2700K, WHITE, JUNCTION BOX MOUNT ONLY SLD606835WH 6" SURFACE LED DOWNLIGHT, 120V, 80CRI, 3500K, WHITE, JUNCTION BOX MOUNT ONLY SLD606840WHJB 6" SURFACE LED DOWNLIGHT, 120V, 80CRI, 4000K, WHITE, JUNCTION BOX MOUNT ONLY SLD606840WHJB 6" SURFACE LED DOWNLIGHT, 120V, 80CRI, 2700K, WHITE, JUNCTION BOX MOUNT ONLY SLD606840WHJB 6" SURFACE LED DOWNLIGHT, 120V, 90CRI, 2700K, WHITE, JUNCTION BOX MOUNT ONLY SLD606927WH 6" SURFACE LED DOWNLIGHT, 120V, 90CRI, 2700K, WHITE, JUNCTION BOX MOUNT ONLY SLD606935WH 6" SURFACE LED DOWNLIGHT, 120V, 90CRI, 2700K, WHITE, JUNCTION BOX MOUNT ONLY SLD606935WH 6" SURFACE LED DOWNLIGHT, 120V, 90CRI, 2000K, WHITE, JUNCTION BOX MOUNT ONLY SLD606940WHJB 6" SURFACE LED DOWNLIGHT, 120V, 90CRI, 2000K, WHITE, 1200 SERIES SLD612830WH<	NUMBER DESCRIPTION UPC CODE 6" LED	NUMBER DESCRIPTION UPC CODE WEIGHT 6" LED	NUMBER DESCRIPTION UPC CODE WEIGHT GTY 6" LED



43

SLD6 Accessory Retrofit Hardware Kit SLD6ACCKIT

6" SLD ACCESSORY RETROFIT HARDWARE KIT - 080083705474 0.22 6 TORSION SPRINGS & SCREWBASE ADAPTER



0

Φ

🖈 Indicates ARRA Eligible Product 🛛 🕼 Indicates EISA Compliant Pulse Start Products 🛛 🐠 Indicates Off the Shelf Product

				onen			
	CATALOG NUMBER	DESCRIPTION	UPC CODE	WEIGHT	CASE QTY	PALLET QTY NJ IL TX CA GA	
		acement J-Box Bracket				~	
<u>a</u> tta	SLD6BRKT	6" SLD ACCESSORY REPLACEMENT J-BOX BRACKET	080083705481	0.13	1	4	4
	SLD6 Accessory Surfa	aca Extandar					
0	SLD6EXT	6" SLD ACCESSORY SURFACE EXTENDER	080083715695	1	6	288 • • •	٩
0	SLD6 Accessory Rour SLD6RAD	od and Octagon Surface Box Adapter 6" SLD ACCESSORY ROUND & OCTAGON SURFACE BOX ADAPTER	080083715732	1	6	288	\$
	SLD6 Accessory Squa	re Surface Box Adapter					
	SLD6SADPLT	4" SLD ACCESSORY SQUARE SURFACE BOX ADAPTER FOR USE W/ SLD6RAD	080083725960	1	6	1800	4
	Designer Trim Satin N	ickel					
0	SLD6TRMSN	6" SLD DESIGNER TRIM, SATIN NICKEL	080083715336	1	6	720 • • •	4
	Designer Trim Tuscan	Bronze					
0	SLD6TRMTBZ	6" SLD DESIGNER TRIM, TUSCAN BRONZE	080083715350	1	6	720 • • •	¢¢
	Designer Trim White						
0	SLD6TRMWH	6" SLD DESIGNER TRIM, WHITE (PAINTABLE)	080083724529	1	6	720 • • •	٩
6" GU24 H	ousing						
	•						
(2)	IC Air-Tite, GU24 H724ICAT	6" GU24 HOUSING, IC AIR-TITE, FOR GU24 SELF-	080083692996	2.4	6	120	
		BALLAST LAMPS					
	H724ICATL	6" GU24 HOUSING, IC AIR-TITE, GU24 CFL SELF- BALLAST LAMP INCLUDED	080083693474	2.79	6	120 • • *	
	IC Air-Tite Remodel, G	iU24					
	H724RICAT	6" GU24 REMODEL HOUSING, IC AIR-TITE, FOR	080083693016	1.71	6	120	
	H724RICATL	GU24 SELF-BALLAST LAMPS 6" GU24 REMODEL HOUSING, IC AIR-TITE, GU24 CFL SELF-BALLAST LAMP INCLUDED	080083693498	2.1	6	120	
6" H7 Chic	ago Plenum Hou	sina					
	_	Siliy					
	Non-IC						
No.	Н7ТСР	6" HOUSING NON-IC 120V LINE VOLTAGE CHICAGO PLENUM CONSTRUCTION	662400133032	4.81	6	1200	



	*	ARRA Eligible 👔 EISA Compliant	⊕ Off The	e Shell	•	
	CATALOG NUMBER	DESCRIPTION	UPC CODE	WEIGHT	CASE QTY	PALLET QTY NJ IL TX CA GA
6" Low V	oltage H7T & H7F	RT Retrofit Trim				
	Low Voltage Adjusta	able Spot - 30 Degree Tilt				
	1412P	6" TRIM LOW VOLTAGE ADJUSTABLE SPOT WITH TRANSFORMER WHITE TRIM WITH BLACK BAFFLE & 30 DEGREE TILT	H 662400606055	3.622	6	120 🛛 🕇 🕸
	1412W	6" TRIM LOW VOLTAGE ADJUSTABLE SPOT WITH TRANSFORMER WHITE TRIM WITH WHITE BAFFI & 30 DEGREE TILT		2.937	6	120 • * 🕸
	Low Voltage Slot Ap	erture - 30 Degree Tilt				
0	1450P	6" TRIM LOW VOLTAGE ADJUSTABLE SLOT APERTURE 30 DEGREE TILT WITH TRANSFORMER WHITE TRIM & SLOT	662400132363	4.108	1	175 🛛 • • 🔺 🕸
6" Slope	Ceiling Housing					
	IC and IC Air-Tite					
CA	H47ICAT	6" HOUSING SLOPE CEILING IC AIR-TITE 120V LINE VOLTAGE	662400302070	4.3	4	48 • • • • • *
	H47ICT	6" HOUSING SLOPE CEILING IC INCANDESCENT	662400133315	3.418	4	32 • • • • • • *
	Non-IC					
<u></u>	H47T	6" HOUSING SLOPE CEILING NON-IC 120V LINE VOLTAGE	662400133322	2.698	4	48
	Non-IC Air-Tite H645IC	6" HOUSING ALL-SLOPE CEILING IC AIR-TITE 120 LINE VOLTAGE	DV 662400501473	4.5	4	60 • • • • • *
HL6 Allsl	ope LED System					
	IC and IC Air-Tite					
	HL612ICAT	6" ALLSLOPE LED IC AIR-TITE HOUSING, 120V- 277V, DIMMABLE, FOR HLM69XX LIGHT ENGINES	080083716425 S	3.324	4	60 • • • • *
	Non-IC Air-Tite					
	HL618TAT	6" ALLSLOPE LED NON-IC AIR-TITE HOUSING, 120V-277V, DIMMABLE, FOR HLM69XX LIGHT ENGINES	080083716449	3.324	4	60 • • • *
Ô	HL6 LED Lenses HL6FL	6" ALLSLOPE LED ACCESSORY 40-DEGREE FLOOD LENS (1-INCLUDED WITH HLM69XX LIGH ENGINES)	080083716920 T	3.324	4	60
	HL6NFL	ENGINES) 6" ALLSLOPE LED ACCESSORY 25-DEGREE NARROW FLOOD LENS	080083716906	3.324	4	60
	HL6WFL	6" ALLSLOPE LED ACCESSORY 55-DEGREE WID FLOOD LENS	E 080083716944	3.324	4	60 • *



	HL6WFL	6" ALLSLOPE LED ACCESSORY 55-DEGREE WIDE FLOOD LENS	080083716944	3.324	4	60			•	*
	HL6LHRPK	6" ALLSLOPE LED ACCESSORY REPLACEMENT LENS HOLDER	080083725069	3.324	4	60			•	
>	HL6 LED Light Engines	3								
	HLM6927	6" ALLSLOPE LED LIGHT ENGINE, 90CRI, 2700K	080083716784	3.324	4	60	•	٠	•	*
	HLM6930	6" ALLSLOPE LED LIGHT ENGINE, 90CRI, 3000K	080083716807	3.324	4	60	•	•	٠	*
	HLM6935	6" ALLSLOPE LED LIGHT ENGINE, 90CRI, 3500K	080083716821	3.324	4	60	•	•	٠	*
	HLM6940	6" ALLSLOPE LED LIGHT ENGINE, 90CRI, 4000K	080083716845	3.324	4	60		•	•	*



	*	ARRA Eligible 🕞 EISA Compliant	$\oplus O\pi In$	e Snen	r	
	CATALOG NUMBER	DESCRIPTION	UPC CODE	WEIGHT	CASE QTY	PALLET QTY NJ IL TX CA GA
6" Slope C	eiling Trim (H	645, HL6 LED, H47 Housings)				
	Specular Reflector	r (H645 and HL6 LED Slope Housings)				
	455H	6" TRIM REFLECTOR TRIM FOR SLOPE CEILING WHITE TRIM WITH HAZE REFLECTOR	622697063719	0.642	6	360 • • * 🕸
	455SC	6" TRIM REFLECTOR TRIM FOR SLOPE CEILING WHITE TRIM WITH CLEAR SPECULAR REFLECTOR	662400679332	0.863	6	360 • • * 🕸
	455SN	6" TRIM REFLECTOR FOR SLOPE CEILING WHITE RING WITH SATIN NICKEL REFLECTOR	080083716869	0.863	6	360 🛛 🔸 🕸
	455TBZ	6" TRIM REFLECTOR FOR SLOPE CEILING WHITE RING WITH TUSCAN BRONZE REFLECTOR	080083716883	0.863	6	360 • • * 🕸
	Baffle - 456 (H645	and HL6 LED Slope Housings)				
	456P	6" TRIM BAFFLE TRIM FOR SLOPE CEILING WHITE TRIM WITH BLACK BAFFLE	662400676270	0.79	6	360 • • • • •
	456W	6" TRIM BAFFLE TRIM FOR SLOPE CEILING WHITE TRIM WITH WHITE BAFFLE	662400676287	0.65	6	360 • • • • • • * 🕸
	Baffle - 496 (H47 S	lope Housings)				
0	496W	6" TRIM BAFFLE WITH REFLECTOR - SLOPE CEILING TRIM WHITE TRIM WITH WHITE BAFFLE AND REFLECTOR	662400302803	1.363	4	144 • • • • •
	Baffle - 498 (H47 S	lope Housings)				
	498P	6" TRIM BAFFLE - SLOPE CEILING TRIM WHITE TRIM WITH BLACK COILEX BAFFLE	662400131717	1.05	4	160 • • • * 🕸
\sim	498W	6" TRIM BAFFLE - SLOPE CEILING TRIM WHITE TRIM WITH WHITE COILEX BAFFLE	662400167334	1.096	4	128 • • • • • * 🐠
8 1/2" Squ	are Housing					
	Non-IC					
A CONTRACTOR	H1T	8 1/2" HOUSING SQUARE NON-IC INCANDESCENT	662400132820	2.6	6	72 • • • *
8 1/2" Squ	are Trim					
	Albalite Lens	8 1/2" TRIM SQUARE ALBALITE LENS	662400130031	1.479	12	576 • • • • • •



10 1/2" Square Incandescent Housing

Non-IC					
H2T	10 1/2" HOUSING SQUARE NON-IC, INCANDESCENT	662400132844	1.639	6	72

8 1/2" TRIM SQUARE GLASS DROP DIFFUSER



662400130093 2.225 6 192

	CATALOG NUMBER	DESCRIPTION	UPC CODE	WEIGHT	CASE QTY		T NJ I	L T	(CA	GA	
10 1/2" Sq	uare Trim (H2 &	& M200)									
	Albalite Lens 20P	10 1/2" TRIM SQUARE ALBALITE LENS, WHITE TRIM	662400130192	2.247	9	576	ŀ		•	•	\$
	Drop Diffuser 21GP	10 1/2" TRIM SQUARE GLASS DROP DIFFUSER, WHITE TRIM	662400130222	2 4.015	6	216				• *	¢
	Fresnel Lens 23P	11 5/8" TRIM SQUARE FRESNEL LENS, WHITE TRIM	662400130253	3 2.92	12	480	·		•	*	\$

Step & Wall Lights

Step Light IC - No Jun	tion Box or Bar Hangers				
H2920ICT	STEP LIGHT, IC, INCANDESCENT, WITH LOUVER FACE PLATE, NO JUNCTION BOX OR BAR HANGERS	662400135531	2	1	300 • • • • *
Step Light IC - Junctio	n Box & Bar Hangers				
H2922ICT	STEP LIGHT, IC, INCANDESCENT, WITH LOUVER FACE PLATE, JUNCTION BOX & BAR HANGERS	623961644283	4.155	1	120
Brick / Aisle Light with	Flat Lens				
H2925TW	BRICK/AISLE LIGHT WITH FLAT LENS, INCANDESCENT, WET LOCATION LISTED	662400135593	2.283	6	240
Brick / Aisle Light with	Shade				
H2926TW	BRICK/AISLE LIGHT WITH SHADE, INCANDESCENT, WET LOCATION LISTED	662400135616	2.2	6	240

	CATALOG					PALLET
	NUMBER	DESCRIPTION	UPC CODE	WEIGHT	QTY	QTY NJ IL TX CA GA
ccessor	ries					
	LED Acccessory - Sci	ewbase Adapter				
	HE26LED24PK	E26 MEDIUM SCREWBASE TO T24 LED ADAPTER, BULK PACK 24PCS.	080083582440	2.5	24	1728 🛛 🔹 🖈 🕸
	Bar Hanger					
	нв224	ACCESSORY FLAT STEEL BAR HANGERS	662400136156	0.64	100	3000
	Socket Extender					
	H1999	ACCESSORY SCREW-BASE SOCKET EXTENDER	662400134558	0.237	6	768
	Transformer - 300VA					
	H277	STEPDOWN TRANSFORMER, 277V TO 120V, 300VA	662400133476	3.416	1	210 • • • • • *
	Oversize Trim Ring					
\bigcirc	OT400P	OVERSIZED WHITE METAL TRIM RING. MAY BE USED BEHIND HALO ML7 LED AND ALL-PRO RL7 LED TRIM RINGS.	662400136507	0.46	12	2700 • • • • • • *
-	OT403P	OVERSIZED WHITE PLASTIC TRIM RING. FOR USE WHEN CEILING OPENING IS CUT TOO LARGE.	662400136514	0.226	12	1200 • • • • • *
	OT460P	OVERSIZED WHITE METAL TRIM RING COMPATIBLE WITH 466, 468 AND 480 TRIMS.	662400136538	0.615	12	864 • • *
	OT500P	OVERSIZE TRIM RING FOR STRAIGHT PRECISION SIDED H5 FAMILY TRIM	623961651830	0.261	12	1080 • •
	OT999P	OVERSIZE TRIM RING	662400163572	0.17	24	3000 • • • • *
	Replacement Coil Spr	ings				
HALO	RS7H	REPLACEMENT COIL SPRINGS FOR USE WITH TRIMS - BLISTER PACK OF 4	662400610182	0.05	6	4320
	Trim Ring					
	TRM6MB	TRIM RING, 6" METAL, MATTE BLACK	662400149163	0.203	1	175 🛛 🔹 🔹 🖘



 Trim Ring
 TRIM RING, 6" METAL, MATTE BLACK
 662400149163
 0.203
 1
 175
 •
 •
 •
 •
 •
 •
 •
 •
 •
 •
 •
 •
 •
 •
 •
 •
 •
 •
 •
 •
 •
 •
 •
 •
 •
 •
 •
 •
 •
 •
 •
 •
 •
 •
 •
 •
 •
 •
 •
 •
 •
 •
 •
 •
 •
 •
 •
 •
 •
 •
 •
 •
 •
 •
 •
 •
 •
 •
 •
 •
 •
 •
 •
 •
 •
 •
 •
 •
 •
 •
 •
 •
 •
 •
 •
 •
 •
 •
 •
 •
 •
 •
 •
 •
 •
 •
 •
 •
 •
 •
 •
 •
 •
 •
 •
 •
 •
 •
 •
 •
 •
 •
 •
 •
 •
 •
 •
 •
 •
 •</t



CATALOG NUMBER

DESCRIPTION

CASE PALLET UPC CODE WEIGHT QTY QTY NJ IL TX CA GA

Halo Track and Surface

LED Luminaire

HU10 Undercabinet

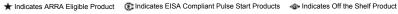
LED Undercabinet - H	U10						
 HU1009D927MB	HALO HU10 LED UNDERCABINET 9" FIXTURE, 2700K, BLACK	080083692811	1.5	10	1120	•	¢
HU1009D927P	HALO HU10 LED UNDERCABINET 9" FIXTURE, 2700K, WHITE	080083692798	1.5	10	11202	•	¢
HU1009D930MB	HALO HU10 LED UNDERCABINET 9" FIXTURE, 3000K, BLACK	080083692828	1.5	10	1120	•	¢
HU1009D930P	HALO HU10 LED UNDERCABINET 9" FIXTURE, 3000K, WHITE	080083692804	1.5	10	1120	•	¢
HU1009D940MB	HALO HU10 LED UNDERCABINET 9" FIXTURE, 4000K, BLACK	080083724697	1.5	10	1120	•	¢
HU1009D940P	HALO HU10 LED UNDERCABINET 9" FIXTURE, 4000K, WHITE	080083724703	1.5	10	1120	•	4
HU1018D927MB	HALO HU10 LED UNDERCABINET 18" FIXTURE, 2700K, BLACK	080083694198	2	80	560	•	¢
HU1018D927P	HALO HU10 LED UNDERCABINET 18" FIXTURE, 2700K, WHITE	080083694174	2	80	560	•	4
HU1018D930MB	HALO HU10 LED UNDERCABINET 18" FIXTURE, 3000K, BLACK	080083694204	2	10	560	•	4
HU1018D930P	HALO HU10 LED UNDERCABINET 18" FIXTURE, 3000K, WHITE	080083694181	2	10	560	•	4
HU1018D940MB	HALO HU10 LED UNDERCABINET 18" FIXTURE, 4000K, BLACK	080083724673	2	10	560	•	4
HU1018D940P	HALO HU10 LED UNDERCABINET 18" FIXTURE, 4000K, WHITE	080083724680	2	10	560	•	4
HU1024D927MB	HALO HU10 LED UNDERCABINET 24" FIXTURE, 2700K, BLACK	080083694235	3	80	560	•	4
HU1024D927P	HALO HU10 LED UNDERCABINET 24" FIXTURE, 2700K, WHITE	080083694211	3	10	560	•	4
HU1024D930MB	HALO HU10 LED UNDERCABINET 24" FIXTURE, 3000K, BLACK	080083694242	3	10	560	•	4
HU1024D930P	HALO HU10 LED UNDERCABINET 24" FIXTURE, 3000K, WHITE	080083694228	2.75	10	560	•	4
HU1024D940MB	HALO HU10 LED UNDERCABINET 24" FIXTURE, 4000K, BLACK	080083724659	3	10	560	•	4
HU1024D940P	HALO HU10 LED UNDERCABINET 24" FIXTURE, 4000K, WHITE	080083724666	3	10	560	•	4
HU1036D927MB	HALO HU10 LED UNDERCABINET 36" FIXTURE, 2700K, BLACK	080083694273	4	4	192	•	¢
HU1036D927P	HALO HU10 LED UNDERCABINET 36" FIXTURE, 2700K, WHITE	080083694259	4	4	192	•	¢
HU1036D930MB	HALO HU10 LED UNDERCABINET 36" FIXTURE, 3000K, BLACK	080083694280	4	4	192	•	4
HU1036D930P	HALO HU10 LED UNDERCABINET 36" FIXTURE, 3000K, WHITE	080083694266	4	4	192	•	4
HU1036D940MB	HALO HU10 LED UNDERCABINET 36" FIXTURE, 4000K, BLACK	080083724635	4	4	192	••	4
HU1036D940P	HALO HU10 LED UNDERCABINET 36" FIXTURE, 4000K, WHITE	080083724642	4	4	192	•	4
HU1048D927MB	HALO HU10 LED UNDERCABINET 48" FIXTURE, 2700K, BLACK	080083694310	5	4	192	•	4
HU1048D927P	HALO HU10 LED UNDERCABINET 48" FIXTURE, 2700K, WHITE	080083694297	5	4	192	•	¢
HU1048D930MB	HALO HU10 LED UNDERCABINET 48" FIXTURE, 3000K, BLACK	080083694327	5	4	192	•	¢
HU1048D930P	HALO HU10 LED UNDERCABINET 48" FIXTURE, 3000K, WHITE	080083694303	5	4	192	•	¢
HU1048D940P	HALO HU10 LED UNDERCABINET 48" FIXTURE, 4000K, WHITE	080083724628	5	4	192	•	4



HU10 Undercabinet Accessories LED Undercabinet Accessories HU10 Hu101MB HALO HU10 LED UNDERCABINET 3 IN DAISEY CHAIN CONNECTOR MATTE BLACK 080083641666 0.035 200 1920 • • • • • HU101P HALO HU10 LED UNDERCABINET 3 IN DAISEY CHAIN CONNECTOR WHITE 080083641659 0.076 200 15000 • • • • • HU102MB HALO HU10 LED UNDERCABINET 6 IN DAISEY CHAIN CONNECTOR WHITE 080083641673 0.465 200 12000 • • • • • • HU102P HALO HU10 LED UNDERCABINET 24 IN DAISEY CHAIN CONNECTOR WHITE 080083641673 0.465 200 12000 • • • • • • HU103MB HALO HU10 LED UNDERCABINET 24 IN DAISEY CHAIN CONNECTOR WHITE 080083641703 0.118 100 7200 • • • • • • HU103P HALO HU10 LED UNDERCABINET 24 IN DAISEY CHAIN CONNECTOR WHITE 080083641703 0.118 100 7200 • • • • • • HU103P HALO HU10 LED UNDERCABINET 120 IN DAISEY CHAIN CONNECTOR WHITE 080083641727 0.438 1 2 • • • • HU104P HALO HU10 L	NUMBER	DESCRIPTION	UPC CODE	WEIGHT	QTY	QTY		IL	тх с	CA GA	
Hu101MBHALO HU10 LED UNDERCABINET 3 IN DAISEY CHAIN CONNECTOR MATTE BLACK0800836416660.03520019200•••HU101PHALO HU10 LED UNDERCABINET 3 IN DAISEY CHAIN CONNECTOR WHITE0800836416690.07620015000•••••HU102MBHALO HU10 LED UNDERCABINET 6 IN DAISEY CHAIN CONNECTOR MATTE BLACK0800836416800.04320024000••	abinet Accessorie	5									
CHAIN CONNECTOR MATTE BLACK 080083641659 0.076 200 15000 • • • • • • HU101P HALO HU10 LED UNDERCABINET 3 IN DAISEY 080083641659 0.076 200 15000 • • • • • • HU102MB HALO HU10 LED UNDERCABINET 6 IN DAISEY 080083641680 0.043 200 24000 • • • • • • HU102P HALO HU10 LED UNDERCABINET 6 IN DAISEY 080083641673 0.465 200 12000 • • • • • • HU103P HALO HU10 LED UNDERCABINET 6 IN DAISEY 080083641673 0.465 200 12000 • • • • • • HU103P HALO HU10 LED UNDERCABINET 24 IN DAISEY 080083641673 0.118 100 7200 • • • • • HU103P HALO HU10 LED UNDERCABINET 24 IN DAISEY 080083641697 0.14 100 6000 • • • • HU103P HALO HU10 LED UNDERCABINET 120 IN DAISEY 080083641707 0.438 1 2 • • • HU104P HALO HU10 LED UNDERCABINET 120 IN DAISEY 080083641710 0.544 25 3000 • • • • HU104P HALO HU10 LED UNDERCABINET 150 IN DAISEY 080083641642 2.344 50 2100 • •	LED Undercabinet	ccessories- HU10									
HU102MBHALO HU10 LED UNDERCABINET 6 IN DAISEY CHAIN CONNECTOR WHITE080083641680 0.0430.04320024000•••	HU101MB		080083641666	6 0.035	200	19200		•	• •	•	4
CHAIN CONNECTOR MATTE BLACK0800836416730.46520012000••••HU102PHALO HU10 LED UNDERCABINET 6 IN DAISEY CHAIN CONNECTOR WHITE0800836416730.46520012000•• <td>HU101P</td> <td></td> <td>080083641659</td> <td>0.076</td> <td>200</td> <td>15000</td> <td>•</td> <td>•</td> <td>• •</td> <td>•</td> <td>4</td>	HU101P		080083641659	0.076	200	15000	•	•	• •	•	4
CHAIN CONNECTOR WHITE0800836417030.1181007200••••HU103MBHALO HU10 LED UNDERCABINET 24 IN DAISEY CHAIN CONNECTOR MATTE BLACK0800836417030.1181007200•• <td>HU102MB</td> <td></td> <td>080083641680</td> <td>0.043</td> <td>200</td> <td>24000</td> <td>•</td> <td>•</td> <td>•</td> <td>•</td> <td>ৰ</td>	HU102MB		080083641680	0.043	200	24000	•	•	•	•	ৰ
CHAIN CONNECTOR MATTE BLACK0800836416970.141006000•• <td>HU102P</td> <td></td> <td>080083641673</td> <td>0.465</td> <td>200</td> <td>12000</td> <td>•</td> <td>•</td> <td>•</td> <td>•</td> <td>4</td>	HU102P		080083641673	0.465	200	12000	•	•	•	•	4
CHAIN CONNECTOR WHITE0800836417270.43812•HU104MBHALO HU10 LED UNDERCABINET 120 IN DAISEY CHAIN CONNECTOR MATTE BLACK0800836417270.43812••HU104PHALO HU10 LED UNDERCABINET 120 IN DAISEY CHAIN CONNECTOR WHITE0800836417100.544253000••••••HU105MBHALO HU10 LED UNDERCABINET 48 IN POWER CORD MATTE BLACK0800836416422.344502100••• <td>HU103MB</td> <td></td> <td>080083641703</td> <td>3 0.118</td> <td>100</td> <td>7200</td> <td>•</td> <td>•</td> <td>•</td> <td>•</td> <td>4</td>	HU103MB		080083641703	3 0.118	100	7200	•	•	•	•	4
HU104MBHALO HU10 LED UNDERCABINET 120 IN DAISEY CHAIN CONNECTOR MATTE BLACK0800836417270.43812••HU104PHALO HU10 LED UNDERCABINET 120 IN DAISEY CHAIN CONNECTOR WHITE0800836417100.544253000••	HU103P		080083641697	0.14	100	6000	•	•	•	•	ৰ্থ
HU104PHALO HU10 LED UNDERCABINET 120 IN DAISEY CHAIN CONNECTOR WHITE0800836417100.544253000••••HU105MBHALO HU10 LED UNDERCABINET 48 IN POWER CORD MATTE BLACK0800836416422.344502100••• <td< td=""><td>HU104MB</td><td>HALO HU10 LED UNDERCABINET 120 IN DAISEY</td><td>080083641727</td><td>0.438</td><td>1</td><td>2</td><td></td><td></td><td>•</td><td>•</td><td>4</td></td<>	HU104MB	HALO HU10 LED UNDERCABINET 120 IN DAISEY	080083641727	0.438	1	2			•	•	4
HU105MBHALO HU10 LED UNDERCABINET 48 IN POWER CORD MATTE BLACK0800836416422.344502100•••••HU107MBHALO HU10 LED UNDERCABINET 1.5 IN DAISEY CHAIN CONNECTOR MATTE BLACK0800836417410.0225032000••	HU104P		080083641710	0.544	25	3000	•	•	•	•	4
HU107MB HALO HU10 LED UNDERCABINET 1.5 IN DAISEY CHAIN CONNECTOR MATTE BLACK 0.02 250 32000 •	HU105MB	HALO HU10 LED UNDERCABINET 48 IN POWER	080083641642	2 2.344	50	2100	•	•	•	•	4
HU107P HALO HU10 LED UNDERCABINET 1.5 IN DAISEY 080083641734 0.071 250 15000 •	HU107MB	HALO HU10 LED UNDERCABINET 1.5 IN DAISEY	080083641741	0.02	250	32000	•	•	•	•	4
	HU107P	HALO HU10 LED UNDERCABINET 1.5 IN DAISEY	080083641734	4 0.071	250	15000	•	•	•	•	4
	HU1010MB	HALO HU10 LED UNDERCABINET 12" DAISEY CHAIN CONNECTOR MATTE BLACK	080083694389	9 1	10	360				•	4
HU1010P HALO HU10 LED UNDERCABINET 12" DAISEY 080083694372 0.07 200 6000	HU1010P		080083694372	2 0.07	200	6000				•	4
HU1011MB HALO HU10 LED UNDERCABINET 18" DAISEY 080083694402 1 4 216	HU1011MB	HALO HU10 LED UNDERCABINET 18" DAISEY	080083694402	2 1	4	216				•	4
HU1011P HALO HU10 LED UNDERCABINET 18" DAISEY 080083694396 1 10 1300 CHAIN CONNECTOR WHITE	HU1011P	HALO HU10 LED UNDERCABINET 18" DAISEY	080083694396	6 1	10	1300				•	4
HU109MB HALO HU10 LED UNDERCABINET SPLICE BOX, LO 080083694365 1 10 200	HU109MB	HALO HU10 LED UNDERCABINET SPLICE BOX, LO	D 080083694365	5 1	10	200				•	4
HU109P HALO HU10 LED UNDERCABINET SPLICE BOX, LO 080083694358 0.4 10 2400 -PRO. WHITE	HU109P	HALO HU10 LED UNDERCABINET SPLICE BOX, LO	D 080083694358	3 0.4	10	2400				•	4
HU10MSMB HALO HU10 LED UNDERCABINET MASTER 080083694341 1 2 120	HU10MSMB	HALO HU10 LED UNDERCABINET MASTER	080083694341	1 1	2	120				•	4
HU10MSP HALO HU10 LED UNDERCABINET MASTER 080083694334 0.35 10 2700 SWITCH, WHITE	HU10MSP	HALO HU10 LED UNDERCABINET MASTER	080083694334	4 0.35	10	2700				•	4
J20 Undercabinet	cabinet	······									

LED Undercabinet - HU20 HALO HU20 LED UNDERCABINET TRACK, 12" HU2012MB 240 • * 080083633661 0.563 36 MATTE BLACK 0 0 HALO HU20 LED UNDERCABINET TRACK, 12" HU2012P 080083633647 1 36 240 WHITE HALO HU20 LED UNDERCABINET TRACK, 18" HU2018MB 080083633708 1 36 240 MATTE BLACK HU2018P HALO HU20 LED UNDERCABINET TRACK, 18" 080083633685 36 240 1 WHITE HALO HU20 LED UNDERCABINET LINEAR HU201MB 080083633869 1 10 480 CONNECTOR MATTE BLACK HALO HU20 LED UNDERCABINET TRACK, 24" HU2024MB 080083633746 1 0 9 9 36 240 * MATTE BLACK HU202MB HALO HU20 LED UNDERCABINET 6" CONNECTOR 080083633906 1 10 480 MATTE BLACK HALO HU20 LED UNDERCABINET 6" CONNECTOR HU202P 080083633883 10 480 1 WHITE HU203MB HALO HU20 LED UNDERCABINET 24" 080083633944 1 10 480 CONNECTOR MATTE BLACK HALO HU20 LED UNDERCABINET 24" HU203P 080083633920 1 10 480 CONNECTOR WHITE HU204MB HALO HU20 LED UNDERCABINET 120" 080083633982 1 5 240 CONNECTOR MATTE BLACK HU204P HALO HU20 LED UNDERCABINET 120" 080083633968 1 5 240 * CONNECTOR WHITE HU20C45MB HALO HU20 LED UNDERCAB 45W AC POWER 080083633821 0.7 4 60 SUPPLY MATTE BLACK HU20C45P HALO HU20 LED UNDERCAB 45W AC POWER 080083633807 1 4 256 SUPPLY WHITE HALO HU20 UNDERCABINET LED PUCK, 3000K, HU20P830MB 080083633784 20 1280 1 * MATTE BLACK HU20P830P HALO HU20 UNDERCABINET LED PUCK, 3000K, 080083633760 0.086 160 5760 • • * WHITE

Power - Trac Luminaire





	CATALOG NUMBER	DESCRIPTION	UPC CODE	WEIGHT	CASE QTY	PALLET QTY NJ IL TX CA GA
niversal						
	Symmetrical Universal L1701MBX	Lampholder - L1701MBX SYMMETRICAL UNIVERSAL LAMPHOLDER, MATTE BLACK , PAR16, PAR20	662400300021	0.521	6	2000
	Symmetrical Universal	Lampholder - L1701PX SYMMETRICAL UNIVERSAL LAMPHOLDER, WHITE, PAR16, PAR20	662400300014	0.5	6	528 • • • *
	Asymmetrical Universa	I Lampholder - L1702 ASYMMETRICAL UNIVERSAL LAMPHOLDER, WHITE, PAR16, PAR20, PAR30, PAR38	662400300038	0.505	6	750 • • • *
	Universal Lampholder	- L1735 UNIVERSAL LAMPHOLDER, MATTE BLACK, PAR16	, 662400144069	1	6	600
The	L1735PX	PAR20, PAR30, PAR38 UNIVERSAL LAMPHOLDER, WHITE, PAR16, PAR20 PAR30, PAR38	, 662400144076	0.878	6	600
P	Universal Lampholder	• L4009 UNIVERSAL LAMPHOLDER, MATTE BLACK, R40, PAR16, PAR20, PAR30, PAR38	662400160960	0.66	6	840
-	L4009PX	UNIVERSAL LAMPHOLDER, WHI TE 50-300W	662400160977	0.8	6	864
D	Universal Lampholder	• L700 UNIVERSAL LAMPHOLDER, 6", WHITE, R, PAR38	662400137887	1.01	12	720
	Universal Lampholder					
	L702MBX L702PX	UNIVERSAL LAMPHOLDER, 3", MATTE BLACK, R, PAR16, PAR20, PAR30L, PAR38 UNIVERSAL LAMPHOLDER, 3", WHITE, R, PAR16,	662400164333 662400164326		24 24	
N.		PAR20, PAR30L, PAR38				
-	Universal Lampholder	• L703 UNIVERSAL LAMPHOLDER, 2.4", MATTE BLACK, R	662400301394	0.633	24	648 • • • • •
	L703PX	PAR16, PAR20, PAR30L, PAR38 UNIVERSAL LAMPHOLDER, 2.4", WHITE, R, PAR16, PAR20, PAR30L, PAR38			24	576 • • • • •
achetta						
	Bachetta Gimbal Ring -	L3703				
	L3703PX	BACHETTA GIMBAL RING, WHITE, PAR30	662400149248	1.513	72	288
ommercial	Applications					
	Para Trac Electronic W		000/00000000000000000000000000000000000			100
Here	L3218EP	PARA TRAC ELECTRONIC COMPACT FLUORESCENT WALL WASH, WHITE, F18BX	662400603566	4.105	1	108 🛛 🔸 🔤 🛧



	CATALOG	÷.			CASE	PALLET
Design all seeks	NUMBER	DESCRIPTION	UPC CODE	WEIGHT	QTY	QTY NJ IL TX CA GA
Roundback						
	Roundback Cylinder - L1543PX	L1543 ROUNDBACK CYLINDER, BLACK BAFFLE, WHITE, R40, PAR38	662400143185	1.93	6	192
	Roundback Cylinder -	L741, L743, L746, L747				
	L741MBX	ROUNDBACK CYLINDER, MATTE BLACK, BR30, R30, PAR30, BR25, A19	662400139010	1	6	252 • • •
	L741PX	ROUNDBACK CYLINDER, WHITE, BR30, R30, PAR30, BR25, A19 ROUNDBACK CYLINDER, MATTE BLACK, R20,	662400139027	1.328	6	324
	L743MBX	PAR20, A19	662400139058	0.92	6	378
	L743PX	ROUNDBACK CYLINDER, WHITE, R20, PAR20, A19	662400139065		6	378 • • •
	L746MBX	ROUNDBACK CYLINDER, BLACK BAFFLE, MATTE BLACK, BR30, R30, PAR30, BR25, A19	662400139096	1.2	6	324
	L746PX	ROUNDBACK CYLINDER, BLACK BAFFLE, WHITE, BR30, R30, PAR30, BR25, A19	662400139102	1.483	6	252 • • •
	L747PX	ROUNDBACK CYLINDER, BLACK BAFFLE, WHITE, R20, PAR20, A19	662400139140	1.2	6	378
	Roundback Cylinder -	L855				
	L855PX	ROUNDBACK CYLINDER, WHITE, PAR38	662400140757	1.21	6	216
Continental	Cylinder					
	Continental Cylinder Y	′oke - L704				
	L704MBX	CONTINENTAL CYLINDER, YOKE, MATTE BLACK, R40, PAR38	662400137917	2.2	6	126 •
	L704PX	CONTINENTAL CYLINDER, YOKE, WHITE, R40, PAR38	662400137931	2.254	6	144
100	Continental Cylinder -	L730				
	L730MBX	CONTINENTAL CYLINDER, MATTE BLACK, BR30, R30, PAR30, A19, BR25	662400138358	0.915	6	288
	L730PX	CONTINENTAL CYLINDER, WHITE, BR30, R30, PAR30, A19, BR25	662400138372	1	6	384 • • • • •
	Continental Cylinder -	1734				
Ū.	L734MBX	CONTINENTAL CYLINDER, BLACK BAFFLE, MATTE	662400138815	1.697	6	126
	L734PX	BLACK, R40, PAR38 CONTINENTAL CYLINDER, BLACK BAFFLE, WHITE, R40, PAR38	662400138839	2.319	6	144
		-,				
	Continental Cylinder -	L735				
	L735MBX	CONTINENTAL CYLINDER, MATTE BLACK, R20, PAR20, A19	662400138853	0.988	6	432
	Continental Ordinal-	1 726				
	Continental Cylinder - L736MBX	CONTINENTAL CYLINDER, BLACK BAFFLE, MATTE	662400138891	1.25	6	252
	L736PX	BLACK, BR30, R30, PAR30, A19, BR25 CONTINENTAL CYLINDER, BLACK BAFFLE, WHITE,	662400138907	1.29	6	2400
		BR30, R30, PAR30, A19, BR25			-	
	Continental Cylinder -	L737				
I.	L737MBX	CONTINENTAL CYLINDER, BLACK BAFFLE, MATTE	662400138945	0.782	6	486 • •
	L737PX	BLACK, R20, PAR20, A19 CONTINENTAL CYLINDER, BLACK BAFFLE, WHITE,	662400138952	0.647	6	432
		R20, PAR20, A19				



	CATALOG NUMBER	DESCRIPTION	UPC CODE	WEIGHT	CASE QTY	PALLET QTY NJ IL TX CA GA
atback						
-	Flatback Cylinder - L1	763				
	L1763MBX	LOW VOLTAGE, FLATBACK CYLINDER, MAGNETIC	662400144564	3.52	6	480 • *
	L1763PX	TRANSFORMER, MATTE BLACK, MR16 LOW VOLTAGE, FLATBACK CYLINDER, MAGNETIC	662400144588	3.5	6	288
0		TRANSFORMER, WHITE, MR16		0.0	Ū	
	Flatback Cylinder - L7	761				
	L761PX	FLATBACK CYLINDER, BLACK BAFFLE, WHITE, R16, PAR16	662400139348	0.8	6	360
	Flatback Cylinder - L7	763				
	L763MBX	FLATBACK CYLINDER, BLACK BAFFLE, MATTE	662400139690	1.255	4	192
		BLACK, BR30, R30, PAR30, BR25				
	L763PX	FLATBACK CYLINDER, BLACK BAFFLE, WHITE, BR30, R30, PAR30, BR25	662400139720	1.646	4	192 • • • *
	Flatback Cylinder - L7	64				
	L764MBX	FLATBACK CYLINDER, BLACK BAFFLE, MATTE	662400139805	1.962	6	192 • *
	L764PX	BLACK, R40, PAR38 FLATBACK CYLINDER, BLACK BAFFLE, WHITE,	662400139836	2,303	6	192
		R40, PAR38		2.000	Ū	
imbal Rin	g					
	Gimbal Ring - L1730					
	L1730MBX	GIMBAL RING, MATTE BLACK, PAR30	662400144014		6	2400
	L1730PX	GIMBAL RING, WHITE, PAR30	662400144038	0.735	6	576 • • • • • •
	Front Loading Gimba	l Ring - L1731				
4	L1731MB	FRONT LOADING GIMBAL RING, MATTE BLACK, PAR30	662400687696	0.01	6	252
	Gimbal Ring - L1738					
\sim	L1738MBX	GIMBAL RING, MATTE BLACK, PAR38	662400144151	1.11	6	480 • •
	L1738PX	GIMBAL RING, WHITE, PAR38	662400144175	1.12	6	480 • • • •
	Front Loading Gimba					
	L1739PX	FRONT LOADING GIMBAL RING, WHITE, PAR38	662400318774	1.575	4	256
-	Low Voltage Gimbal F	-				
	L2716MB	LOW VOLTAGE GIMBAL RING, MATTE BLACK, MR16	662400145325	0.343	48	1152
710	L2716P	LOW VOLTAGE GIMBAL RING, WHITE, MR16	662400145332	0.337	48	1440 • • • • •
<u> </u>						
% ?)	Low Voltage Gimbal F	Rina - L2717				
3 9)	Low Voltage Gimbal F	LOW VOLTAGE GIMBAL RING, ELECTRONIC	662400145394	0.768	48	1152 • • •
	-		662400145394 662400145417		48 12	1152 • • • •



	CATALOG NUMBER	DESCRIPTION	UPC CODE	WEIGHT	CASE QTY	PALLET QTY NJ IL TX CA GA
Micro Style						
0	Low Voltage Lamphold	der - L2701 LOW VOLTAGE LAMPHOLDER, PERFORATED SHADE, WHITE, MR16	662400615552	0.6	48	576
	Low Voltage Lampholo	der - L2702				
	L2702MB	LOW VOLTAGE LAMPHOLDER, PERFORATED SHADE, ELECTRONIC TRANSFORMER, MATTE BLACK, MR16	662400615583		6	384
0	L2702P	LOW VOLTAGE LAMPHOLDER, PERFORATED SHADE, ELECTRONIC TRANSFORMER, WHITE, MR16	662400615576	1.043	6	576
	Low Voltage Micro Sty					(00
	L2770MBX	LOW VOLTAGE MICRO STYLE, ELECTRONIC TRANSFORMER, MATTE BLACK, MR16	662400145738	0.918	6	192 • • *
	L2770PX	LOW VOLTAGE MICRO STYLE, ELECTRONIC TRANSFORMER, WHITE, MR16	662400145752	1.679	6	192 • • *
Studio						
	Studio Lampholder - L	1820				
E R	L1820MB	STUDIO LAMPHOLDER, MATTE BLACK, PAR20	662400663720	1.064	6	
N	L1820P	STUDIO LAMPHOLDER, WHITE, PAR20	662400663713	0.995	6	720
-	Studio Lampholder - L					
	L1830MB L1830P	STUDIO LAMPHOLDER, MATTE BLACK, PAR30 STUDIO LAMPHOLDER, WHITE, PAR30	662400663768 662400663744		6 6	240 • • • * 240 • • • • *
	L 1030F	STUDIO LAWIPHOLDER, WHITE, PARSU	662400663744	1.03	0	240
	Studio Lampholder - L	1838				
	L1838MB	STUDIO LAMPHOLDER, MATTE BLACK, PAR38	662400663799	1.379	6	144
Studio Class	sic					
	Studio Classic Lampho	DIder - L1807 STUDIO CLASSIC LAMPHOLDER, POLISHED ALUMINUM, PAR30	662400660446	1.686	12	192
1	Studio Classic Lamphe	older - L1808				
	L1808MB	STUDIO CLASSIC LAMPHOLDER, MATTE BLACK, PAR38	662400660453	3.6	6	48
Power - Tr	ac Systems					
Single Circu	-					
	Single Circuit					
	L650MB	SINGLE CIRCUIT TRAC, 2FT - MATTE BLACK	662400137597	0.908	6	1920 • • • • *
	L650P	SINGLE CIRCUIT TRAC, 2FT, WHITE	662400137603	1.05	6	1920 • • • • • *
	L651MB L651P	SINGLE CIRCUIT TRAC, 4FT, MATTE BLACK	662400137672		1	
	L651P L652MB	SINGLE CIRCUIT TRAC, 4FT, WHITE SINGLE CIRCUIT TRAC, 8FT, MATTE BLACK	662400137689 662400137764		1 1	625 • • • • • •
	L652P	SINGLE CIRCUIT TRAC, 8FT, WHITE	662400137771	4.4	1	432 • • • • •
	L653MB	SINGLE CIRCUIT TRAC, 12FT, MATTE BLACK	662400137818	6	1	324 • • • • •
	L653P	SINGLE CIRCUIT TRAC, 12FT, WHITE	662400137825	5.75	1	324 • • • • •

🖈 Indicates ARRA Eligible Product 🛛 🗊 Indicates EISA Compliant Pulse Start Products 🔹 🐠 Indicates Off the Shelf Product

Powering Business Worldwide

	CATALOG NUMBER	DESCRIPTION	UPC CODE	WEIGHT	CASE QTY	PALLET QTY NJ IL TX CA GA
	Dead End DE60050A-1-PK	DEAD END, SINGLE CIRCUIT, WHITE	623961478505		10	360
	<i>Live End Connector</i> L901MB L901P	LIVE END CONNECTOR, SINGLE CIRCUIT, MATTE BLACK LIVE END CONNECTOR, SINGLE CIRCUIT, WHITE			12 12	2160 • • • • ★ 2160 • • • • •
	Flex Connector L902MB L902P	FLEX CONNECTOR, SINGLE CIRCUIT, MATTE BLACK FLEX CONNECTOR, SINGLE CIRCUIT, WHITE	662400140863 662400140870		6 12	1512 • • • ★ 4800 • • • • • • ★
and the second	Straight Connector L903MB L903P	STRAIGHT CONNECTOR, SINGLE CIRCUIT, MATTE BLACK STRAIGHT CONNECTOR, SINGLE CIRCUIT, WHITE			12 12	1440 • • • • • ★ 1440 • • • • • • ★
C LEAR	L Connector L904MB L904P	L CONNECTOR, SINGLE CIRCUIT, MATTE BLACK L CONNECTOR, SINGLE CIRCUIT, WHITE	662400140924 662400140931		6 6	756 • • • • • • * 648 • • • • • • *
	T Connector L905MB L905P	T CONNECTOR, SINGLE CIRCUIT, MATTE BLACK T CONNECTOR, SINGLE CIRCUIT, WHITE	662400140948 662400140955		12 12	864 • • • • * 540 • • • • • *
×	X Connector	X CONNECTOR, SINGLE CIRCUIT, WHITE	662400140979	0.6	6	360
	Outlet Box L907MB L907P	OUTLET BOX FOR T-BAR CEILING, MATTE BLACK OUTLET BOX FOR T-BAR CEILING, WHITE	662400140986 662400140993		1	896 • * 896 • *
5	Mini Joiner L908MB L908P	MINI JOINER, SINGLE CIRCUIT, MATTE BLACK MINI JOINER, SINGLE CIRCUIT, WHITE	662400141037 662400141044		12 12	1512 • • • • • • * 2520 • • • • • •
	Floating Canopy & Con L909MB L909P	FLOATING CANOPY & CONNECTOR, SINGLE CIRCUIT, MATTE BLACK FLOATING CANOPY & CONNECTOR, SINGLE CIRCUIT, WHITE	662400141068 662400141075		12 12	720 • • • • • • * 720 • • • • • • *
	Conduit Continuation A L979MB L979P	<i>Kit</i> CONDUIT CONTINUATION KIT, SINGLE CIRCUIT, MATTE BLACK CONDUIT CONTINUATION KIT, SINGLE CIRCUIT, WHITE	662400142218 662400142225		6 6	1920 • • * 1920 • *



	CATALOG NUMBER	DESCRIPTION	UPC CODE		CASE QTY	PALLET QTY NJ IL TX CA GA
	Live End Conduit Ada	pter				
	L980MB	LIVE END CONDUIT ADAPTER, SINGLE CIRCUIT, MATTE BLACK	662400142249	0.375	12	1296 • • • • • *
•	L980P	LIVE END CONDUIT ADAPTER, SINGLE CIRCUIT, WHITE	662400142256	0.334	12	2304 • • • • *



CATALOG NUMBER	DESCRIPTION	UPC CODE	WEIGHT		PALLET QTY NJ IL TX CA GA
Ture Oinerrit					
L641MB	TWO CIRCUIT TRAC, 4FT - MATTE BLACK	662401137497	1.985	1	800
L641P	TWO CIRCUIT TRAC, 4FT, WHITE	662401137503	1.985	1	800 • • • • •
L642MB	TWO CIRCUIT TRAC, 8FT, MATTE BLACK	662400137511	3.94	1	576 • • • • • *
I 642P		662401167241	4	1	576 • • • • •
					224 • • • • • •
L643P	TWO CIRCUIT TRAC, 12FT, WHITE	662400137542	6.4	1	324 • • • • •
Live End					
	LIVE END CONNECTOR TWO CIRCUIT MATTE	662400141587	0.265	6	3456 • • • • • *
	BLACK	002400141007	0.200	Ũ	
L941P	LIVE END CONNECTOR, TWO CIRCUIT, WHITE	662400141594	0.257	6	6912 • • • • • *
	,			-	
-		662400444004	0 600	0	288 🔹 🔹 🖈
LSHOIVID		002400141624	0.029	ю	200
I 943P		662400141631	07	6	576 • • • • *
		002400141001	0.7	0	
Mini Joiner					
		662400444704	0 100	0	2268
L949P	MINI JOINER, TWO CIRCUIT, WHITE	662400141778	0.17	30	6480 • • • • •
Loft T Connector					
		0004004446	0.74	~	4470
L945LMB		662400141648	0.71	6	1176
	BLACK				
Pight T Connector					
	DIQUET CONNECTOR TWO OROUNT MATTE		0.74		(170
L945RMB		662400141662	0.71	6	1176
	BLACK				
Flex .loiner					
		660400444000		~	1020
					1920
L942P	FLEX JOINER, TWO CIRCUIT, WHITE	662400141617	0.6	6	2592
Conduit Connector					
L947MB		662400141709	0.404	1	378
			0.1-0	-	750
L947P	CONDULT CONNECTOR, TWO CIRCUIT, WHITE	662400141716	0.473	6	756
Conduit Continuation	Z 14				
L989MB		662400142331	0.6	6	960
Floating Canopy & Cor					
Floating Canopy & Cor	FLOATING CANOPY & CONNECTOR, TWO	662400163053	0.6	12	1008
L929MB	FLOATING CANOPY & CONNECTOR, TWO CIRCUIT, MATTE BLACK	662400163053	0.6	12	1008
	FLOATING CANOPY & CONNECTOR, TWO CIRCUIT, MATTE BLACK FLOATING CANOPY & CONNECTOR, TWO	662400163053 662400163046		12 12	1008 • + 1008 • +
L929MB	FLOATING CANOPY & CONNECTOR, TWO CIRCUIT, MATTE BLACK				
	NUMBER Two Circuit L641MB L641P L642MB L642P L643MB L643P Live End L941MB L941P Straight / L Connector L943MB L943P Mini Joiner L949MB L949P Left T Connector L945LMB Right T Connector L945RMB Flex Joiner L942P Conduit Connector L947P	NUMBER DESCRIPTION Two Circuit TWO CIRCUIT TRAC, 4FT - MATTE BLACK L641P TWO CIRCUIT TRAC, 4FT , WHITE L642MB TWO CIRCUIT TRAC, 8FT, MATTE BLACK L643P TWO CIRCUIT TRAC, 8FT, WHITE L643P TWO CIRCUIT TRAC, 12FT, MATTE BLACK L643P TWO CIRCUIT TRAC, 12FT, WHITE L643P LIVE END CONNECTOR, TWO CIRCUIT, MATTE BLACK BLACK L943P STRAIGHT/L CONNECTOR, TWO CIRCUIT, WHITE Mini JOINER TWO CIRCUIT, MATTE BLACK Mini JOINER TWO CIRCUIT, MATTE BLACK L949P MINI JOINER, TWO CIRCUIT, MATTE BLACK L949P LEFT T CONNECTOR, TWO CIRCUIT, MATTE L64f T Connector L945RMB L945RMB FLEX JOINER, TWO CIRCUIT, MATTE<	NUMBER DESCRIPTION UPC CODE Two Circuit	NUMBER DESCRIPTION UPC CODE WEIGHT Two Circuit Image: Construct TRAC, 4FT, WHITE 662401137497 1.985 L641MB TWO CIRCUIT TRAC, 4FT, WHITE 662401137497 1.985 L642MB TWO CIRCUIT TRAC, 4FT, WHITE 662400137535 6.4 L643P TWO CIRCUIT TRAC, 12FT, MATTE BLACK 662400137535 6.4 L643P TWO CIRCUIT TRAC, 12FT, WHITE 662400137542 6.4 L643P TWO CIRCUIT TRAC, 12FT, WHITE 662400137542 6.4 L643P TWO CIRCUIT TRAC, 12FT, WHITE 662400141597 0.265 L943P TWO CIRCUIT RAC, 12FT, WHITE 662400141594 0.257 Straight / L Connector ILVE END CONNECTOR, TWO CIRCUIT, WHITE 662400141624 0.629 L943P STRAIGHT/L CONNECTOR, TWO CIRCUIT, WHITE 662400141624 0.629 L943P STRAIGHT/L CONNECTOR, TWO CIRCUIT, WHITE 662400141631 0.7 Mini Joiner IL943P STRAIGHT/L CONNECTOR, TWO CIRCUIT, MATTE 662400141648 0.71 L949MB LIST CONNECTOR, TWO CIRCUIT, MATTE 662400141662 <t< td=""><td>NUMBER DESCRIPTION UPC CODE WEIGHT CTY Two Circuit Image: Code of the second secon</td></t<>	NUMBER DESCRIPTION UPC CODE WEIGHT CTY Two Circuit Image: Code of the second secon



	CATALOG NUMBER	DESCRIPTION	UPC CODE			PALLET QTY NJ IL TX CA GA
	Lens QS-L450	SOLITE DIFFUSED LENS 3 3/4"	080083535903	0.21	1	480
6880	Lens - L110N, L111, L1 L110N L111 L113 L115	13 & L115 DIFFUSE SAND BLASTED LENS, 2" SOFT FOCUS LENS, 2" PRISMATIC LENS, 2" LINEAR SPREAD LENS, 2"	662400136774 662400627517 662400136804 662400136811	0.08 0.061		21000 10080 6000 8000 • • • • • • *
	Low Voltage Canopy A L1973MB L1973P	<i>dapter</i> LOW VOLTAGE CANOPY ADAPTER, MATTE BLACK LOW VOLTAGE CANOPY ADAPTER, WHITE	662400145042 662400145059		12 12	1152 • • • * 720 • • • *
	Media Holder L252MB	MEDIA HOLDER, PAR30, L1830, MATTE BLACK	662400301400	0.497	6	378
	Cube Cell Louver - L27 L274MB	4 CUBE CELL LOUVER, 3 3/4"	662400301424	0.19	6	2430
	Cube Cell Louver - L27 L275MB	5 CUBE CELL LOUVER, MATTE BLACK	662400137108	0.145	6	3360 • *
	48" Steel Stem L48MB L48P	48" STEEL STEM, MATTE BLACK 48" STEEL STEM, WHITE	662400136750 662400136767	1.15 1.07	6 6	396 • * * 396 • *
\diamond	Outlet Box L900MB L900P	OUTLET BOX COVER, MATTE BLACK OUTLET BOX COVER, WHITE	662400140771 662400140788		12 12	2352 • • • • • • * 3528 • • • • • *
*	18" Extension Wand L918PX	18" EXTENSION WAND, WHITE	662400141334	0.545	6	1344 • • • • *
	48" Extension Wand L948MBX	48" EXTENSION WAND, MATTE BLACK	662400141730	1.07	6	594
	Cord & Plug Connector	CORD & PLUG CONNECTOR, SINGLE CIRCUIT, WHITE	662400141808	1.167	12	432 • • *

🖈 Indicates ARRA Eligible Product 🛛 🕼 Indicates EISA Compliant Pulse Start Products 🛛 🐠 Indicates Off the Shelf Product



	CATALOG NUMBER	DESCRIPTION	UPC CODE	WEIGHT		PALLET QTY NJ IL TX CA GA
	Wireway Cover for Pen	dant Assembly Kit				
	L951MB	WIREWAY COVER FOR PENDANT ASSEMBLY KIT, MATTE BLACK	662400141815	0.155	1	1875 • • • *
	L951P	WIREWAY COVER FOR PENDANT ASSEMBLY KIT, WHITE	662400141822	0.14	1	1875
	Showroom Fixture Ada	pter				
	L956P	SHOWROOM FIXTURE ADAPTER, WHITE	662400141884	0.6	12	864 • • *
	Pendant Adapter - L95	7				
0.	L957MB	PENDANT ADAPTER, MATTE BLACK	662400141907	0.231	12	1200 • • • • • *
	L957P	PENDANT ADAPTER - WHITE	662400141921	0.876	12	1200 • • • • • • * 4704 • • • • • • *
	Canopy Adapter					
	L973MBN	CANOPY ADAPTER, MATTE BLACK	662400142126	0.29	12	2592 • • • • *
	L973PN	CANOPY ADAPTER, WHITE	662400142133	0.34	12	2592 • • • • • *
	T-Bar Attachment Clip	- L983N				
Tim	L983N	T-BAR ATTACHMENT CLIP	662400142300	0.047	6	4752 • • • • • *
	Pendant Kit Assembly	- L992				
	L992MB	PENDANT KIT ASSEMBLY, MATTE BLACK	662400142355	1.338	6	252 • • • • • *
	L992P	PENDANT KIT ASSEMBLY, WHITE	662400142362	1.274	6	432 • • • • • *
	Pendant Adapter					
	L994MB	PENDANT ADAPTER, 45 DEGREE, MATTE BLACK	662400142393	0.756	1	324
0	L994P	PENDANT ADAPTER, 45 DEGREE, WHITE	662400142409	0.726	1	324 • *
Power -Trac	Transformers					
	Low Voltage Power-Tra	ac Transformer - L2001				
	L2001MBX	LOW VOLTAGE POWER-TRAC TRANSFORMER, MATTE BLACK	662400602996	0.415	6	2520 • • • •
•	L2001PX	LOW VOLTAGE POWER-TRAC TRANSFORMER, WHITE	662400602989	0.443	60	3360 • • • • •
	Low Voltage Power-Tra	ac Transformer - L2004				
	L2004MB	LOW VOLTAGE LINEA TRANSFORMER, MATTE BLACK	662400618508	0.4	6	1200
	L2004P	LOW VOLTAGE LINEA TRANSFORMER, WHITE	662400618492	0.356	60	1200 • •



CAT	ALOG				CASE	PALLE						
NUN	IBER	DESCRIPTION	UPC CODE	WEIGHT	QTY	QTY	NJ	IL	ТΧ	CA	GA	
urrent Limiters												
Circ	cuit Breakers											
CB12	20P	CIRCUIT BREAKER 1 AMP 120W WHITE	080083508747	0.04	25	1200					•	*
CB60	00MB	CIRCUIT BREAKER 5 AMP 600W BLACK	080083508754	0.04	25	2160					•	*
CB60	00P	CIRCUIT BREAKER 5 AMP 600W WHITE	080083508792	0.04	25	1200					•	*
CB12	200P	CIRCUIT BREAKER 10 AMP 1200W WHITE	080083508860	0.04	50	1000					•	*
CB12	20MB	CIRCUIT BREAKER 1 AMP 120W BLACK	080083508761	0.4	25	1200					•	*
Sin	gle Circuit											
LC90	1MB	SINGLE CIRCUIT END FEED CONNECTOR AND HOUSING BLACK	623961052453	0.9	24	768					•	*
LC90)1P	SINGLE CIRCUIT END FEED CONNECTOR AND HOUSING WHITE	623961052477	0.9	24	768					•	*

Lazer Lampholders and Systems

Roundback

3		
l	Č	

Round Back Cylinder		
LZR311PL LAZER ROUNDBACK CYLINDER, WHITE, 120V 662400689409 0.705 6 990 • •	••	

662400687566

0.91



Low Voltage Roundback Cylinder LZR405P LAZER LOW VO

LAZER LOW VOLTAGE ROUNDBACK CYLINDER, ELECTRONIC TRANSFORMER, WHITE, MR16



6 432 • • • •

	~		•			
	CATALOG NUMBER	DESCRIPTION	UPC CODE	WEIGHT	CASE QTY	PALLET QTY NJ IL TX CA GA
mbal Ring						
_	Front Loading Gimbal	1781220				
Ā	LZR1320MB	LAZER FRONT LOADING GIMBAL, MATTE BLACK, PAR20	662400663669	0.838	12	720 • • • • •
1	LZR1320P	LAZER FRONT LOADING GIMBAL, WHITE, PAR20	662400663652	0.833	16	720 • • • • •
	Front Loading Gimbal	- LZR1330				
Ā	LZR1330MB	LAZER FRONT LOADING GIMBAL, MATTE BLACK, PAR30	662400663683	3 1.031	6	360 • • •
10	LZR1330P	LAZER FRONT LOADING GIMBAL, WHITE, PAR30	662400663676	6 1.054	6	360 • • • • •
	Front Loading Gimbal	- LZR1338				
	LZR1338MB	LAZER FRONT LOADING GIMBAL, MATTE BLACK, PAR38	662400663706	0.813	6	96 • • • •
×)	LZR1338P	LAZER FRONT LOADING GIMBAL, WHITE, PAR38	662400663690) 1.227	6	240 • • •
	Gimbal Ring - LZR316					
-	LZR316MBL	LAZER GIMBAL RING, MATTE BLACK, 120V MR16 LAMP INCLUDED	662400689454	0.586	6	720 • • • •
	LZR316PL	LAZER GIMBAL RING, WHITE, 120V MR16 LAMP INCLUDED	662400689447	0.575	6	900 • • • • •
	Small Gimbal Ring - Li	78330				
N.	LZR330MB	LAZER SMALL GIMBAL RING, MATTE BLACK, PAR30	662400613305	5 0.78	6	384 • • • • •
	LZR330P	LAZER SMALL GIMBAL RING, WHITE, PAR30	662400613299	0.974	6	384 • • • • •
	Gimbal Ring - LZR338					
	LZR338MB	LAZER GIMBAL RING, MATTE BLACK, PAR38	662400613329	0.882	6	480
	LZR338P	LAZER GIMBAL RING, WHITE, PAR38	662400613312	2 0.758	6	360 • • • • •
-	Low Voltage Gimbal R	ing - LZR401				
	LZR401MB	LAZER LOW VOLTAGE GIMBAL RING, ELECTRONIC TRANSFORMER, MATTE BLACK, MR16	662400614005	6 0.579	12	960 • • • • •
Vø	LZR401P	LAZER LOW VOLTAGE GIMBAL RING, ELECTRONIC TRANSFORMER, WHITE, MR16	662400613992	0.662	12	960 • • • • •



	CATALOG NUMBER	DESCRIPTION	UPC CODE	WEIGHT	CASE QTY	PALLET QTY NJ IL TX CA GA
nder						
	Small Roundback Cyl	inder				
	LZR301MB	LAZER SMALL ROUNDBACK CYLINDER, BLACK BAFFLE, MATTE BLACK, R20, PAR20, A19	662400612643	0.958	12	432 • •
	LZR301P	LAZER SMALL ROUNDBACK CYLINDER, BLACK BAFFLE, WHITE, R20, PAR20, A19	662400612636	1.03	12	432 • •
	Roundback Cylinder					
	LZR302MB	LAZER ROUNDBACK CYLINDER, BLACK BAFFLE, MATTE BLACK, BR30, R30, PAR30, BR25	662400612681	1.295	12	288 • • •
	LZR302P	LAZER ROUNDBACK CYLINDER, BLACK BAFFLE, WHITE, BR30, R30, PAR30, BR25	662400612674	1.331	10	360 • • • •
	LZR302P/W	LAZER ROUNDBACK CYLINDER, WHITE BAFFLE, WHITE, BR30, R30, PAR30, BR25	662400612704	1.121	12	360 • •
	Large Roundback Cyl	linder				
	LZR303MB	LAZER LARGE ROUNDBACK CYLINDER, BLACK BAFFLE, BLACK, PAR38, R40	662400612551	1.628	6	144 •
	LZR303P	LAZER LARGE ROUNDBACK CYLINDER, BLACK BAFFLE, WHITE, PAR38, R40	662400612544	1.7	6	192
	Small Step Cylinder					
	LZR304MB	LAZER SMALL STEP CYLINDER, BLACK BAFFLE, MATTE BLACK, R20, PAR20, A19	662400612728	0.981	12	216 • •
	LZR304P	LAZER SMALL STEP CYLINDER, BLACK BAFFLE, WHITE, R20, PAR20, A19	662400612711	0.745	12	432 • • •
_	Step Cylinder					
	LZR305MB	LAZER STEP CYLINDER, BLACK BAFFLE, MATTE BLACK, BR30, R30, PAR30, BR25	662400612773	1.213	12	360 • • • •
8	LZR305P	LAZER STEP CYLINDER, BLACK BAFFLE, WHITE, BR30, R30, PAR30, BR25	662400612759	1.144	12	288 • • • •
	LZR305P/W	LAZER STEP CYLINDER, WHITE BAFFLE, WHITE, BR30, R30, PAR30, BR25	662400612797	1.2	12	288 • •
	Large Step Cylinder					
1	LZR306MB	LAZER LARGE STEP CYLINDER, BLACK BAFFLE, MATTE BLACK, R40, PAR38	662400612575	1.231	6	192
	Flatback Cylinder - Lz	ZR307				
	LZR307MB	LAZER FLATBACK CYLINDER, BLACK BAFFLE, MATTE BLACK, R20, PAR20, A19	662400612810	1.14	12	432 •
	LZR307P	LAZER FLATBACK CYLINDER, BLACK BAFFLE, WHITE, R20, PAR20, A19	662400612803	1.14	12	432
	Flatback Cylinder - L2	ZR308				
	LZR308MB	LAZER FLATBACK CYLINDER, BLACK BAFFLE, MATTE BLACK, BR30, R30, PAR30, BR25	662400612599	1.078	12	360 • •
11	LZR308P	LAZER FLATBACK CYLINDER, BLACK BAFFLE, WHITE, BR30, R30, PAR30, BR25	662400612582	1.333	12	360 • •



	CATALOG					PALLET
	NUMBER	DESCRIPTION	UPC CODE	WEIGHT	QTY	QTY NJ IL TX CA GA
ass and P	erforated Bell & Conte	emporary Gimbal				
	Perforated Bell					
	LZR402MB	LAZER LOW VOLTAGE PERFORATED BELL, ELECTRONIC TRANSFORMER, MATTE BLACK, MR16	662400616559	0.926	12	216 • •
	LZR402P	LAZER LOW VOLTAGE PERFORATED BELL, ELECTRONIC TRANSFORMER, WHITE, MR16	662400616542	1.02	12	288 • • • •
	Glass Bell					
5	LZR403MB	LAZER LOW VOLTAGE GLASS BELL, ELECTRONIC	662400616573	1.106	12	432 •
.	LZR403P	TRANSFORMER, MATTE BLACK, MR16 LAZER LOW VOLTAGE GLASS BELL, ELECTRONIC TRANSFORMER, WHITE, MR16	662400616566	1.136	12	432 • • • • •
	Contemporary Gimbal					
5	LZR404MB	LAZER LOW VOLTAGE CONTEMPORARY GIMBAL, ELECTRONIC TRANSFORMER, MATTE BLACK,	662400616597	0.6	12	720 •
×.	LZR404P	MR16 LAZER LOW VOLTAGE CONTEMPORARY GIMBAL, ELECTRONIC TRANSFORMER, WHITE, MR16	662400616580	0.722	12	720 • • • •
ep Cylinde	er					
·	Low Voltage Step Cylin	oder				
	LZR406MB	LAZER LOW VOLTAGE STEP CYLINDER, ELECTRONIC TRANSFORMER, MATTE BLACK,	662400687597	0.942	6	600
	LZR406P	MR16 LAZER LOW VOLTAGE STEP CYLINDER, ELECTRONIC TRANSFORMER, WHITE, MR16	662400687580	0.91	6	432 • •
zer Track	System					
	Single Circuit					
	LZR102MB	LAZER SINGLE CIRCUIT TRACK, 2FT, MATTE	662400617464	0.874	6	864 • • •
		BLACK				
	LZR102P LZR104MB	LAZER SINGLE CIRCUIT TRACK, 2FT, WHITE LAZER SINGLE CIRCUIT TRACK, 4FT, MATTE BLACK	662400617396 662400617426		12 12	2352 • • • • 1632 • • • •
	LZR104P	LAZER SINGLE CIRCUIT TRACK, 4FT, WHITE	662400617419	1.5	12	1248 • • • • •
	LZR106MB	LAZER SINGLE CIRCUIT TRACK, 6FT, MATTE BLACK	662400617440		12	1152 • • • •
	LZR106P	LAZER SINGLE CIRCUIT TRACK, 6FT, WHITE LAZER SINGLE CIRCUIT TRACK, 8FT, MATTE	662400617433		12	960 • • • • •
	LZR108MB	BLACK	662400617402	3.2	12	672 • • • •
	LZR108P	LAZER SINGLE CIRCUIT TRACK, 8FT, WHITE	662400617457	1.7	12	504 • • • • •
	T-Bar Clip					
O,	LZR207	LAZER T-BAR CLIP	662400617129	0.146	96	3072 • •
	Monopoint Feed					
	LZR209MB	LAZER MONOPOINT FEED, MATTE BLACK	662400617150	0.438	12	1440 • • • •
	LZR209P	LAZER MONOPOINT FEED, WHITE	662400617167	0.373	48	2304 • • • • •
	Monopoint Feed Low \	/oltage				
	LZR210MB	LAZER MONOPOINT FEED, LOW VOLTAGE, MATTE BLACK	662400617174	0.363	12	1296
	LZR210P	LAZER MONOPOINT FEED, LOW VOLTAGE, WHITE	662400617181	0.29	48	1296
	Live End Feed w / June	ction Box Cover				
11	Live End Feed w / June LZR200MB	Ction Box Cover LAZER LIVE END FEED W/JUNCTION BOX COVER, MATTE BLACK	662400616993	0.354	6	672 • • • • •



	~	3 0 <i>1</i>	•			
	CATALOG NUMBER	DESCRIPTION	UPC CODE	WEIGHT	CASE QTY	PALLET QTY NJ IL TX CA GA
	Live End Feed					
~	LZR201MB	LAZER LIVE END FEED, MATTE BLACK	662400617013	0.228	8	384 • • • • •
• /	LZR201P	LAZER LIVE END FEED, WHITE	662400617020	0.234	12	384 • • • • • • 3456 • • • • • •
	Floating Canopy & Col	nnector Feed				
	LZR202MB	LAZER FLOATING CANOPY AND CONNECTOR	662400617037	0.4	24	648 • •
		FEED, MATTE BLACK				
	LZR202P	LAZER FLOATING CANOPY AND CONNECTOR FEED, WHITE	662400617044	0.538	24	1152 • • • •
	Adjustable L & Straigh	t Connector				
	LZR203MB	LAZER ADJUSTABLE L AND STRAIGHT	662400617051	0.486	4	384 • •
	1 700000	CONNECTOR, MATTE BLACK	000400047000	0.005	40	
	LZR203P	LAZER ADJUSTABLE L AND STRAIGHT CONNECTOR, WHITE	662400617068	0.395	48	2304 • • • • •
	Conduit Adapter Feed					
- 16	LZR204MB	LAZER CONDUIT ADAPTER FEED, MATTE BLACK	662400617075	0.271	12	432 • • •
	LZR204P	LAZER CONDUIT ADAPTER FEED, WHITE	662400617082	0.249	8	128 • •
<u>N</u>	Conduit Continuation	Feed				
And M	LZR205MB	LAZER CONDUIT CONTINUATION FEED, MATTE	662400617099	0.25	48	2304 •
		BLACK				
	T-Bar Canopy					
	LZR206P	LAZER T-BAR CANOPY - WHITE	662400617112	0.4	12	576 •
	Flexible Connector Fee		662400617204	0.4	12	2492
	LZRZTIP	LAZER FLEXIBLE CONNECTOR FEED, WHITE	662400617204	0.4	12	2492
	Mini Connector					
2	LZR212MB	LAZER MINI CONNECTOR, MATTE BLACK	662400617211	0.156	96	3072 • • • • •
	LZR212MB	LAZER MINI CONNECTOR, MATTE BLACK	662400617211			1728 • • • • •
				0.100		
	T Connector Right					
	LZR213LMB	LAZER T CONNECTOR, LEFT HAND, MATTE	662400685944	0.37	12	2400
		BLACK				
	LZR213LP	LAZER T CONNECTOR, LEFT HAND, WHITE	662400685951	0.4	12	2400
	T Connector Left					
and	LZR213RMB	LAZER T CONNECTOR, RIGHT HAND, MATTE	662400685968	0.4	12	2400
			6624000005075	0.07	40	2204
	LZR213RP	LAZER T CONNECTOR FEED RIGHT, WHITE	662400685975	0.37	48	2304

	CATALOG NUMBER	DESCRIPTION	UPC CODE	WEIGHT		PALLET QTY	IL T	хси	GA
rface									
hings									
	Square Etching	is Sconce							
	H2522MC	SQUARE ETCHINGS SCONCE, INCANDESCENT, MATTE CHROME	662400215806	7.425	4	36			•
	H2523MC	SQUARE ETCHINGS SCONCE, COMPACT FLUORESCENT, MATTE CHROME	662400215813	8.2	4	36			•
	Rectangle Etch	ings Sconce							
-	H2525MC	RECTANGLE ETCHINGS SCONCE, COMPACT FLUORESCENT, MATTE CHROME	662400677727	5.9	4	40			•



🖈 Indicates ARRA Eligible Product 🛛 🗊 Indicates EISA Compliant Pulse Start Products 🔹 🐠 Indicates Off the Shelf Product

L

1

CATALOG		CASE PALLET
NUMBER	DESCRIPTION	UPC CODE WEIGHT QTY QTY NJ IL TX CA GA

Halo Commercial

Recessed Commercial Lighting

6" Housings

igs						
6"	CEL Commercial	Horizontal Lamp Housing				
	6H142E	HOUSING, 6" (1) 26W DTT, 26/32/42W TTT HORZ, 120-277V UNV	080083611744	4.216	6	72 • • • • • *
PD	6H213E	HOUSING, 6" (2) 13W DTT / TTT HORZ, 120V	080083628810	2.678	6	108 • 🛛 🔹 🔸
PD	6H226E	HOUSING, 6" (2) 26W DTT HORZ, 120-277V UNV	080083611737	3.622	6	108 • • • • • *
6"	CFL Commercial	Horizontal Lamp Emergency Housing				
PD	6H142REM	HOUSING, 6" (1) 26W DTT, 26/32/42W TTT HORZ, 120/277V EM	080083620494	10.95	1	24 • • • *
PD	6H226REM	HOUSING, 6" (2) 26W DTT HORZ, 120/277V EM	080083630707	2.467	1	32
6"	CFL Commercial	Horizontal Lamp Housing, Dimming				
PD	6H1421DMARKX	HOUSING, 6" (1) 26W DTT, 26/32/42W TTT HORZ., 120V DIMMING	080083626953	5.5	6	108 • • • *
6"	CFL Commercial	Vertical Lamp Housing				
PD	6V142E	HOUSING, 6" (1) 26W DTT, 26/32/42W TTT VERT, 120-277V UNV	080083611812	3.091	6	72 • • • • • *
PD	6V1423E	HOUSING, 6" (1) 26W DTT, 26/32/42W TTT VERT, 347V	080083630776	3.95	6	108
6"	CFL Commercial	Vertical Lamp Emergency Housing				
	6V142REM	HOUSING, 6" (1) 26W DTT, 26/32/42W TTT VERT, 120/277V EM	080083622566	12	1	28 • • • *
	CFL Commercial	Vertical Lamp Housing Dimming HOUSING, 6" (1) 26W DTT, 26/32/42W TTT VERT.,	000002652702	4 15	6	100
		120V DIMMING	080083652792	4.15	6	108
PD	6V1422DMARKX	HOUSING, 6" (1) 26W DTT, 26/32/42W TTT VERT., 277V DIMMING	080083649754	4.716	6	72
6"	LED Housings Ne	w Construction				
	615ED010	6" LED HSN, 1,500 LM, UNV 120-277V 50/60HZ, 10 PERCENT 0-10V & PHASE CUT DIM	080083723843	4.15	6	72
PD	620ED010	6" LED HSN, 2,000 LM, UNV 120-277V 50/60HZ, 10 PERCENT 0-10V & PHASE CUT DIM	080083723805	4.2	6	72 • • • •
PD	610ED010	6" LED HSN, 1,000 LM, UNV 120-277V 50/60HZ, 10 PERCENT 0-10V & PHASE CUT DIM	080083723874	3.95	6	72
PD	630D010	6" LED HSN, 1,000 LM, UNV 120-277V 50/60HZ, 10 PERCENT 0-10V DIM	080083723782	4.15	6	108
6"	LED Housings Re	trofit				
PD	6R10ED010	6" LED RETROFIT HSN, 1,000 LM, UNV 120-277V 50/60HZ, 10 PERCENT 0-10V & PHASE CUT DIM	080083723713	3.1	6	72
PD	6R15ED010	6" LED RETROFIT HSN, 1,500 LM, UNV 120-277V 50/60HZ, 10 PERCENT 0-10V & PHASE CUT DIM	080083723690	3.5	6	96
PD	6R20ED010	6" LED RETROFIT HSN, 2,000 LM, UNV 120-277V 50/60HZ, 10 PERCENT 0-10V & PHASE CUT DIM	080083723676	3.5	6	72
PD	6R30D010	6" LED RETROFIT HSN, 3,000 LM, UNV 120-277V 50/60HZ, 10 PERCENT 0-10V	080083723652	3.5	6	72
	6" LED Housings F	Retrofit				
5/		5/6" LED RETROFIT HSN, 1,500 LM, UNV 120-277V	080083723973	3.5	6	72
	56R15ED010	50/60HZ, 10 PERCENT 0-10V & PHASE CUT DIM				
PD	56R15ED010 56R20ED010		080083723959	3.5	6	72
PD PD		50/60HZ, 10 PERCENT 0-10V & PHASE CUT DIM 5/6" LED RETROFIT HSN, 2,000 LM, UNV 120-277V	080083723959 080083723935	3.5 3.5	6 6	72 • •



	× Ar	RRA Eligible EISA Compliant		e Shen	1	
	CATALOG NUMBER	DESCRIPTION	UPC CODE	WEIGHT		PALLET QTY NJ IL TX CA GA
	6" Incandescent Com	nercial Vertical Lamp Housing				
- A.	PD6V120	HOUSING, 6" VERT E26, 120V	080083611805	2.321	6	72 • • • • • *
(L)						
6" Modules						
6 Modules						
	6" LED Modules PDM6A835	PD6 LED MODULE FOR REMOTE DRIVER, 3500K,	000000704055	1.8	6	180
	FDIMOA033	80CRI,		1.0	0	180
	PDM6A830	PD6 LED MODULE FOR REMOTE DRIVER, 3000K , 80CRI,	080083724062	1.8	6	288
	PDM6A840	PD6 LED MODULE FOR REMOTE DRIVER, 4000K, 80CRI,	080083724048	1.8	6	180 • • • •
	PDM6A827	PD6 LED MODULE FOR REMOTE DRIVER, 2700K , 80CRI	080083724079	1.7	6	288
	PDM6A930	PD6 LED MODULE FOR REMOTE DRIVER, 3000K , 90CRI	080083724024	1.8	6	180 • 4
	PDM6A940	PD6 LED MODULE FOR REMOTE DRIVER, 4000K,	080083724000	1.8	6	180
Cll Deflecter	_	90CRI				
6" Reflectors						
	6" Commercial Vertica	•	00000000000000000	o ==	~	150
	60VC	REFLECTOR, 6" VERT, OPEN REFLECTOR, SPECULAR CLEAR	080083605286	0.57	6	150 • • • • •
	60V1GC	REFLECTOR, 6" VERT, LENS, PRISMATIC GLASS SPECULAR CLEAR	080083652969	1.41	1	150 • •
	60VCWF	REFLECTOR, 6" VERT, OPEN REFLECTOR, SPECULAR CLEAR, WHITE FLANGE	080083652730	0.889	6	72 • • • • • *
	60VHWF	REFLECTOR, 6" VERT, OPEN REFLECTOR, SEMI SPECULAR CLEAR, WHITE FLANGE	080083652723	0.612	1	150
	6" Commercial Vertica	I Lamp Wall Wash Reflector				
	60VWWH	REFLECTOR, 6" VERT, OPEN WALL WASH SEMI	080083652860	1	1	150 • *
	60VWWC	SPECULAR CLEAR REFLECTOR, 6" VERT, OPEN WALL WASH SPECULAR CLEAR	080083605293	0.913	1	150 • • • •
	60VWWCWF	REFLECTOR, 6" VERT, OPEN WALL WASH SPECULAR CLEAR, WHITE FLANGE	080083652716	1	1	150
	6" CFL Commercial Ho	prizontal Lamp Reflector				
	62HC	REFLECTOR, 6" HORZ, OPEN REFLECTOR, SPECULAR CLEAR	080083605262	0.865	6	144 • • • • •
	62H1GC	REFLECTOR, 6" HORZ, LENS, PRISMATIC GLASS SPECULAR CLEAR	080083652952	1.381	1	240 • • *
	62HH	REFLECTOR, 6" HORZ, OPEN REFLECTOR, SEMI SPECULAR CLEAR	080083652921	0.744	6	108 • • • • • *
	62H1GCWF	REFLECTOR, 6" HORZ, LENS, PRISMATIC GLASS SPECULAR CLEAR, WHITE FLANGE	080083652693	0.82	1	240 • *
	62HCWF	REFLECTOR, 6" HORZ, OPEN REFLECTOR, SPECULAR CLEAR, WHITE FLANGE	080083652679	0.95	6	144 • • • • •
	62HHWF	REFLECTOR, 6" HORZ, OPEN REFLECTOR, SEMI SPECULAR CLEAR, WHITE FLANGE	080083652662	0.603	1	240 •
	6" LED Reflectors					
	61VBB	6" LED REFLECTOR, VERTICAL, SELF FLANGED, SPECULAR CLEAR, BLACK BAFFLE, WHITE FLANGE	080083669295	1.1	6	144 • • • •
	61VC	6" LED REFLECTOR, VERTICAL, SELF FLANGED, SPECULAR CLEAR	080083669028	0.826	6	108 • • • • •
	61VCWF	6" LED REFLECTOR, VERTICAL, SELF FLANGED, SPECULAR CLEAR, WHITE FLANGE	080083669035	0.664	6	144 • • • • •
	61VH	6" LED REFLECTOR, VERTICAL, SELF FLANGED, SEMI-SPECULAR CLEAR	080083669264	0.85	6	144 • • • • • •
	61VHWF	6" LED REFLECTOR, VERTICAL, SELF FLANGED, SEMI-SPECULAR CLEAR, WHITE FLANGE	080083669271	0.8	6	192 • • • • •
	61WWC	6" LED REFLECTOR, WALL WASH, SELF FLANGED	D, 080083669509	1.003	6	144 • • •
	64VC	SPECULAR CLEAR 6" LED REFLECTOR, SHALLOW, SELF FLANGED,	080083669318	1.1	6	144 • • •
	64VCWF	SPECULAR CLEAR 6" LED REFLECTOR, SHALLOW, SELF FLANGED,	080083669325	1.1	6	144
	64VH	SPECULAR CLEAR, WHITE FLANGE 6" LED REFLECTOR, SHALLOW, SELF FLANGED,	080083669356	1.1	6	144 • • • • •
	64VHWF	SEMI-SPECULAR CLEAR 6" LED REFLECTOR, SHALLOW, SELF FLANGED,	080083669462	1.1	6	120
		SEMI-SPECULAR CLEAR, WHITE FLANGE				

★ Indicates ARRA Eligible Product
Indicates EISA Compliant Pulse Start Products Indicates Off the Shelf Product
Please reference the Cooper Lighting Stock Guide Terms and Conditions page. Pictures are a representation of product categories and may not illustrate the exact skus listed. Product information is subject to change without notice. Consult factory representative for additional information and inventory details. Visit www.cooperlighting.com for more product information.

Powering Business Worldwide

	CATALOG NUMBER	DESCRIPTION	UPC CODE	WEIGHT	CASE QTY	PALLET QTY NJ IL TX CA GA
Housing	S					
	8" CFL Commercia	al Horizontal Lamp Housing				
	PD8H142E	HOUSING, 8" (1) 26W DTT, 26/32/42W TTT HORZ, 120-277V UNV	080083611782	1.649	6	72 • • • • *
(U)	PD8H242E	HOUSING, 8" (2) 26W DTT, 26/32/42W TTT HORZ, 120-277V UNV	080083611775	3.988	6	72 • • • • • *
	PD8H2423E	HOUSING, 8" (2) 26W DTT, 26/32/42W TTT HORIZONTAL, 347V	080083628858	4.75	1	72 • *
	PD8V1421DMARKX	HOUSING, 8" (1) 26W DTT, 26/32/42W TTT VERT, 120V DIMMING	080083633029	4.75	1	72
1	8" CFL Commercia	al Vertical Lamp Housing				
	PD8V142E	HOUSING, 8" (1) 26W DTT, 26/32/42W TTT VERT, 120-277V UNV	080083611768	3.379	1	72 • • • *
	8" CEL Commercia	al Vertical Lamp Housing, Emergency				
E	PD8V142REM	HOUSING, 8" (1) 26W DTT, 26/32/42W TTT VERT, 120/277V EM	080083633036	4.75	1	72 • *
		120/277V EM				
	8" Incandescent C	ommercial Vertical Lamp Housing				
-	PD8V120	HOUSING, 8" VERT, E26, 120V	080083611751	4.75	1	72 • • • *
Reflecto		al Horizontal Lamp Reflector				
	82HC	REFLECTOR, 8" HORZ, OPEN REFLECTOR, SPECULAR CLEAR	080083605309	0.861	6	72 • • • •
	82HH	REFLECTOR, 8" HORZ, OPEN REFLECTOR, SEMI SPECULAR CLEAR	080083652853	1	1	80 • *
	82HCWF	REFLECTOR, 8" HORZ, OPEN REFLECTOR, SPECULAR CLEAR, WHITE FLANGE	080083652594	0.894	1	80
	82HHWF	REFLECTOR, 8" HORZ, OPEN REFLECTOR, SEMI SPECULAR CLEAR, WHITE FLANGE	080083652587	0.337	1	80 • *
	8" CFL Commercia	al Horizontal Lamp Wall Wash Reflector				
	82HWWC	REFLECTOR, 8" HORIZONTAL, OPEN WALL WASH SPECULAR CLEAR	080083605316	1	1	80 • • *
	82HWWCWF	REFLECTOR, 8" HORZ, OPEN WALL WASH SPECULAR CLEAR, WHITE FLANGE	080083652570	1	1	80 •
	82HWWHWF	REFLECTOR, 8" HORZ, OPEN WALL WASH SEMI SPECULAR CLEAR, WHITE FLANGE	080083652563	1	1	80 • *
	8" Commercial Ver	rtical Lamp Reflector				
	80VC	REFLECTOR, 8" VERT, OPEN REFLECTOR, SPECULAR CLEAR	080083605323	0.572	1	80 • •
	80V1GW	REFLECTOR, 8" VERT, LENS, PRISMATIC GLASS GLOSS WHITE	080083652815	1	1	80 • *
	80V1GCWF	REFLECTOR, 8" VERT, LENS, PRISMATIC GLASS SPECULAR CLEAR, WHITE FLANGE	080083652624	1	1	80 • •
	80VCWF	REFLECTOR, 8" VERT, OPEN REFLECTOR, SPECULAR CLEAR, WHITE FLANGE	080083652617	1.107	1	80 •
			000000050000			



1 80 •

1

*

🖈 Indicates ARRA Eligible Product 🛛 🕼 Indicates EISA Compliant Pulse Start Products 🛛 🐠 Indicates Off the Shelf Product

REFLECTOR, 8" VERT, OPEN REFLECTOR, SEMI 080083652600 SPECULAR CLEAR, WHITE FLANGE

80VHWF

CATALOG NUMBER

DESCRIPTION

CASE PALLET UPC CODE WEIGHT QTY QTY NJ IL TX CA GA

Metalux

Recessed Static

Accord Series

	2'x2'						
100	2AC-214T5-UNV-L5835-EBT1- U	LAMP,2'X2' ACCORD FROSTED ACRYLIC LENS, ELECTRONIC BALLAST, 14T5 W/NORMAL LIGHT OUTPUT & 3500K LAMPS	623961580406	36	1	48 • *	¢
	22AC-LD4-34-UNV-L835-CD1- U	LED, 2'X2' ACCORD, FROSTED ACRYLIC LENS, 3400 LUMENS, 85 CRI, 3500K, UNV 0-10V DIMMING DRIVER	080083718290	13.05	1	48 • • • • *	¢
	22AC-LD4-34-UNV-L840-CD1- U	LED, 2'X2' ACCORD, FROSTED ACRYLIC LENS, 3400 LUMENS, 85 CRI, 4000K, UNV 0-10V DIMMING DRIVER	080083718283	13.05	1	48 • • • *	P
	22AC-LD4-23-UNV-L840-CD1- U	LED, 2'X2' ACCORD, FROSTED ACRYLIC LENS, 2300 LUMENS, 85 CRI, 4000K, UNV 0-10V DIMMING DRIVER	080083718313	13.05	1	48 • • *	¢
	22AC-LD4-23-UNV-L835-CD1- U	LED, 2'X2' ACCORD, FROSTED ACRYLIC LENS, 2300 LUMENS, 85 CRI, 3500K, UNV 0-10V DIMMING DRIVER	080083718306	13.05	1	48 • • • *	¢
	2'x4'						
~	2AC-228T5-UNV-L5835-EBT1- U	2 LAMP, 2'X4' ACCORD FROSTED ACRYLIC LENS, ELECTRONIC BALLAST, 28T5 W/NORMAL LIGHT OUTPUT & 3500K LAMPS	623961677014	36	1	12 • • *	¢
	2AC-228T5-UNV-L5841-EBT1- U	2 LAMP, 2'X4' ACCORD FROSTED ACRYLIC LENS, ELECTRONIC BALLAST, 28T5 W/NORMAL LIGHT OUTPUT & 4100K LAMPS	080083553068	36	1	14 🛛 🖌 🔸	4
	2AC-228T5-UNV-EBT1-U	2 LAMP, 2'X4' ACCORD FROSTED ACRYLIC LENS, ELECTRONIC BALLAST, 28T5 W/NORMAL LIGHT OUTPUT	080083653478	21.7	1	12 • •	¢
	2AC-232-UNV-EB81-U	2 LAMP, 2'X4' ACCORD, FROSTED ACRYLIC LENS, UNV ELECTRONIC BALLAST, 32T8	080083670987	21.3	1	24 • • *	¢
	2AC-254T5-UNV-EBT1-U	2 LAMP, 2'X4' ACCORD FROSTED ACRYLIC LENS, ELECTRONIC BALLAST, 54T5 W/NORMAL LIGHT OUTPUT	080083610655	36	1	12 • *	¢
	24AC-LD4-55-UNV-L835-CD1- U	LED, 2'X4' ACCORD, FROSTED ACRYLIC LENS, 5500 LUMENS, 85 CRI, 3500K, UNV 0-10V DIMMING DRIVER	080083718276	21.45	1	24 • • *	¢
	24AC-LD4-44-UNV-L835-CD1- U	LED, 2'X4' ACCORD, FROSTED ACRYLIC LENS, 4400 LUMENS, 85 CRI, 3500K, UNV 0-10V DIMMING DRIVER	080083717705	21.45	1	24 • • • *	¢
	24AC-LD4-44-UNV-L840-CD1- U	LED, 2'X4' ACCORD, FROSTED ACRYLIC LENS, 4400 LUMENS, 85 CRI, 4000K, UNV 0-10V DIMMING DRIVER	080083717712	21.45	1	24 • • *	¢
	24AC-LD4-55-UNV-L840-CD1- U	LED, 2'X4' ACCORD, FROSTED ACRYLIC LENS, 5500 LUMENS, 85 CRI, 4000K, UNV 0-10V DIMMING DRIVER	080083718269	21.45	1	24 • • *	¢
ArcLine Seri	es						
	2'x2'						
	22ALNG-LD4-35-UNV-L835- CD1-U	LED, 2'X2' ARCLINE, FROSTED ACRYLIC LENS, 3500 LUMENS, 85 CRI, 3500K, UNV 0-10V DIMMING DRIVER	080083717828	12.5	1	56 • • •	¢
	22ALNG-LD4-25-UNV-L835- CD1-U	LED, 2'X2' ARCLINE, FROSTED ACRYLIC LENS, 2500 LUMENS, 85 CRI, 3500K, UNV 0-10V DIMMING DRIVER	080083718771	12.5	1	56	@
	22ALNG-LD4-25-UNV-L840- CD1-U	LED, 2'X2' ARCLINE, FROSTED ACRYLIC LENS, 2500 LUMENS, 85 CRI, 4000K, UNV 0-10V DIMMING DRIVER	080083718764	12.5	1	56 • •	¢



01-0	DRIVER						
22ALNG-LD4-35-UNV-L840- CD1-U	LED, 2'X2' ARCLINE, FROSTED ACRYLIC LENS, 3500 LUMENS, 85 CRI, 4000K, UNV 0-10V DIMMING DRIVER	080083718788	12.5	1	56	• •	¢
2'x4'							
24ALNG-LD4-45-UNV-L835- CD1-U	LED, 2'X4' ARCLINE, FROSTED ACRYLIC LENS, 4500 LUMENS, 85 CRI, 3500K, UNV 0-10V DIMMING DRIVER	080083718344	20.5	1	28	•	¢
24ALNG-LD4-45-UNV-L840- CD1-U	LED, 2'X4' ARCLINE, FROSTED ACRYLIC LENS, 4500 LUMENS, 85 CRI, 4000K, UNV 0-10V DIMMING DRIVER	080083718351	20.5	1	28	• • •	¢
24ALNG-LD4-55-UNV-L835- CD1-U	LED, 2'X4' ARCLINE, FROSTED ACRYLIC LENS, 5500 LUMENS, 85 CRI, 3500K, UNV 0-10V DIMMING DRIVER	080083718320	20.5	1	28	• •	¢
24ALNG-LD4-55-UNV-L840- CD1-U	LED, 2'X4' ARCLINE, FROSTED ACRYLIC LENS, 5500 LUMENS, 85 CRI, 4000K, UNV 0-10V DIMMING DRIVER	080083718337	20.5	1	28	•	¢
★ Indicates ARRA E	igible Product 🛭 🕃 Indicates EISA Compliant Pulse Start Products 🛛 🐗	Indicates Off the Shell	f Product				

Powering Business Worldwide

	CATALOG					PALLET
	NUMBER	DESCRIPTION	UPC CODE	WEIGHT	QTY	QTY NJ IL TX CA GA
FR LED Seri	les					
	2'x2'					
	22FR-LD4-32-UNV-L835-CD1- U	PREMIUM LED LUMINAIRE, 2 X 2, 3200 LUMEN, 3500K, 0 TO 10V DIMMING	080083751747	12.5	1	48
	22FR-LD4-32-UNV-L840-CD1- U	PREMIUM LED LUMINAIRE, 2 X 2, 4000 LUMEN, 3500K, 0 TO 10V DIMMING	080083751754	12.5	1	48
GC8 Series	l					
1000	1'x4' Flanged					
	FC8-232A-UNV-EB81-U	2 LAMP, 1'X4' DRYWALL LENSED TROFFER, CEE	623961174018	12.071	1	36 • • *
	FC8IC-232A-UNV-EB81-U	LISTED ELECTRONIC BALLAST, T8 2-LAMP, IC RATED, 1'X4' DRYWALL LENSED TROFFER, CEE LISTED ELECTRONIC BALLAST, T8	080083626946	15.8	1	33
	2'x4'					
	2GC8-232A125-UNV-EB81-U	2 LAMP, 2'X4' SPECIFICATION GRADE LENSED TROFFER W/.125 LENS, CEE LISTED ELECTRONIC BALLAST, T8	622696152865	20.5	1	28 • *
	2GC8-332A-UNV-EB81-U	3 LAMP, 2'X4' SPECIFICATION GRADE LENSED TROFFER, CEE LISTED ELECTRONIC BALLAST, T8	662401730094	20.5	1	28 • • • *
	2GC8-332A125-UNV-EB81-U	3 LAMP, 2'X4' SPECIFICATION GRADE LENSED TROFFER W/.125 LENS, CEE LISTED ELECTRONIC BALLAST, 78	622696380657	20.5	1	28 • • *
	2GC8-432A-UNV-EB81-U	4 LAMP, 2'X4' SPECIFICATION GRADE LENSED TROFFER, CEE LISTED ELECTRONIC BALLAST, T8	622697823832	20.5	1	24 • *
	2GC8-432A125-UNV-EB81-U	4 LAMP, 2'X4' SPECIFICATION GRADE LENSED TROFFER W/.125 LENS, CEE LISTED ELECTRONIC BALLAST, T8	623961023187	20.5	1	24
GR8 Series						
	2'x2'					
	2GR8-2U6T8A-UNV-EB81-U	2 LAMP, 2'X2' STATIC LENSED TROFFER, CEE LISTED ELECTRONIC BALLAST, T8 U6	623961643842	11.25	1	56 • • • • • *
	2'x4'					
	GR8-232A-UNV-EB81-U	2 LAMP, 1'X4' STATIC LENSED TROFFER, CEE LISTED ELECTRONIC BALLAST, T8	662401551330	7.858	1	33 • • • • • *
	2GR8-232A125-UNV-EB81-U	2 LAMP, 2'X4' COMMERCIAL GRADE LENSED TROFFER W. 125 LENS, CEE LISTED ELECTRONIC BALLAST, T8	623961689376	20.5	1	28
	2GR8-232A-UNV-EB81-U	2 LAMP, 2'X4' STATIC LENSED TROFFER, CEE LISTED ELECTRONIC BALLAST, T8	623961759802	22.5	1	28 • • • • • •
	2GR8-332A125-UNV-EB81-U	3 LAMP, 2'X4' COMMERCIAL GRADE LENSED TROFFER W/.125 LENS, CEE LISTED ELECTRONIC BALLAST, T8	623961689697	20.5	1	24 • • *
	2GR8-332A-UNV-EB81-U	3 LAMP, 2'X4' STATIC LENSED TROFFER, CEE LISTED ELECTRONIC BALLAST, T8	662401286805	20.5	1	28 • • • • •
	2GR8-332A-UNV-EB82-U	3 LAMP, 2'X4' STATIC LENSED TROFFER, CEE LISTED ELECTRONIC BALLAST (2), T8	662401341405	22.5	1	28 • • • • •
	2GR8-432A125-UNV-EB81-U	4 LAMP, 2'X4' STATIC LENSED TROFFER, #12 .125 THICK ACRYLIC LENS, CEE LISTED ELECTRONIC BALLAST, T8	662401334247	20.5	1	24 • *
	2GR8-432A-UNV-EB81-U	4 LAMP, 2'X4' STATIC LENSED TROFFER, CEE LISTED ELECTRONIC BALLAST, T8	662401286812	20.5	1	28 • • • • • *
		4 LAMP, 2'X4' STATIC LENSED TROFFER, CEE			1	24 • • • • •



	XA										
	CATALOG NUMBER	DESCRIPTION	UPC CODE	WEIGHT	CASE QTY			۱L	тх с	CA GA	
GR LED Ser	ies										
	2'x2'										
	22GR-LD4-24-F1-UNV-L835- CD1-U	ECESLED RSED TROFFER, 2 X 2, 2400 LUMEN, 3500K, 0 TO 10V DRIVER	080083717729	8.27	1	56	•	•	•	•	¢
	22GR-LD4-24-F1-UNV-L840- CD1-U	LED RECESSED TROFFER, 2 X 2, 2400 LUMEN, 4000K, 0 TO 10V DRIVER	080083717736	8.27	1	48	•	•	•	6	¢
	22GR-LD4-32-F1-UNV-L835- CD1-U	LED RECESSED TROFFER, 2 X 2, 3200 LUMEN, 3500K, 0 TO 10V DRIVER	080083717743	8.27	1	56	•	•	• •	• *	¢
	22GR-LD4-32-F1-UNV-L840- CD1-U	LED RECESSED TROFFER, 2 X 2, 3200 LUMEN, 4000K, 0 TO 10V DRIVER	080083717750	12.4	1	56	•	•	• •	•	¢
	22GR-LD4-43-F1-UNV-L835- CD1-U	LED RECESSED TROFFER, 2 X 2, 4300 LUMEN, 3500K, 0 TO 10V DRIVER	080083718467	8.27	1	56		•	•	• *	¢
	22GR-LD4-43-F1-UNV-L840- CD1-U	LED RECESSED TROFFER, 2 X 2, 4300 LUMEN, 4000K, 0 TO 10V DRIVER	080083718481	8.27	1	56		•	•	• *	¢
	2'x4'										
	24GR-LD4-38-F1-UNV-L835- CD1-U	LED RECESSED TROFFER, 2 X 4, 3800 LUMEN, 3500K, 0 TO 10V DRIVER	080083724178	21	1	28		•	•	•	¢
	24GR-LD4-48-F1-UNV-L835- CD1-U	LED RECESSED TROFFER, 2 X 4, 4800 LUMEN, 3500K, 0 TO 10V DRIVER	080083718474	20.5	1	28	٠	٠	• •	•	¢
	24GR-LD4-48-F1-UNV-L840- CD1-U	LED RECESSED TROFFER, 2 X 4, 4800 LUMEN, 4000K, 0 TO 10V DRIVER	080083718498	20.5	1	28	•	•	• •	•	¢
	24GR-LD4-64-F1-UNV-L835- CD1-U	LED RECESSED TROFFER, 2 X 4, 6400 LUMEN, 3500K, 0 TO 10V DRIVER	080083718504	20.5	1	28		•	•		¢
	24GR-LD4-64-F1-UNV-L840- CD1-U	LED RECESSED TROFFER, 2 X 4, 6400 LUMEN, 4000K, 0 TO 10V DRIVER	080083718511	20.5	1	28	•		•	•	¢
	24GR-LD4-38-F1-UNV-L840- CD1-U	LED RECESSED TROFFER, 2 X 4, 3800 LUMEN, 4000K, 0 TO 10V DRIVER	080083728190	13	1	56		•			
	24GR-LD4-38-A-UNV-L840- CD1-U	LED RECESSED TROFFER, 2 X 4, 3800 LUMEN, 4000K, 0 TO 10V DIMMING	080083718528	19.9	1	30	•		•	•	¢

_	CATALOG NUMBER	DESCRIPTION	UPC CODE	WEIGHT	CASE QTY	PALLET QTY		_ тх	CA GA		
Encounter S	eries										
	2'x2'										
	22EN-LD2-25-UNV-L835-CD1- SVPD1-U	LED, 2'X2' ENCOUNTER, WAVESTREAM, 2500 LUMENS, 85 CRI, 3500K, UNV 0-10V DIMMING DRIVER, INTEGRAL SENSOR. AVAILABLE Q1 2016	080083753345	14	1	18			• *	•	Þ
	22EN-LD2-34-UNV-L835-CD1- SVPD1-U	LED, 2'X2' ENCOUNTER, WAVESTREAM, 3400 LUMENS, 85 CRI, 3500K, UNV 0-10V DIMMING DRIVER, INTEGRAL SENSOR. AVAILABLE Q1 2016	080083753369	14	1	18			• *	•	Ð
	22EN-LD2-25-UNV-L835-CD1- U	LED, 2'X2' ENCOUNTER, WAVESTREAM, 2500 LUMENS, 85 CRI, 3500K, UNV 0-10V DIMMING DRIVER. AVAILABLE Q1 2016	080083752409	14	1	18	•	•	• • *	•	Þ
	22EN-LD2-25-UNV-L840-CD1- U	LED, 2'X2' ENCOUNTER, WAVESTREAM, 2500 LUMENS, 85 CRI, 4000K, UNV 0-10V DIMMING DRIVER. AVAILABLE Q1 2016	080083752393	14	1	18	•	•	• • *	•	Ð
	22EN-LD2-34-UNV-L835-CD1- U	LED, 2'X2' ENCOUNTER, WAVESTREAM, 3400 LUMENS, 85 CRI, 3500K, UNV 0-10V DIMMING DRIVER. AVAILABLE Q1 2016	080083752324	14	1	18	•	•	• • *	•	Ð
	22EN-LD2-34-UNV-L840-CD1- SVPD1-U	LED, 2'X2' ENCOUNTER, WAVESTREAM, 3400 LUMENS, 85 CRI, 4000K, UNV 0-10V DIMMING DRIVER, INTEGRAL SENSOR. AVAILABLE Q1 2016	080083753352	14	1	1			• *	•	Ð
	22EN-LD2-34-UNV-L840-CD1- U	LED, 2'X2' ENCOUNTER, WAVESTREAM, 3400 LUMENS, 85 CRI, 4000K, UNV 0-10V DIMMING DRIVER. AVAILABLE Q1 2016	080083752317	14	1	18	•	•	• • *	•	Ð
	2'x4'										_
	24EN-LD2-45-UNV-L835-CD1- SVPD1-U	LED, 2'X4' ENCOUNTER, WAVESTREAM, 4500 LUMENS, 85 CRI, 3500K, UNV 0-10V DIMMING DRIVER, INTEGRAL SENSOR. AVAILABLE Q1 2016	080083753383	28	1	9			• *	•	۹Þ
	24EN-LD2-45-UNV-L835-CD1- U	LED, 2'X4' ENCOUNTER, WAVESTREAM, 4500 LUMENS, 85 CRI, 3500K, UNV 0-10V DIMMING DRIVER. AVAILABLE Q1 2016	080083752225	28	1	9	• •	•	• • *	•	Ð
	24EN-LD2-45-UNV-L840-CD1- U	LED, 2'X4' ENCOUNTER, WAVESTREAM, 4500 LUMENS, 85 CRI, 4000K, UNV 0-10V DIMMING DRIVER. AVAILABLE Q1 2016	080083752218	28	1	9	• •	•	• • *	•	Þ
	24EN-LD2-54-UNV-L835-CD1- SVPD1-U	LED, 2'X4' ENCOUNTER, WAVESTREAM, 5400 LUMENS, 85 CRI, 3500K, UNV 0-10V DIMMING DRIVER, INTEGRAL SENSOR. AVAILABLE Q1 2016	080083753406	28	1	9			• *	•	Þ
	24EN-LD2-54-UNV-L835-CD1- U	LED, 2'X4' ENCOUNTER, WAVESTREAM, 5400 LUMENS, 85 CRI, 3500K, UNV 0-10V DIMMING DRIVER. AVAILABLE Q1 2016	080083753444	28	1	9	• •	•	• • *	•	Þ
	24EN-LD2-54-UNV-L840-CD1- U	LED, 2'X4' ENCOUNTER, WAVESTREAM, 5400 LUMENS, 85 CRI, 4000K, UNV 0-10V DIMMING DRIVER. AVAILABLE Q1 2016	080083753437	28	1	9	• •	•	• • *	•	Þ
	24EN-LD2-67-UNV-L835-CD1- U	LED, 2'X4' ENCOUNTER, WAVESTREAM, 6700 LUMENS, 85 CRI, 3500K, UNV 0-10V DIMMING DRIVER. AVAILABLE Q1 2016	080083752157	28	1	9	• •	•	• • *	•	Ð
	24EN-LD2-67-UNV-L840-CD1- U	LED, 2'X4' ENCOUNTER, WAVESTREAM, 6700 LUMENS, 85 CRI, 4000K, UNV 0-10V DIMMING DRIVER. AVAILABLE Q1 2016	080083753420	28	1	9	• •	•	• • *	~ ∢	Ð



	× A	RRA Eligible 🜔 ElSA Compliant		e Shen		
	CATALOG NUMBER	DESCRIPTION	UPC CODE	WEIGHT	CASE QTY	PALLET QTY NJ IL TX CA GA
SkyRidge Se	eries					
	2'x2'					
	22SR-LD2-20-C-UNV-L835- CD1-SVPD1-U	LED, 2'X2' SKYRIDGE, WAVESTREAM, 2000 LUMENS, 85 CRI, 3500K, UNV 0-10V DIMMING DRIVER, INTEGRAL SENSOR. AVAILABLE Q1 2016	080083753277	14	1	16 🛛 🕴 \star 🗸
	22SR-LD2-20-C-UNV-L835- CD1-U	LED, 2'X2' SKYRIDGE, WAVESTREAM, 2000 LUMENS, 85 CRI, 3500K, UNV 0-10V DIMMING DRIVER. AVAILABLE Q1 2016	080083752638	14	1	16 • • • • • * •
	22SR-LD2-20-C-UNV-L840- CD1-SVPD1-U	LED, 2'X2' SKYRIDGE, WAVESTREAM, 2000 LUMENS, 85 CRI, 4000K, UNV 0-10V DIMMING DRIVER, INTEGRAL SENSOR. AVAILABLE Q1 2016	080083753260	14	1	16 🛛 🔸 🖈 🗸
	22SR-LD2-20-C-UNV-L840- CD1-U	LED, 2'X2' SKYRIDGE, WAVESTREAM, 2000 LUMENS, 85 CRI, 4000K, UNV 0-10V DIMMING DRIVER. AVAILABLE Q1 2016	080083752621	14	1	16 • • • • • * •
	22SR-LD2-29-C-UNV-L835- CD1-SVPD1-U	LED, 2'X2' SKYRIDGE, WAVESTREAM, 2900 LUMENS, 85 CRI, 3500K, UNV 0-10V DIMMING DRIVER, INTEGRAL SENSOR. AVAILABLE Q1 2016	080083753291	14	1	16 • * •
	22SR-LD2-29-C-UNV-L835- CD1-U	LED, 2'X2' SKYRIDGE, WAVESTREAM, 2900 LUMENS, 85 CRI, 3500K, UNV 0-10V DIMMING DRIVER. AVAILABLE Q1 2016	080083752584	14	1	16 • • • • • * •
	22SR-LD2-29-C-UNV-L840- CD1-SVPD1-U	LED, 2'X2' SKYRIDGE, WAVESTREAM, 2900 LUMENS, 85 CRI, 4000K, UNV 0-10V DIMMING DRIVER, INTEGRAL SENSOR. AVAILABLE Q1 2016	080083753284	14	1	16 • * •
	22SR-LD2-29-C-UNV-L840- CD1-U	LED, 2'X2' SKYRIDGE, WAVESTREAM, 2900 LUMENS, 85 CRI, 4000K, UNV 0-10V DIMMING DRIVER. AVAILABLE Q1 2016	080083752577	14	1	16 • • • • • • * •
	2'x4'					
	24SR-LD2-39-C-UNV-L835- CD1-SVPD1-U	LED, 2'X4' SKYRIDGE, WAVESTREAM, 3900 LUMENS, 85 CRI, 3500K, UNV 0-10V DIMMING DRIVER, INTEGRAL SENSOR. AVAILABLE Q1 2016	080083753307	28	1	8
	24SR-LD2-39-C-UNV-L835- CD1-U	LED, 2'X4' SKYRIDGE, WAVESTREAM, 3900 LUMENS, 85 CRI, 3500K, UNV 0-10V DIMMING DRIVER. AVAILABLE Q1 2016	080083753468	28	1	8 • • • • • * •
	24SR-LD2-39-C-UNV-L840- CD1-U	LED, 2'X4' SKYRIDGE, WAVESTREAM, 3900 LUMENS, 85 CRI, 4000K, UNV 0-10V DIMMING DRIVER. AVAILABLE Q1 2016	080083752522	28	1	8 • • • • • * •
	24SR-LD2-48-C-UNV-L835- CD1-U	LED, 2'X4' SKYRIDGE, WAVESTREAM, 4800 LUMENS, 85 CRI, 3500K, UNV 0-10V DIMMING DRIVER. AVAILABLE Q1 2016	080083752492	28	1	8 • • • • • * •
	24SR-LD2-48-C-UNV-L840- CD1-SVPD1-U	LED, 2'X4' SKYRIDGE, WAVESTREAM, 4800 LUMENS, 85 CRI, 4000K, UNV 0-10V DIMMING DRIVER, INTEGRAL SENSOR. AVAILABLE Q1 2016	080083753314	28	1	8
	24SR-LD2-48-C-UNV-L840- CD1-U	LED, 2'X4' SKYRIDGE, WAVESTREAM, 4800 LUMENS, 85 CRI, 4000K, UNV 0-10V DIMMING	080083752485	28	1	8 • • • • • * *

		DRIVER. AVAILABLE Q1 2016								
	SkyRidge Accessories									
_	STK-2-PL-10PK	2' SKYTRIM, PEARL, 10 PACK	080083713677	1.5	12	180 •	•	• 1	⊦ ∢	¢¢
	STK-4-PL-10PK	4' SKYTRIM, PEARL, 10 PACK	080083715169	1.5	12	180	•	4	⊦ ⊲	¢۵

Recessed Direct / Indirect



DESCRIPTION

CASE PALLET UPC CODE WEIGHT QTY QTY NJ IL TX CA GA

CATALOG	
NUMBER	

	NUMBER	DESCRIPTION	UPC CODE	WEIGHT	QTY			
Cruze Series	6							
	2'x2' LED							
	22CZ-LD4-24-UNV-L835-CD1- U	LED, 2'X2' CRUZE, RIBBED FROSTED ACRYLIC LENS, 2400 LUMENS, 85 CRI, 3500K, UNV 0-10V DIMMING DRIVER	080083727520	12.5	1	48 • •	••	4
	22CZ-LD4-24-UNV-L840-CD1- U	LED, 2'X2' CRUZE, RIBBED FROSTED ACRYLIC LENS, 2400 LUMENS, 85 CRI, 4000K, UNV 0-10V DIMMING DRIVER	080083727537	12.5	1	48 • •	• •	(
	22CZ-LD4-34-UNV-L835-CD1- U	LED, 2'X2' CRUZE, RIBBED FROSTED ACRYLIC LENS, 3400 LUMENS, 85 CRI, 3500K, UNV 0-10V DIMMING DRIVER	080083727483	12.5	1	56 • •	• •	(
	22CZ-LD4-34-UNV-L840-CD1- U	LED, 2'X2' CRUZE, RIBBED FROSTED ACRYLIC LENS, 3400 LUMENS, 85 CRI, 4000K, UNV 0-10V DIMMING DRIVER	080083727544	12.5	1	56 • •	••	¢
	22CZ-LD4-24-UNV-L835-CD1- SVPD1-U	LED, 2'X2' CRUZE, RIBBED FROSTED ACRYLIC LENS, 2400 LUMENS, 85 CRI, 3500K, UNV 0-10V DIMMING DRIVER, INTEGRAL SENSOR	080083737079	12.5	1	48	•	(
	22CZ-LD4-24-UNV-L840-CD1- SVPD1-U	LED, 2'X2' CRUZE, RIBBED FROSTED ACRYLIC LENS, 2400 LUMENS, 85 CRI, 4000K, UNV 0-10V DIMMING DRIVER, INTEGRAL SENSOR	080083737062	12.5	1	48	•	¢
	22CZ-LD4-34-UNV-L835-CD1- SVPD1-U	LED, 2'X2' CRUZE, RIBBED FROSTED ACRYLIC LENS, 3400 LUMENS, 85 CRI, 3500K, UNV 0-10V DIMMING DRIVER, INTEGRAL SENSOR	080083734900	12.5	1	48	•	4
	22CZ-LD4-34-UNV-L840-CD1- SVPD1-U	LED, 2'X2' CRUZE, RIBBED FROSTED ACRYLIC LENS, 3400 LUMENS, 85 CRI, 4000K, UNV 0-10V DIMMING DRIVER, INTEGRAL SENSOR	080083734917	12.5	1	48	•	¢
	22CZ-LD4-24SE-UNV-L835- CD1-U	LED, 2'X2' CRUZE, RIBBED FROSTED ACRYLIC LENS, 2400 LUMENS, SE, 85 CRI, 3500K, UNV 0- 10V DIMMING DRIVER	080083754243	12.5	1	48 • •	••	¢
	22CZ-LD4-24SE-UNV-L840- CD1-U	LED, 2'X2' CRUZE, RIBBED FROSTED ACRYLIC LENS, 2400 LUMENS, SE, 85 CRI, 4000K, UNV 0- 10V DIMMING DRIVER	080083754236	12.5	1	48 • •	••	¢
	22CZ-LD4-32SE-UNV-L835- CD1-U	LED, 2'X2' CRUZE, RIBBED FROSTED ACRYLIC LENS, 3200 LUMENS, SE, 85 CRI, 3500K, UNV 0- 10V DIMMING DRIVER	080083754229	12.5	1	48 • •	••	\$
	22CZ-LD4-32SE-UNV-L840- CD1-U	LED, 2'X2' CRUZE, RIBBED FROSTED ACRYLIC LENS, 3200 LUMENS, SE, 85 CRI, 4000K, UNV 0- 10V DIMMING DRIVER	080083754212	12.5	1	48 • •	••	4
	2'x4' LED							
	24CZ-LD4-40-UNV-L835-CD1- U	LED, 2'X4' CRUZE, RIBBED FROSTED ACRYLIC LENS, 4000 LUMENS, 85 CRI, 3500K, UNV 0-10V DIMMING DRIVER	080083727490	20.5	1	28 • •	••	4
	24CZ-LD4-40-UNV-L840-CD1- U	LED, 2'X4' CRUZE, RIBBED FROSTED ACRYLIC LENS, 4000 LUMENS, 85 CRI, 4000K, UNV 0-10V DIMMING DRIVER	080083727513	27.5	1	28 • •	••	¢
	24CZ-LD4-50-UNV-L835-CD1- U	LED, 2'X4' CRUZE, RIBBED FROSTED ACRYLIC LENS, 5000 LUMENS, 85 CRI, 3500K, UNV 0-10V DIMMING DRIVER	080083727506	20.5	1	28 • •	••	¢
	24CZ-LD4-50-UNV-L840-CD1- U	LED, 2'X4' CRUZE, RIBBED FROSTED ACRYLIC LENS, 5000 LUMENS, 85 CRI, 4000K, UNV 0-10V DIMMING DRIVER	080083727476	20.5	1	28 • •	••	¢
	24CZ-LD4-40-UNV-L840-CD1- SVPD1-U	LED, 2'X4' CRUZE, RIBBED FROSTED ACRYLIC LENS, 4000 LUMENS, 85 CRI, 4000K, UNV 0-10V DIMMING DRIVER, INTEGRAL SENSOR	080083737086	20.5	1	28	•	¢
	24CZ-LD4-50-UNV-L835-CD1- SVPD1-U	LED, 2'X4' CRUZE, RIBBED FROSTED ACRYLIC LENS, 5000 LUMENS, 85 CRI, 3500K, UNV 0-10V DIMMING DRIVER, INTEGRAL SENSOR	080083737116	20.5	1	28	•	¢
	24CZ-LD4-40SE-UNV-L835- CD1-U	LED, 2'X4' CRUZE, RIBBED FROSTED ACRYLIC LENS, 4000 LUMENS, SE, 85 CRI, 3500K, UNV 0- 10V DIMMING DRIVER	080083754205	20.5	1	28 • •	• •	(
	24CZ-LD4-40SE-UNV-L840- CD1-U	LED, 2'X4' CRUZE, RIBBED FROSTED ACRYLIC LENS, 4000 LUMENS, SE, 85 CRI, 4000K, UNV 0- 10V DIMMING DRIVER	080083754199	20.5	1	28 • •	••	4
	24CZ-LD4-50SE-UNV-L835- CD1-U	LED, 2'X4' CRUZE, RIBBED FROSTED ACRYLIC LENS, 5000 LUMENS, SE, 85 CRI, 3500K, UNV 0- 10V DIMMING DRIVER	080083754182	20.5	1	28 • •	••	4
	24CZ-LD4-50SE-UNV-L840- CD1-U	LED, 2'X4' CRUZE, RIBBED FROSTED ACRYLIC LENS, 5000 LUMENS, SE, 85 CRI, 4000K, UNV 0- 10V DIMMING DRIVER	080083754175	20.5	1	28 • •	••	4



	CATALOG NUMBER	DESCRIPTION	UPC CODE	WEIGHT	CASE QTY	PALLE QTY		IL	тх	СА	GA		
RDI Ovation	n Series												
	2'x2' - Center Mount												
	2RDI-217RP-UNV-EB81-U	2 LAMP, 2'X2' ROUND PERFORATED LAMP SHIELDS, CENTER MOUNT, CEE LISTED ELECTRONIC BALLAST, T8	622696299461	14.2	1	28			•	•	*	P 4	¢
	2RDI-317RP-UNV-EB81-U	3 LAMP, 2'X2' ROUND PERFORATED LAMP SHIELDS, CENTER MOUNT, CEE LISTED ELECTRONIC BALLAST, T8	662401814206	5.706	1	28	•		•		*	r •	()
	2'x4' - Center Mount												_
	2RDI-228T5RP-UNV-EBT1-U	2 LAMP, 2'X4' ROUND PERFORATED LAMP SHIELD, CENTER MOUNT, CEE LISTED ELECTRONIC BALLAST, T5	622697241193	23.36	1	14		•		•	*	r •	¢
	2RDI-232RP-UNV-EB81-U	2 LAMP, 2'X4' ROUND PERFORATED LAMP SHIELD, CENTER MOUNT, CEE LISTED ELECTRONIC BALLAST, T8	622696409877	36	1	8		•	•	•	• *	r •	¢
	2RDI-332RP-UNV-EB81-U	3 LAMP, 2'X4' ROUND PERFORATED LAMP SHIELD, CENTER MOUNT, CEE LISTED ELECTRONIC BALLAST, T8	662401732708	36	1	14	•	•	•	•	*	r •	¢
	2RDI-332RP-UNV-EB82-U	3 LAMP, 2'X4' ROUND PERFORATED LAMP SHIELD, CENTER MOUNT, CEE LISTED ELECTRONIC BALLAST (2), T8	622696299065	37	1	14	•	•		•	• *	- ◄	¢

Recessed

Accessory

Jeeeeeij												
	Accessory											
	A12-100-22GP-U	2'X2' #12 LENS FOR G, GR8, GC & GC8 SERIES	662400106357	1.526	5	300	•	٠			•	*
	A12-100-242G-U	2'X4' #12 LENS FOR G, GR8, GC & GC8 SERIES	662400106227	2.151	20	200	٠	٠	٠	٠	٠	*
	A12-125-24GC-U	2'X4' #12 .125 LENS FOR G, GR8, GC & GC8 SERIES	662400230144	2.8	200	200					٠	*
	EQ-CLIP-U	T-BAR SAFETY CLIP FOR TROFFERS AND OVATION SERIES - ORDER 4 PER FIXTURE	662400107194	0.017	4500	81000	•		•	٠	٠	*
	FCS-22W-U	2'X2' WHITE STEEL FLANGE KIT FOR G, GR8, GC8, GR5	662400105978	3.867	1	418					•	*
	FCS-24W-U	2'X4' WHITE STEEL FLANGE KIT, FOR 2G, 2GR8, 2GC8 & 2GR5 SERIES	662400105985	2.806	1	418				٠	٠	*
	FCTKA-22W-U	2'X2' WHITE STEEL FLANGE KIT FOR 2GR8, 2GC8 & 2GR5 SERIES	080083617166	2.1	1	1					٠	
	FCTKA-24W-U	2'X4' WHITE STEEL FLANGE KIT FOR 2GR8, 2GC8 & 2GR5 SERIES	080083608423	2.635	1	200		٠			٠	
	2GR8-4-A-W/SPGL-FRM	2'X4' REPLACEMENT FRAME & LENS FOR 2G & 2GR8 SERIES	622697133917	4.4	6	48					•	*
	T3A-END-E.Q.BRACKET- PARTS-BAG	EQ CLIPS FOR USE ON FIXTURE ENDS. INCLUDES FOUR SCREWS AND BRACKETS.	662400107279	0.154	24	2880				•	•	*
urface												

Surface Surface Mount Kit

2'x2' SK-22-WS SK-22-WT	2' X 2' UNIVERSAL SURFACE MOUNT KIT, SHALLOW 2' X 2' UNIVERSAL SURFACE MOUNT KIT, TALL	080083719402 080083719396	12.4 14.1	1	16 • • • • ★ ④ 14 • • • • ★ ④
2'x4' SK-24-WS SK-24-WT	2' X 4' UNIVERSAL SURFACE MOUNT KIT, SHALLOW 2' X 4' UNIVERSAL SURFACE MOUNT KIT, TALL	080083719389 080083719372	21.3 23.9	1 1	7 ● ● ★ Φ 7 ● ● ★ Φ



	CATALOG				CASE	PALLET
	NUMBER	DESCRIPTION	UPC CODE	WEIGHT	QTY	QTY NJ IL TX CA GA
odular S	urface					
	2'x2'					
	2M-2U6T8A-UNV-EB81-U	2 U-LAMP, 2'X2' SURFACE MODULAR, CEE LISTED ELECTRONIC BALLAST, T8	662401879502	11.232	1	48 • • • *
	2'x4'					
	2M-332A-UNV-EB81-U	3 LAMP, 2'X4' SURFACE MODULAR, CEE LISTED ELECTRONIC BALLAST, T8	662401793532	32	1	26 • *
	2M-432A-UNV-EB81-U	4 LAMP, 2'X4' SURFACE MODULAR, CEE LISTED ELECTRONIC BALLAST, T8	662401812486	33.2	1	20 • *
inear ED						
	WSL					
	4WSL-LD2-40-SRS-UNV-L835- CD1-U	LED, 4', WSL LINEAR, WAVESTREAM, 4000 LUMENS, 85 CRI, 3500K, UNV 0-10V DIMMING DRIVER.	€Ì€EÌHÏÏJÍÎÏ	13	1	24
	4WSL-LD2-40-SRS-UNV-L840- CD1-U		€Ì€€ÈHÏÏJÎÍJ	13	1	24
	8WSL-LD2-80-SRS-UNV-L835- CD1-U	LED, 8', WSL LINEAR, WAVESTREAM, 8000 LUMENS, 85 CRI, 3500K, UNV 0-10V DIMMING DRIVER.	€Ì€EÌHÏÏJÍÍ€	26	1	24 • *
	8WSL-LD2-80-SRS-UNV-L840- CD1-U		€Ì€€ÌHÏÏJÎI(6 26	1	24
raparou	nd					
pecificatio	n Wraparound					
	4' - 2 Lamp WS-232A-UNV-ER81-U	2 LAMP, 4' SPECIFICATION WRAP, PROGRAM RAPID START ELECTRONIC BALLAST, T8	622697665234	11.22	1	48 • • *
	4' - 3 Lamp WS-332A-UNV-EB81-U	3 LAMP, 4' SPECIFICATION WRAP, CEE LISTED	662401191345	10.25	1	24
	W3-352A-0IVV-LB01-0	ELECTRONIC BALLAST, T8	002401101040	10.23	ļ	27
	4' - 4 Lamp					
	WS-432A-UNV-EB81-U	4 LAMP, 4' SPECIFICATION WRAP, CEE LISTED ELECTRONIC BALLAST, T8	662401191338	15.59	1	24 • • *
	Replacement Lens					
	WS-2A-U	2 LAMP, 4' WRAPAROUND LENS FOR WS SERIES	662400106302	3.072	1	48 • • • • *



	CATALOG NUMBER	DESCRIPTION	UPC CODE	WEIGHT	CASE QTY	PALLET QTY NJ IL TX CA GA
Commercia	al Wraparound					
	2' - 2 Lamp WN-217A-UNV-EB81-U	2 LAMP, 2' WRAPAROUND, CEE LISTED ELECTRONIC BALLAST, T8	080083518852	4.154	1	180 • • • • • *
	4' - 2 Lamp					
-	WN-232A-UNV-EB81-U	2 LAMP, 4' SURFACE COMMERCIAL WRAPAROUND, CEE LISTED ELECTRONIC BALLAST, T8	080083518845	5.19	1	50 • • • • • * 🕸
	WN-232A-UNV-ER81-U	2 LAMP, 4' SURFACE COMMERCIAL WRAPAROUND, PROGRAM RAPID START ELECTRONIC BALLAST, T8	080083545766	9.6	1	180 • • • *
	4' - 3 Lamp WN-332A-UNV-EB81-U	3 LAMP, 4' SURFACE COMMERCIAL WRAPAROUND, CEE LISTED ELECTRONIC BALLAST, T8	080083518524	8.602	1	54 • • • • *
	4' - 4 Lamp WN-432A-UNV-EB81-U	4 LAMP, 4' SURFACE COMMERCIAL WRAPAROUND, CEE LISTED ELECTRONIC BALLAST, T8	080083518517	7.158	1	54 • • • • • * @
	8' - 4 Lamp 8TWN-232A-UNV-EB81-U	4 LAMP, 8' WRAPAROUND, CEE LISTED ELECTRONIC BALLAST, T8	080083518487	21.98	1	90 • • • • • *
	Replacement Lens					
	WN-2A-U	WN SERIES - 2 LAMP REPLACEMENT LENS	080083517749		1	120 • • • *
	WN-4A-U	WN SERIES - 4 LAMP REPLACEMENT LENS	080083517756	3.269	1	54 • • • *

Commercial Softside Cloud

2' - 2 Lamp WSC-232-D-W-UNV-EB81-U	2 LAMP, 2' SOFTSIDE CLOUD, CEE LISTED ELECTRONIC BALLAST, T8	080083523610	12.6	1	28 • • *
4' - 2 Lamp WSC-432-D-W-UNV-EB81-U	2 LAMP, 4' SOFTSIDE CLOUD, CEE LISTED ELECTRONIC BALLAST, T8	080083523627	17.1	1	21 • • • *
Replacement Lens					
WSC-2A-U	2 LAMP, 4' REPLACEMENT PUFF REPLACEMENT LENS	080083587506	6.5	1	28 • *
WSC-4A-U	4 LAMP, 4' REPLACEMENT PUFF REPLACEMENT	080083587490	6.5	1	30 • ★



* Indicates ARRA Eligible Product 🕼 Indicates EISA Compliant Pulse Start Products 🐠 Indicates Off the Shelf Product

LENS

	CATALOG NUMBER	DESCRIPTION	UPC CODE	WEIGHT	CASE I QTY	PALLET QTY	IL [.]	тх	CA 🤅	A	
Residential	Wraparound										
	2' - 2 Lamp WN-217A-120V-REB1-U	2 LAMP, 2' WRAPAROUND, 120V RESIDENTIAL, T8	080083523269	4.924	1	180			•	• *	
	4' - 2 Lamp WN-232A-120V-REB1-U	2 LAMP, 4' WRAPAROUND, 120V RESIDENTIAL, T8	080083523276	5.467	1	180			• •	*	
	4' - 4 Lamp WN-432A-120V-REB1-U	4 LAMP, 4' WRAPAROUND, 120V RESIDENTIAL ELECTRONIC BALLAST, T8	080083523283	14	1	54			•	*	
Economy W	raparound										

4' - 2 Lamp WE-232A-UNV-EB81-U	2 LAMP, 4' WRAPAROUND CEE LISTED ELECTRONIC BALLAST, T8	662401234493	8.288	1	96 • • *
Replacement Lens WE-A-U	WE SERIES - 2 LAMP REPLACEMENT LENS	662401640881	1.716	1	132

Wall Brackets

BE Wall Brackets

BC Wall Bra	4' - 2 Lamp BEU-232-UNV-EB81-U BE-232-UNV-EB81-U	2 LAMP, 4' WALL BRACKET, CEE LISTED CEE LISTED ELECTRONIC BALLAST, T8 W/UPLIGHT 2 LAMP, 4' STEEL WALL BRACKET, CEE LISTED ELECTRONIC BALLAST, T8	622696153060 14.192 662401715107 10.195	1 1	40 • • • • * 40 • • • • • *
	2' - 2 Lamp BC-217-UNV-EB81-U	2 LAMP, 2' WALL BRACKET, CEE LISTED ELECTRONIC BALLAST, T8	662401753703 4.325	1	72 • • • *
	4' - 2 Lamp BC-232-UNV-EB81-U	2 LAMP, 4' ALL PURPOSE WALL BRACKET, CEE LISTED ELECTRONIC BALLAST, T8	662401620364 8.45	1	54 • • • • • *



DESCRIPTION

CATALOG	
NUMBER	

CASE PALLET UPC CODE WEIGHT QTY QTY NJ IL TX CA GA

Paralux III High Performance EP3GAX Series

2'x2' - 9 Cell					
AP32U	2 U-LAMP, 2'X2' STATIC PARABOLIC, 9 CELL, SEMI SPECULAR/LOW IRIDESCENT HAZE 3" LOUVER, CEE LISTED ELECTRONIC BALLAST, T8 W/LAMPS & FLEX	080083520176	16.1	1	32 • * *
2EP3GAVX-2U6T8S33I-UNV- EB81-U	2 U-LAMP, 2'X2' AIR SUPPLY PARABOLIC, W/VANES, 9 CELL, SEMI SPECULAR/LOW IRIDESCENT HAZE 3" LOUVER, CEE LISTED ELECTRONIC BALLAST, T8	080083520220	14.3	1	40 • • • * •
2EP3GX-2U6T8S33I-UNV- EB81-U	2 U-LAMP, 2'X2' STATIC PARABOLIC, 9 CELL, SEMI SPECULAR/LOW IRIDESCENT HAZE 3" LOUVER, CEE LISTED ELECTRONIC BALLAST, T8	080083520145	7.773	1	36 • • • • • * 🐠
2EP3GX-317S33I-UNV-EB81-U	3 LAMP, 2'X2' STATIC PARABOLIC, 9 CELL, SEMI SPECULAR/LOW IRIDESCENT HAZE 3" LOUVER, CEE LISTED ELECTRONIC BALLAST, T8	080083520084	14.3	1	40 • • * *
2'x4' - 12 Cell					
2EP3GX-232S26I-UNV-EB81-U	2 LAMP, 2'X4' STATIC PARABOLIC, 12 CELL, SEMI SPECULAR/LOW IRIDESCENT HAZE 3" LOUVER, CEE LISTED ELECTRONIC BALLAST, T8	080083520169	27.36	1	20
2'x4' - 18 Cell					
АРЗ	3 LAMP, 2'X4' AIR SUPPLY PARABOLIC W/VANES, 18 CELL, SEMI SPECULAR/LOW IRIDESCENT HAZE 3" LOUVER, CEE LISTED ELECTRONIC BALLAST, T8 W/LAMPS & FLEX	622696199785	27.36	1	16 🕴 🔸 🕸
2EP3GAVX-332S36I-UNV- EB81-U	3 LAMP, 2'X4' AIR SUPPLY PARABOLIC, W/L, SEMI SPECULAR/LOW VANES, 18 CELIRIDESCENT HAZE 3" LOUVER, CEE LISTED ELECTRONIC BALLAST, T8	662401000685	27.36	1	20 • • * *
2EP3GAX-332S36I-UNV-EB81- U	3 LAMP, 2'X4' AIR SUPPLY PARABOLIC, 18 CELL, SEMI SPECULAR/LOW IRIDESCENT HAZE 3" LOUVER, CEE LISTED ELECTRONIC BALLAST, 78	662401339785	27.36	1	20
2EP3GX-232S36I-UNV-EB81-U	2 LAMP, 2'X4' STATIC PARABOLIC, 18 CELL, SEMI SPECULAR/LOW IRIDESCENT HAZE 3" LOUVER, CEE LISTED ELECTRONIC BALLAST, T8	080083520237	27.36	1	20 • *
2EP3GX-332S36I-UNV-EB81-U	3 LAMP, 2'X4' STATIC PARABOLIC, 18 CELL, SEMI SPECULAR/LOW IRIDESCENT HAZE 3" LOUVER, CEE LISTED ELECTRONIC BALLAST, T8	662401012084	27.36	1	20 • • • • * 🕸
2EP3GX-332S36I-UNV-EB82-U	3 LAMP, 2'X4' STATIC PARABOLIC, 18 CELL, SEMI SPECULAR/LOW IRIDESCENT HAZE 3" LOUVER, TWO - CEE LISTED ELECTRONIC BALLAST, T8	662401339761	27.36	1	20 • • • *
2'x4' - 32 Cell					
2EP3GX-432S48I-UNV-EB81-U	4 LAMP, 2'X4' STATIC PARABOLIC, 32 CELL, SEMI SPECULAR/LOW IRIDESCENT HAZE 3" LOUVER, CEE LISTED ELECTRONIC BALLAST, T8 W/LAMPS	080083520206	27.36	1	20 • *
 Chicago Approved - 2'	x2' 9 Coll				
ATW-SW4-2EP3GAVX-	2 U-LAMP, 2'X2' AIR SUPPLY PARABOLIC	623961053474	16.47	1	32 • *
2U6T8S33I-UNV-EB81-U	W/VANES, 9 CELL SEMI SPECULAR/LOW IRIDESCENT HAZE 3" LOUVER, ELECTRONIC BALLAST, T& CHICAGO PLENUM APPROVED	020001000474	10.47	ſ	



BALLAST, T8, CHICAGO PLENUM APPROVED

	CATALOG NUMBER	DESCRIPTION	UPC CODE	WEIGHT		PALLET QTY NJ IL TX CA GA
Advanced	Retrofit Kit Techr	nology (ART)				
Architectura	I Kits - ARCDUO					
	2'x2' Architectural					
HANNA HANNA	ART-2ARC-217L-UNV-EB81-U	ARCDUO 2' X 2' RETROFIT KIT, 2-LAMP, DIRECT DUAL LENS ARCHITECTURAL DOOR WITH WHITE REFLECTOR, PRE-WIRED AND ASSEMBLED TO CEE LISTED BALLAST, READY-SET QUICK INSTALL FEATURE, UNIT PACK	080083590742	26.04	1	40 • *
27	2'x4' Architectural					
	ART-2ARC-232L-UNV-HB81-U	ARCDUO 2' X 4' RETROFIT KIT, 2-LAMP, DIRECT DUAL LENS ARCHITECTURAL DOOR WITH WHITE REFLECTOR, PRE-WIRED AND ASSEMBLED CEE LISTED HIGH PERFORMANCE BALLAST, READY- SET QUICK INSTALL FEATURE, UNIT PACK	080083609888	26.04	1	10
Troffer / Para	abolic Kits					
	2'x4' Commercial ART-2CRK-232-W-UNV-EB81- U	COMMERCIAL 2' X 4' RETROFIT KIT, 2-LAMP, WHITE REFLECTOR, PRE-WIRED INSTANT START SOCKETS TO CEE LISTED BALLAST, UNIT PACK	080083590711	7	1	20 🛛 🔹 🔹 🕸
Architectura	I Kits - CRUZE					
*	2'x4' Architectural					
	ART-2CRZ-232L-UNV-HB81-U	CRUZE 2' X 4' RETROFIT KIT, 2-LAMP, DIRECT/INDIRECT CENTER BASKET LENS DOOR AND WHITE REFLECTOR, PRE-WIRED AND ASSEMBLED CEE LISTED HIGH PERFORMANCE BALLAST, READY-SET QUICK INSTALL FEATURE, UNIT PACK	080083609895	26.04	1	10
Optica Kits						
24	2'x4' High Performance	e - 12 Cell				
-	ART-20P-232-UNV-HB81-U	OPTICAHP 2' X 4' RETROFIT KIT, 2-LAMP, 12-CELL FACETED STRAIGHT BLADE DOOR WITH WHITE REFLECTOR, PRE-WIRED AND ASSEMBLED CEE LISTED HIGH PERFORMANCE BALLAST, READY-	080083608348	14.74	1	10

SET QUICK INSTALL FEATURE, UNIT PACK

Strip

Contraction of the local division of the loc



Please reference the Cooper Lighting Stock Guide Terms and Conditions page. Pictures are a representation of product categories and may not illustrate the exact skus listed. Product information is subject to change without notice. Consult factory representative for additional information and inventory details. Visit www.cooperlighting.com for more product information.

	CATALOG NUMBER	DESCRIPTION	UPC CODE	WEIGHT	CASE QTY	PALLET QTY		∟тх	CA	GA	
LED											
	SNLED Base										
	2SNLED-LD4-24SL-UNV-L835- CD1-U	2 FT., LINEAR LED STRIPLIGHT, 2400 LUMEN, 3500K, 0 - 10V DIMMABLE DRIVER	080083729463	3.3	1	168				•	*
	2SNLED-LD4-24SL-UNV-L840- CD1-U	2 FT., LINEAR LED STRIPLIGHT, 2400 LUMEN, 4000K, 0 - 10V DIMMABLE DRIVER	080083730032	3.3	1	168			•	•	*
	4SNLED-LD4-28SL-UNV-L835- CD1-U	4 FT., LINEAR LED STRIPLIGHT, 2800 LUMEN, 3500K, 0 - 10V DIMMABLE DRIVER	080083730001	4.984	1	81	•	•	•	•	*
	4SNLED-LD4-28SL-UNV-L840- CD1-U	4 FT., LINEAR LED STRIPLIGHT, 2800 LUMEN, 4000K, 0 - 10V DIMMABLE DRIVER	080083729999	4.984	1	81	•	•	•	•	*
	4SNLED-LD4-32SL-UNV-L835- CD1-U	4 FT., LINEAR LED STRIPLIGHT, 3200 LUMENS, 3500K, 0 - 10V DIMMABLE DRIVER	080083729968	4.984	1	81	• •	•	•	•	*
	4SNLED-LD4-32SL-UNV-L840- CD1-U	4 FT., LINEAR LED STRIPLIGHT, 3200 LUMENS, 4000K, 0 - 10V DIMMABLE DRIVER	080083729982	4.984	1	81	• •		•	•	*
	4SNLED-LD4-48SL-UNV-L835- CD1-U	4 FT., LINEAR LED STRIPLIGHT, 4800 LUMENS, 3500K, 0 - 10V DIMMABLE DRIVER	080083729470	4.984	1	81	• •		•	•	*
and the second	SNLED Lensed										
1 P	4SNLED-LD4-27SL-LW-UNV- L840-CD1-U	4 FT., LINEAR LED STRIPLIGHT WITH FROST LENS, 2700 LUMEN, 4000K, 0 - 10V DIMMABLE DRIVER	080083730025	6.6	1	81	•	•	•		*
	4SNLED-LD4-30SL-LN-UNV- L835-CD1-U	4 FT., LINEAR LED STRIPLIGHT WITH SEMI-FROST LENS, 3000 LUMENS, 3500K, 0 - 10V DIMMABLE DRIVER	080083729159	6.6	1	81	•		•		*
	4SNLED-LD4-30SL-LN-UNV- L840-CD1-U	4 FT., LINEAR LED STRIPLIGHT WITH SEMI-FROST LENS, 3000 LUMENS, 4000K, 0 - 10V DIMMABLE DRIVER	080083729975	6.6	1	81	•		•	•	*
	4SNLED-LD4-41SL-LW-UNV- L835-CD1-U	4 FT., LINEAR LED STRIPLIGHT WITH FROST LENS, 4100 LUMENS, 3500K, 0 - 10V DIMMABLE DRIVER	080083730018	6.6	1	81	• •		•	•	*
	4SNLED-LD4-46SL-LN-UNV- L835-CD1-U	4 FT., LINEAR LED STRIPLIGHT WITH SEMI-FROST LENS, 4600 LUMENS, 4000K, 0 - 10V DIMMABLE DRIVER	080083730049	6.6	1	81			•	•	*
	4SNLED-LD4-46SL-LC-UNV- L835-CD1-U	4 FT., LINEAR LED STRIPLIGHT WITH CLEAR LENS, 4600 LUMENS, 3500K, 0 - 10V DIMMABLE DRIVER	080083730056	6.6	1	81	•	•	•	•	*

	CATALOG		•			PALLET
	NUMBER	DESCRIPTION	UPC CODE	WEIGHT	QTY	QTY NJ IL TX CA GA
Commercial	Strip					
	2' - 78 SSF-217-UNV-EB81-U	2 LAMP, 2' STANDARD STRIP, CEE LISTED ELECTRONIC BALLAST, T8, FLIP-UP SOCKETS	080083519613	3.012	1	180
	3' - T8 SSF-225-UNV-EB81-U	2 LAMP, 3' STANDARD STRIP, CEE LISTED ELECTRONIC BALLAST, T8, FLIP-UP SOCKETS	080083519521	4.145	1	90 • • • • • *
	4' - T5HO SSF-254T5-UNV-EBT1-U	2 LAMP, 4' STANDARD STRIP, UNIVERSAL PROGRAM RAPID START ELECTRONIC BALLAST, T5HO, FLIP-UP SOCKETS	080083552511	5.4	1	190 • • • • *
	4' - 78 SSF-132-UNV-EB81-U	1 LAMP, 4' STANDARD STRIP, CEE LISTED ELECTRONIC BALLAST, T8, FLIP-UP SOCKETS	080083519637	5.475	1	90 • • • • •
	SSF-232-UNV-EB81-U	2 LAMP, 4' STANDARD STRIP, CEE LISTED	080083519590	5.6	1	90 • • • • • * 🐠
~	SSF-232-UNV-EB81/PLUS-U	ELECTRONIC BALLAST, T8, FLIP-UP SOCKETS 2 LAMP, 4' STANDARD STRIP, T8 INSTANT START CEE LISTED HBF, FLIP-UP SOCKETS	080083571819	2.717	1	190 • • *
	SSF-232-UNV-ER81-U	2 LAMP, 4' STANDARD STRIP, UNIVERSAL PROGRAM RAPID START ELECTRONIC BALLAST, T8, FLIP-UP SOCKETS	080083620845	5.4	1	190 • • • • *
1000	4' - T12					
	SSF-248HO-120V-EB21-U	2 LAMP, 4' HIGH OUTPUT STANDARD STRIP, ELECTRONIC T12, FLIP-UP SOCKETS	080083519491	12	1	190
	8' - 78					
	8TSSF-132-UNV-EB81-U	2 LAMP, TANDEM 8' STANDARD STRIP, CEE LISTED ELECTRONIC BALLAST, T8, FLIP-UP SOCKETS	080083519729	11.4	1	72 • • • *
	8TSSF-232-UNV-EB81-U	4 LAMP, TANDEM 8' STANDARD STRIP, CEE LISTED ELECTRONIC BALLAST, T8, FLIP-UP SOCKETS	080083519682	11.4	1	72 • • • • • • •
	8TSSF-232-UNV-ER81-U	4 LAMP, 8' STANDARD STRIP, UNIVERSAL PROGRAM RAPID START ELECTRONIC BALLAST, T8, FLIP-UP SOCKETS	080083620852	11.4	1	50 •
	8' - T12					
	SSF-296-120V-EB21-U	2 LAMP, 8' STANDARD STRIP, ELECTRONIC BALLAST, T12, FLIP-UP SOCKETS	080083519279	12	1	50 • • *
	SSF-296-UNV-EB81-U	2 LAMP, 8' STANDARD STRIP, ELECTRONIC BALLAST, T8, FLIP-UP SOCKETS	080083519569	12	1	72 • • • • • *
	SSF-296HO-120V-EB21-U	2 LAMP, 8' HIGH OUTPUT STANDARD STRIP, ELECTRONIC BALLAST, T12, FLIP-UP SOCKETS	080083521395	12	1	50 • • • • • *
	Accessory					
	1/4-TN-FSTN-U	1/4 TURN FASTENER	662400106876	0.018	24	10000 • • • *
	GRP-SSF-U	GRIPPER FOR USE W/SSF, IAF & ICF SERIES EXCEPT IA/IC - HO SERIES	080083519262		50	600 • • *
	SSF-ASY-4-B	ASYMMETRIC REFLECTOR FOR SSF STRIPS (4')	080083519187	1.615	15	900
	WG/SSF-4FT-B	4' WHITE WIRE GUARD FOR USE W/SSF SERIES ONLY	662400106647	0.646	24	192 • • • • •



NUME	LOG BER	DESCRIPTION	UPC CODE	WEIGHT	CASE QTY	PALLET QTY NJ IL TX CA GA
ommercial Narr	ow Strip					
100	E D Lensed D-LENS-LN-4FT-U	4' LINEAR LED LENS FOR SNLED, NARROW DISTRIBUTION	080083699940	2.3	1	91 • • • *
2'-7 SNF-1	"8 17-UNV-EB81-U	1 LAMP, 2' NARROW STRIP, CEE LISTED ELECTRONIC BALLAST, T8, FLIP-UP SOCKETS	080083519897	2.402	1	360 • • • • • * 4
3'- 7 SNF-1	-8 25-UNV-EB81-U	1 LAMP, 3' NARROW STRIP, CEE LISTED ELECTRONIC BALLAST, T8, FLIP-UP SOCKETS	080083519873	2.975	1	380 • • • • • *
	78 32-UNV-EB81-U 32-UNV-EB81-U	1 LAMP, 4' NARROW STRIP, CEE LISTED ELECTRONIC BALLAST, T8, FLIP-UP SOCKETS 2 LAMP, 4' NARROW STRIP, CEE LISTED ELECTRONIC BALLAST, T8, FLIP-UP SOCKETS	080083519859 080083519750		1	320 • • • • • • ★ ≪ 84 • • • ★ ≪
8' - 1 8tsnf	5 -254T5-UNV-EBT1-U	4 LAMP, TANDEM 8' NARROW STRIP, UNIVERSAL PROGRAM RAPID START BALLAST	080083603008	11.4	1	126 • • • *
8'- 7 8TSNF	8 132-UNV-EB81-U	2 LAMP, TANDEM 8' NARROW STRIP, CEE LISTED ELECTRONIC BALLAST, T8, FLIP-UP SOCKETS	080083519927	11.4	1	280 • • • • • * 4
	e ssory NF-4FT-B	4' WHITE WIRE GUARD FOR USE W/SNF SERIES ONLY	662400106630	0.72	30	240 • • • • •
iggered Strip						
3' SSL-2	25-UNV-EB81-U	2 LAMP, 3' STAGGERED STRIP, CEE LISTED ELECTRONIC BALLAST, T8	662401715138	7.91	1	90

4' SSL-232-UNV-EB81-U

2 LAMP, 4' STAGGERED STRIP, CEE LISTED

ELECTRONIC BALLAST, T8

Industrial



662401715114 7.606 1 190

Please reference the Cooper Lighting Stock Guide Terms and Conditions page. Pictures are a representation of product categories and may not illustrate the exact skus listed. Product information is subject to change without notice. Consult factory representative for additional information and inventory details. Visit www.cooperlighting.com for more product information.

		RRA Eligible ElSA Compliant	•									
	CATALOG NUMBER	DESCRIPTION	UPC CODE	WEIGHT	CASE QTY	PALLE QTY	T NJ	IL T	х са	GA		
Steeler LED												
	12,000 Lumen SSLED-LD1-12-W-UNV-L840- CD1-U	ROUND 12,000 LUMENS, UNV, WIDE, 4000K, 0-10V	080083752904	. 17	1	8				• •	•	¢
	18,000 Lumen											_
	SSLED-LD1-18-M-UNV-L840- CD1-U	ROUND 18,000 LUMENS, UNV, MEDIUM, 4000K, 0- 10V	080083752928	17	1	8				• *	r -	¢
	SSLED-LD1-18-M-UNV-L850- CD1-U	ROUND 18,000 LUMENS, UNV, MEDIUM, 5000K, 0- 10V	080083752911	17	1	8				• *	r •	¢
	SSLED-LD1-18-W-UNV-L840- CD1-U	ROUND 18,000 LUMENS, UNV, WIDE, 4000K, 0-10V	080083752898	17	1	8				• *	r •	¢
	SSLED-LD1-18-W-UNV-L850- CD1-U	ROUND 18,000 LUMENS, UNV, WIDE, 5000K, 0-10V	080083752881	17	1	8				• *	r •	¢
	24,000 Lumen											_
	SSLED-LD1-24-M-UNV-L840- CD2-U	ROUND 24,000 LUMENS, UNV, MEDIUM, 4000K, 0- 10V	080083752959	18.2	1	8				• *	r •	¢
	SSLED-LD1-24-M-UNV-L850- CD2-U	ROUND 24,000 LUMENS, UNV, MEDIUM, 5000K, 0- 10V	080083752973	18.2	1	8				• *	r •	¢
	SSLED-LD1-24-N-UNV-L840- CD2-U	ROUND 24,000 LUMENS, UNV, NARROW, 4000K, 0- 10V	080083752942	18.2	1	8				• *	r •	¢
	SSLED-LD1-24-N-UNV-L850- CD2-U	ROUND 24,000 LUMENS, UNV, NARROW, 5000K, 0- 10V	080083752966	18.2	1	8				• *	r •	¢
	SSLED-LD1-24-W-UNV-L840- CD2-U	ROUND 24,000 LUMENS, UNV, WIDE, 4000K, 0-10V	080083752874	18.2	1	8				• *	r •	¢
	SSLED-LD1-24-W-UNV-L850- CD2-U	ROUND 24,000 LUMENS, UNV, WIDE, 5000K, 0-10V	080083752867	18.2	1	8				• *	r •	¢
	Accessory											_
	SSLED-SA23-U	ALUMINUM SHROUD FOR STEELER LED	080083749744		1	8				•		¢
	SSLED-UPL-U SSLED-WG17-U	UPLIGHT KIT FOR STEELER LED WIRE GUARD FOR STEELER LED	080083749713 080083749720		1 10	8 120				•		@ @
F-Bay HBL												
	4 Lamp							_			3	
IIII	HBL432-MP-UPL	(4) 32W T8 INSTANT START CEE LISTED HBF, 120- 277V , UPLIGHT, V HANGERS PROVIDED,			1	36		•		*	r	
	HBL454T5	(4) 54W T5HO PROGRAM START BALLAST, 120- 277V V-HANGERS	080083535491	17.5	1	36	•	•	•	• *	r	
Constant State	HBL454T5-MP-UPL	(4) 54W T5HO PROGRAM START START CEE LISTED , 120-277V , UPLIGHT, V HANGERS PROVIDED, MODULAR RECEPTACLE	080083589104	17.5	1	36		•		•	r	
	HBL454T5-UPL-L5	(4) 54W T5HO PROGRAM START BALLAST, 120- 277V, UPLIGHT, W/ 5000K LAMPS, V-HANGERS	623961039829	17.5	1	36		• •	•	• *	F 4	¢
	6 Lamp											—
IIIII	HBL632	(6) 32W, T8 INSTANT START CEE LISTED HBF BALLAST, 120-277V, V-HANGERS	080083547760	17.5	1	36	•	•			r	
	HBL632-MP-UPL	(6) 32W T8 PROGRAM RAPID START CEE LISTED, 120-277V, UPLIGHT, V HANGERS PROVIDED, MODULAR RECEPTACLE	080083549795	17.5	1	36		•			r	
	HBL632-UPL	(6) 32W T8 PROGRAM RAPID START CEE LISTED, 120-277V, UPLIGHT, V HANGERS PROVIDED	623961020759	17.5	1	36	5	•	•	*	r	
	HBL632-UPL-L5	(6) 32W, T8 INSTANT START CEE LISTED HBF BALLAST, 120-277V, UPLIGHT, W/ 5000K LAMPS, V- HANGERS	623961039812 -	17.5	1	36			•	• *	r •	¢
	HBL632-UPL-L5HL	(6) 32W T8 PROGRAM RAPID START CEE LISTED, 120-277V, UPLIGHT 5000K HIGH LUMEN LAMPS, V HANGERS PROVIDED		17.5	1	36		•		•	r	

36 • • • * •

36 • • • • *

36 • • • *

17.5

17.5

17.5

623961039850

080083517718

080083563258

1

1

1

🖈 Indicates ARRA Eligible Product 🛛 🕼 Indicates EISA Compliant Pulse Start Products 🛛 🐠 Indicates Off the Shelf Product

LISTED , 120-277V , 5000K LAMPS, V HANGERS

(6) 54W T5HO PROGRAM START, 120-277V,

HANGERS PROVIDED

PROVIDED

UPLIGHT, HIGH AMBIENT BALLAST, W/ 5000K LAMPS, V-HANGERS (6) 54W T5HO PROGRAM START BALLAST, 120-HBL654T5 277V, UPLIGHT, V-HANGERS HBL654T5-L5 (6) 54W T5HO PROGRAM START START CEE

HBL654HT5-UPL-L5

			•								
	CATALOG NUMBER	DESCRIPTION	UPC CODE	WEIGHT	CASE QTY			IL TX	(CA	GA	
F-Bay HBI											
	4 Lamp										
	HBI454HT5	(4) 54W T5HO PROGRAM START, 120-277V, HIGH TEMP BALLAST, V-HANGERS PROVIDED	080083563692	17.5	1	20		•	•	*	
	HBI454HT5-UPL	(4) 54W T5HO PROGRAM START, 120-277V, UPLIGHT, HIGH TEMP BALLAST, V-HANGERS PROVIDED	080083535378	17.5	1	20			•	*	¢
	HBI454HT5-UPL-L5	(4) 54W T5HO PROGRAM START, 120-277V, UPLIGHT, HIGH TEMP BALLAST, 5000K LAMPS, V- HANGERS PROVIDED	080083535385	17.5	1	20	•	•	•	*	¢
100	6 Lamp										
	HBI632	(6) 32W, T8 INSTANT START CEE LISTED HBF, 120 277V, V-HANGERS PROVIDED	- 080083535408	17.5	1	20	•	•	•	• *	¢
	HBI632PS	(6) 32W T8 PROGRAM RAPID START CEE LISTED, 120-277V , V HANGERS PROVIDED	080083563005	17.5	1	20		•		*	
	HBI632-UPL	(6) 32W, T8 INSTANT START CEE LISTED HBF, 120 277V, UPLIGHT, V-HANGERS PROVIDED	- 080083535415	17.5	1	20	5	•		*	¢
	HBI632-UPL-L5	(6) 32W, T8 INSTANT START CEE LISTED HBF, 120 277V, UPLIGHT, LAMPS, 85CRI, 5000K, V- HANGERS PROVIDED	- 080083534838	17.5	1	20	•	• •		• *	¢
	HBI632-UPL-L5HL	(6) 32W T8 INSTANT START CEE LISTED HBF, 120 277V , 5000K HIGH LUMEN LAMPS, UPLIGHT,V HANGERS PROVIDED	- 080083554966	17.5	1	20		•		*	
	HBI654HT5	(6) 54W T5HO PROGRAM START, 120-277V, HIGH TEMP BALLAST, V-HANGERS PROVIDED	080083547708	17.5	1	20		• •	•	*	
	HBI654HT5-UPL	(6) 54W T5HO PROGRAM START, 120-277V, UPLIGHT, HIGH TEMP BALLAST, V-HANGERS PROVIDED	080083535354	17.5	1	20	2	• •	•	• *	¢
	HBI654HT5-UPL-L5	(6) 54W T5HO PROGRAM START, 120-277V, UPLIGHT, HIGH TEMP BALLAST, 5000K LAMPS, V- HANGERS PROVIDED	080083535361	21.5	1	20	1	• •	•	*	¢



	CATALOG NUMBER	DESCRIPTION	UPC CODE	WEIGHT	CASE QTY	PALLET QTY	NJ IL	тх си	A GA	
-Bay HBLE	Ð									
	12,000 Lumen									
NU m	HBLED-LD4-12-W-UNV-L840- CD1-U	WIDE DISTRIBUTION, 12,000 LUMENS, UNV, 4000K, 0-10V	080083721009	20.6	1	24			• •	1
11 <i>di 1</i>	HBLED-LD4-12-W-UNV-L840- ED1-U	WIDE DISTRIBUTION, 12,000 LUMENS, UNV, 4000K, FIXED OUTPUT	080083720989	24	1	34	•	•	• 1	•
	HBLED-LD4-12-W-UNV-L850- CD1-U	WIDE DISTRIBUTION, 12,000 LUMENS, UNV, 5000K, 0-10V	080083721016	24	1	34			• •	4
	HBLED-LD4-12-W-UNV-L850- ED1-U	WIDE DISTRIBUTION, 12,000 LUMENS, UNV, 5000K, FIXED OUTPUT	080083720996	24	1	34	•			¢ P
	18,000 Lumen									
W m	HBLED-LD4-18-N-UNV-L840- CD2-U	NARROW DISTRIBUTION, 18,000 LUMENS, UNV, 4000K, 0-10V	080083720941	24	1	34			• •	4
	HBLED-LD4-18-N-UNV-L840- ED2-U	NARROW DISTRIBUTION, 18,000 LUMENS, UNV, 4000K, FIXED OUTPUT	080083717842	21.2	1	34			• •	¢
	HBLED-LD4-18-N-UNV-L850- CD2-U	NARROW DISTRIBUTION, 18,000 LUMENS, UNV, 5000K, 0-10V	080083720958	24	1	34			• •	¢.
	HBLED-LD4-18-N-UNV-L850- ED2-U	NARROW DISTRIBUTION, 18,000 LUMENS, UNV, 5000K, FIXED OUTPUT	080083720910	22.6	1	34	•	•	• •	¢.
	HBLED-LD4-18-W-UNV-L840- CD2-U	WIDE DISTRIBUTION, 18,000 LUMENS, UNV, 4000K, 0-10V	080083720927	24	1	24			• •	¢ P
	HBLED-LD4-18-W-UNV-L840- ED2-U	WIDE DISTRIBUTION, 18,000 LUMENS, UNV, 4000K, FIXED OUTPUT	080083719273	24	1	34	•		• •	¢ P
	HBLED-LD4-18-W-UNV-L850- ED2-U	WIDE DISTRIBUTION, 18,000 LUMENS, UNV, 5000K, FIXED OUTPUT	080083717859	24	1	34	•		• •	¢.
	24,000 Lumen									
NU m	HBLED-LD4-24-N-UNV-L840- ED2-U	NARROW DISTRIBUTION, 24,000 LUMENS, UNV, 4000K, FIXED OUTPUT	080083721764	24	1	34	•	•	• •	1
	HBLED-LD4-24-N-UNV-L850- ED2-U	NARROW DISTRIBUTION, 24,000 LUMENS, UNV, 5000K, FIXED OUTPUT	080083719167	24	1	34	•	•		¢.
	HBLED-LD4-24-W-UNV-L840- CD2-U	WIDE DISTRIBUTION, 24,000 LUMENS, UNV, 4000K, 0-10V	080083721771	24	1	34			• •	1
	HBLED-LD4-24-W-UNV-L840- ED2-U	WIDE DISTRIBUTION, 24,000 LUMENS, UNV, 4000K, FIXED OUTPUT	080083719174	24	1	34	•			1
	HBLED-LD4-24-W-UNV-L850- CD2-U	WIDE DISTRIBUTION, 24,000 LUMENS, UNV, 5000K, 0-10V	080083721795	24	1	34			• •	1
	HBLED-LD4-24-W-UNV-L850- ED2-U	WIDE DISTRIBUTION, 24,000 LUMENS, UNV, 5000K, FIXED OUTPUT	080083719181	24	1	34	•	•	• •	40
	30.000 Lumen									
WW me	HBLED-LD4-30-N-UNV-L850- ED3-U	NARROW DISTRIBUTION, 30,000 LUMENS, UNV, 5000K, FIXED OUTPUT	080083721818	34.8	1	34	•	•	• 1	40
	HBLED-LD4-30-W-UNV-L850- ED3-U	WIDE DISTRIBUTION, 30,000 LUMENS, UNV, 5000K, FIXED OUTPUT	080083718542	34.8	1	34	•	•	• •	1
	36,000 Lumen									
	HBLED-LD4-36-N-UNV-L850- ED3-U	NARROW DISTRIBUTION, 36,000 LUMENS, UNV, 5000K, FIXED OUTPUT	080083721832	34.8	1	34	•	•	• 1	() ()

Industrial LED Linear Bay

 4'						
4ILED-LD4-11-N-UNV-L840- CD1-U	4FT LED LINEAR BAY, 11000 LUMEN, NARROW, 4000K, 0-10V, UNV	080083753413	15	1	25	r ¢Þ
4ILED-LD4-11-W-UNV-L840- CD1-U	4FT LED LINEAR BAY, 11000 LUMEN, WIDE, 4000K, 0-10V, UNV	080083753550	15	1	25	40
4ILED-LD4-14-W-UNV-L840- CD2-U	4FT LED LINEAR BAY, 14000 LUMEN, WIDE, 4000K, 0-10V, UNV	080083753543	15	1	25 • •	¢¢
4ILED-LD4-7-W-UNV-L840- CD1-U	4FT LED LINEAR BAY, 7000 LUMEN, WIDE, 4000K, 0-10V, UNV	080083753574	15	1	25 • •	¢ P
4ILED-LD4-9-W-UNV-L840- CD1-U	4FT LED LINEAR BAY, 9000 LUMEN, WIDE, 4000K, 0-10V, UNV	080083753567	15	1	25	(D)
8'						
8ILED-LD4-22-W-UNV-L840- CD2-U	8FT LED LINEAR BAY, 22000 LUMEN, WIDE, 40K, 0-10V, UNV	080083753536	30	1	28	() ()



	CATALOG NUMBER	DESCRIPTION	UPC CODE	WEIGHT		PALLE QTY	۱L	тх	CA GA	
F-Bay I5										
	4 Lamp									
In	15454HT5-UPL-L5	4 LAMP, 54W T5HO PROGRAM RAPID START ELECTRONIC BALLAST, UPLIGHT, W/850 LAMPS	623961832376	27.5	1	25			• • *	
B	I5454HT5-UPL-L5-MS	4 LAMP, 54W T5HO PROGRAM RAPID START ELECTRONIC BALLAST, UPLIGHT, W/850 LAMPS, MOTION SENSOR	623961832390	27.5	1	24			• *	¢
F-Bay HBE	Accessory									
	Accessory									
	MC6	MODULAR CORD & PLUG, 6' LENGTH, USE WITH MP OPTION	623961368455	0.51	40	1620	•		• • *	

F-Bay HBI Accessory

	Accessory					
	HB-SPM	SINGLE MONOPOINT HANGING KIT WITH HUB (HBI ONLY)	623961956218	1.995	1	494 • • • • • * 🕸
	HBAYC-CHAIN/SET-U	(2) HOOK-STYLE V-HANGERS, 36" CHAIN & (2) S- HOOKS (HBI AND HBL ONLY)	080083575756	0.479	24	1440 • • • • * 🕸
	HBI-FRM/CL-PK	HBI DOORFRAME WITH CLEAR LENS	080083545865	3.307	4	96 • • • • • *
	HBI-FRM/LENS-PK	HBI DOORFRAME WITH PRISMATIC LENS	080083545872	3.351	4	72 • • *
	HBI-FRM/LENS/WG-PK	HBI DOORFRAME, PRISMATIC LENS AND WIREGUARD	080083545889	7.25	4	72 • • *
	HBI-FRM/WG-PK	WIREGUARD FOR HBI	080083545896	7.25	4	72 • • • *
	HBI-MS-KIT-PK-120V/347V	MOTIONS SENSOR KIT FOR HBI	080083582464	0.7	4	50 • ★
	SWG/HBI-4FT-B	HEAVY DUTY WIREGUARD FOR HBI	080083545964	4.2	6	108 • • • • • *
F-Bay HBL	Accessory					
	Accessory					
	HBL-SPM	SINGLE MONOPOINT HANGING KIT WITH HUB (HBL ONLY)	623961956201	1.224	1	494 • • • * 🕸
	MMS	MODULAR MOTION SENSOR, GREENGATE, 120 THRU 277V, AISLE (180-DEG) AND GENERAL COVERAGE (360-DEG) LENS INCLUDED	623961344213	1.53	12	585 • *
	MPC6-120	MODULAR CORD & PLUG, 6FT, WITH 120V NEMA TWIST LOCK PLUG. USE WITH MP OPTION	623961368462	0.623	40	960
	MPC6-277	MODULAR CORD & PLUG, 6FT, WITH 277V NEMA TWIST LOCK PLUG. USE WITH MP OPTION	623961368479	0.634	40	960 • ★
	WG/HBL6-4FT-B	4FT WIREGUARD FOR HBL 4 OR 6 LAMP	080083521494	4.2	8	48 • • • • *
Light Duty						
	IAF Series					
-	8TIAF-232-UNV-EB81-U	4 LAMP, TANDEN 8' INDUSTRIAL APERTURED UPLIGHT, CEE LISTED ELECTRONIC BALLAST, T8, FLIP-UP SOCKETS	080083519453	22.4	1	48
-111	IAF-232-UNV-EB81-U	2 LAMP, 4' APERTURED UPLIGHT INDUSTRIAL, CEE LISTED ELECTRONIC BALLAST, T8, FLIP-UP SOCKETS	080083519392	6.197	1	48 • • • • *
	IAF-296-UNV-EB81-U	2 LAMP, 8' APERTURED UPLIGHT, INDUSTRIAL, T12, ELECTRONIC BALLAST, UNV, FLIP-UP SOCKETS	080083519323	33.09	1	48 • *
	ICF Series					
lið	8TICF-232-UNV-EB81-U	4 LAMP, TANDEM 8' INDUSTRIAL CLOSED TOP, ELECTRONIC BALLAST, T8, FLIP-UP SOCKETS	080083519439	22.4	1	60 • • • • *
	ICF-232-UNV-EB81-U	2 LAMP, 4' INDUSTRIAL CLOSED TOP, CEE LISTED ELECTRONIC BALLAST, T8, FLIP-UP SOCKETS	080083519361	8.953	1	48 • • • • *
	ICF-296-UNV-EB81-U	2 LAMP, 8' INDUSTRIAL CLOSED TOP, ELECTRONIC BALLAST, T8, 1UNV, FLIP-UP SOCKETS	080083519330	33.09	1	48 • • • • *
	Accessory					
	ICF-4FT-REFL-B	WHITE 4' CLOSED TOP INDUSTRIAL REFLECTOR	080083519224	5.238	4	120 • • • *



	CATALOG NUMBER	DESCRIPTION	CASE PALLET UPC CODE WEIGHT QTY QTY NJ IL TX CA GA
Heavy Duty			
I	2 Lamp 4' DMF-232-UNV-EB81-U	2 LAMP, 4' HEAVY INDUSTRIAL, CEE LISTED ELECTRONIC BALLAST, T8	080083608003 13.3 1 24
Vanor Tite			

Vapor Tite VT1 Vapor Tite

VII Vapoi i		
	4'	
	VT1-154T5-PCR-UNV-EHT1-	(1) 54 T5HO PROGRAM START BALLAS

4						
VT1-154T5-PCR-UNV-EHT1- WL-U	(1) 54 T5HO PROGRAM START BALLAST, 120- 277V, HIGH AMBIENT, WET LOCATION	080083521326	15	1	24	• *

VT2 Vapor Tite

	4'										
	VT2-248HODR-120V-EB21-WL- U	2 LAMP, 4' 48W HO VAPORTITE, HIGH IMPACT PRISMATIC LENS, ELECTRONIC T12 BALLAST, WET LOCATION	623961216091	13.05	1	30	•		•	*	
	VT2-254T5DR-UNV-EBT1-WL- U	2 LAMP, 4' VAPOR-TITE INDUSTRIAL, HIGH IMPACT PRISMATIC LENS, ELECTRONIC BALLAST, T5HO, SUITABLE FOR WET LOCATIONS	623961168826	8.218	1	35	•		•	*	
	4VT2-LD4-4-DR-UNV-L835- CD1-WL-U	4FT VAPORTITE, LED, 4000 LUMEN, 3500K, 0-10V, WET, UNV	080083753857	24.9	1	35				*	¢
	4VT2-LD4-4-DR-UNV-L840- CD1-WL-U	4FT VAPORTITE, LED, 4000 LUMEN, 4000K, 0-10V, WET, UNV	080083735297	24.9	1	35			•	*	¢
	4VT2-LD4-4-DR-UNV-L850- CD1-WL-U	4FT VAPORTITE, LED, 4000 LUMEN, 5000K, 0-10V, WET, UNV	080083724253	24.9	1	35			•	*	¢
	4VT2-LD4-6-DR-UNV-L840- CD1-WL-U	4FT VAPORTITE, LED, 6000 LUMEN, 4000K, 0-10V, WET, UNV	080083725861	24.9	1	35			•	*	¢
	4VT2-LD4-6-DR-UNV-L850- CD1-WL-U	4FT VAPORTITE, LED, 6000 LUMEN, 5000K, 0-10V, WET, UNV	080083725878	24.9	1	35			•	*	¢
	4VT2-LD4-8-DR-UNV-L835- CD1-WL-U	4FT VAPORTITE, LED, 8000 LUMEN, 3500K, 0-10V, WET, UNV	080083753840	24.9	1	35				*	¢
	4VT2-LD4-8-DR-UNV-L840- CD1-WL-U	4FT VAPORTITE, LED, 8000 LUMEN, 4000K, 0-10V, WET, UNV	080083753833	24.9	1	35			•	*	¢
	4VT2-LD4-8-DR-UNV-L850- CD1-WL-U	4FT VAPORTITE, LED, 8000 LUMEN, 5000K, 0-10V, WET, UNV	080083753826	24.9	1	35			•	*	¢
	8'										
	VT2-296DR-UNV-EB81-WL-U	2 LAMP, 8' VAPOR-TITE INDUSTRIAL, HIGH IMPACT PRISMATIC LENS, SLIMLINE ELECTRONIC BALLAST, T8, SUITABLE FOR WET LOCATIONS	623961014086	22.3	1	30		•		*	
	VT2-296HODR-120V-EB21-WL- U	2 LAMP, 8' 96W HO VAPORTITE, 120V, ELECTRONIC T12 BALLAST, WET LOCATION	662401552405	23.97	1	30		•	•	*	
	Accessory										
	VT-LATCH	VAPOR-TITE LATCHES	662400106685	0.021	1000	18000	•	•	• •	*	
	VT2-4DR-U	4' VAPOR-TITE REPLACEMENT LENS FOR VT2 SERIES	662400233237	2.047	1	40	• •	•	• •		
	VT2-8DR-U	8' VAPOR-TITE REPLACEMENT LENS FOR VT2 SERIES	662400233220	15	1	30	•		• •	*	
	VT2-CHAIN/SET-U	VAPOR-TITE CHAIN MOUNTING KIT	080083565740	0.545	25	2100	• •	•	•	*	¢
VT3 Vapor T	ite										
	4'										
	VT3-232DR-UNV-EB81-WL- GT4-U	(2) 32W T8 INSTANT START CEE LISTED BALLAST, 120-277V, WET LOCATION, GEAR TRAY PROVIDED WITH HOLES FOR M4 REFLECTOR ACCESSORY	623961996689	4.572	1	35	• •	• •	• •	*	\$
	VT3-254T5DR-UNV-EHT1-WL- GT4-U	(2) 54W T5 PROGRAM START BALLAST, 120-277V, HIGH AMBIENT, WET LOCATION, GEAR TRAY PROVIDED WITH HOLES FOR M4 REFLECTOR ACCESSORY	623961996702	6.567	1	35	• •	,	•	*	
	8'										
	8TVT3-232DR-UNV-EB81-WL- GT4-U	(4) 32W T8 8' TANDEM INSTANT START CEE LISTED BALLAST, 120-277V, WET LOCATION, GEAR TRAY PROVIDED WITH HOLES FOR M4 REFLECTOR ACCESSORY	080083534319	17.21	1	30	• •	,	•	*	



		DESCRIPTION	CASE PALLET UPC CODE WEIGHT QTY QTY NJ IL TX CA					
T4 Vapor ⊺		DESCRIPTION	UPC CODE	WEIGHT	QTY	QTY NJ IL TX CA GA		
14 vapor								
	4 Lamp							
P	VT4-454T5-M-DR-UNV-EHT1- WL-U	(4) 54 T5HO PROGRAM START BALLAST, 120- 277V, HIGH AMBIENT, SPECULAR REFLECTOR, WET LOCATION	080083521425	20	1	24 • • • *		
	6 Lamp							
100	VT4-654T5-M-DR-UNC-EBT2- WL-U	(6) 54 T5HO PROGRAM START BALLAST, 347- 480V, HIGH AMBIENT, SPECULAR REFLECTOR, WET LOCATION	080083521371	27	1	24 • *		
	VT4-654T5-M-DR-UNV-EHT2- WL-U	(6) 54 T5HO PROGRAM START BALLAST, 120- 277V, HIGH AMBIENT, SPECULAR REFLECTOR, WET LOCATION	080083521432	18	1	24 🖌 🖌 🛨		
Indercab	inet							
JC Series								
o denes								
	1 Lamp							
	UC12T518	12" 1 LAMP T5 8 WATT 120V ELECTRONIC BALLAST LAMP INCLUDED	080083594801	1.828	6	378		
	UC18T8115	18" 1 LAMP T8 15 WATT 120V ELECTRONIC BALLAST LAMP INCLUDED	080083594818	1.693	6	252 • •		
	UC21T5113	21" 1 LAMP T5 13 WATT 120V ELECTRONIC BALLAST LAMP INCLUDED	080083594825	3.134	6	288 • • • • •		
	UC24T8117	24" 1 LAMP T8 17 WATT 120V ELECTRONIC BALLAST LAMP INCLUDED	080083594849	2.973	6	168 • • •		
	UC36T8125	36" 1 LAMP T8 25 WATT 120V ELECTRONIC BALLAST LAMP INCLUDED	080083595860	3.75	6	180 • • •		
	UC48T8132	48" 1 LAMP T8 32 WATT 120V ELECTRONIC BALLAST LAMP INCLUDED	080083595884	4.979	6	108 • • • •		
	CL-125-UNV-EB81-U	1 LAMP, 3' WALL BRACKET, CEE LISTED ELECTRONIC BALLAST, T8	662401910229	4.647	1	50 • *		
	2 Lamp							
	UC24T528	24" 2 LAMP T5 2/8 WATT 120V ELECTRONIC BALLAST LAMPS INCLUDED	080083594832	3.4	6	384 • • • • •		
	UC33T51813	33" 2 LAMP T5 1/8 & 1/13 WATT 120V ELECTRONIC BALLAST LAMPS INCLUDED	080083594856	4.649	6	216 • • • •		
	UC42T5213	42" 2 LAMP T5 2/13 WATT 120V ELECTRONIC BALLAST LAMPS INCLUDED	080083595877	4.138	6	192 • • • • •		
Accessor	ies							
			0000054550	0.404				
	AYC-CHAIN/SET-U	(2) V HOOKS & 36" CHAIN SET W/S HOOKS	080083545704	0.484	24	3600 • • • • • *		

AYC-CHAIN/SET-U	(2) V HOOKS & 36" CHAIN SET W/S HOOKS	080083545704	0.484	24	3600	•	٠	•	•	•	*	Ð
DF-14W-U	1'X4' DRY WALL FRAME KIT	662401232949	1.77	1	418	٠	٠		٠	٠	*	
DF-22W-U	2'X2' DRY WALL FRAME KIT	662401232963	1.537	1	418	٠	٠	٠	٠		*	
DF-24W-U	2'X4' DRY WALL FRAME KIT	662401232970	2.714	1	418	٠	٠	٠	٠	٠	*	



DESCRIPTION

CATALOG	
NUMBER	

CASE PALLET UPC CODE WEIGHT QTY QTY NJ IL TX CA GA

All-Pro Ambient

Parabolics APP/APPV Series

3 Lamp						
APP-332	3 LAMP, 2'X4' PARABOLIC, 18 CELL, SEMI SPECULAR LOUVER, NEMA PREMIUM T8 UNV ELECTRONIC BALLAST	080083621866	23.65	1	20 • • • • * •	¢
APP-332-L735	3 LAMP, 2'X4' PARABOLIC, 18 CELL, SEMI SPECULAR LOUVER, NEMA PREMIUM T8 UNV ELECTRONIC BALLAST W/735 LAMPS	080083621910	27.36	1	18 • • • • • *	¢
APP-332-L735F	3 LAMP, 2'X4' PARABOLIC, 18 CELL, SEMI SPECULAR LOUVER, NEMA PREMIUM T8 UNV ELECTRONIC BALLAST W/735 LAMPS & FLEX	080083621903	27.36	1	20 • • * *	¢
APPV-332	3 LAMP, 2'X4' AIR SUPPLY PARABOLIC, 18 CELL, SEMI SPECULAR LOUVER, NEMA PREMIUM T8 UNV ELECTRONIC BALLAST	080083621873	27.36	1	9 • * *	(

Wraparounds APW-GPW Series

2 Lamp				
APW-GPW232	2 LAMP, 4' GENERAL PURPOSE WRAP, PRISMATIC 080083622115 LENS, NEMA PREMUIM T8 UNV ELECTRONIC BALLAST	5.881	1	90 • • • • * 40
APW-GPW217	2 LAMP, 2' GENERAL PURPOSE WRAP, PRISMATIC 080083622146 LENS, NEMA PREMUIM T8 UNV ELECTRONIC BALLAST	6.51	1	180
4 Lamp				
APW-GPW432	4 LAMP, 4' GENERAL PURPOSE WRAP, PRISMATIC 080083622139 LENS, NEMA PREMUIM T8 UNV ELECTRONIC BALLAST	7.567	1	54 • • • • • * @•

APW-SW Series

APW-SW232	2 LAMP, 4' SPECIFICATION WRAP, PRISMATIC LENS, NEMA PREMUIM T8 UNV ELECTRONIC BALLAST	080083622153	11.22	1	48 • • • • * @•
APW-SW332	3 LAMP, 4' SPECIFICATION WRAP, PRISMATIC LENS, NEMA PREMUIM T8 UNV ELECTRONIC BALLAST	080083622160	10.25	1	24 • *
SLWP Series					





Please reference the Cooper Lighting Stock Guide Terms and Conditions page. Pictures are a representation of product categories and may not illustrate the exact skus listed. Product information is subject to change without notice. Consult factory representative for additional information and inventory details. Visit www.cooperlighting.com for more product information.

		★ ARRA Eligible 度 EISA Compliant	off The	e Sheli	f			
	CATALOG NUMBER	DESCRIPTION	UPC CODE	WEIGHT	CASE QTY	PALLET QTY NJ IL T	X CA GA	
Troffers								
APT Series								
	2 Lamp							
	APT-232	2 LAMP, 2'X4' LENSED TROFFER, PRISMATIC LENS, NEMA PREMUIM T8 UNV ELECTRONIC BALLAST	080083622009	20.5	1	28 • • •	• • *	¢
	APT-232-L735	2 LAMP, 2'X4' LENSED TROFFER, PRISMATIC LENS, NEMA PREMUIM T8 UNV ELECTRONIC BALLAST W/735 LAMPS	080083653591	21.2	1	28 •	*	¢
	APT-232-L735F	2 LAMP, 2'X4' LENSED TROFFER, PRISMATIC LENS, NEMA PREMUIM T8 UNV ELECTRONIC BALLAST W/741 LAMPS & FLEX	080083622078	23.38	1	28 • • •	• • *	4
	APP-2U6T8	2 U-LAMP, 2'X2' PARABOLIC, 9 CELL, SEMI SPECULAR LOUVER, NEMA PREMIUM T8 UNV ELECTRONIC BALLAST	080083621880	13.7	1	40 • • •	• • *	¢
	APT-2U6T8	2 LAMP, 2'X2' LENSED TROFFER, PRISMATIC LENS, NEMA PREMUIM U6T8 UNV ELECTRONIC BALLAST	080083621958	10.5	1	56 • • •	• • *	¢
	3 Lamp							
	APT-332	3 LAMP, 2'X4' LENSED TROFFER, PRISMATIC LENS, NEMA PREMUIM T8 UNV ELECTRONIC BALLAST	080083621941	20.5	1	28 • • •	• • *	¢
	APT-332-2EB	3 LAMP, 2'X4' LENSED TROFFER, PRISMATIC LENS, TWO NEMA PREMUIM T8 UNV ELECTRON BALLAST	080083622023 IIC	23.1	1	28	• • *	٩
	APT-332-L735	3 LAMP, 2'X4' LENSED TROFFER, PRISMATIC LENS, NEMA PREMUIM T8 UNV ELECTRONIC BALLAST W/735 LAMPS	080083622016	21.85	1	28 • •	• • *	٩
	APT-332-L735F	3 LAMP, 2'X4' LENSED TROFFER, PRISMATIC LENS, NEMA PREMUIM T8 UNV ELECTRONIC BALLAST W/735 LAMPS & FLEX	080083621996	24.28	1	28 • •	••*	¢
	APT-332-L741	3 LAMP, 2'X4' LENSED TROFFER, PRISMATIC LENS, NEMA PREMUIM T8 UNV ELECTRONIC BALLAST W/741 LAMPS	080083622054	21.85	1	28 • •	• • *	¢
	APT-332-L741F	3 LAMP, 2'X4' LENSED TROFFER, PRISMATIC LENS, NEMA PREMUIM T8 UNV ELECTRONIC BALLAST W/741 LAMPS & FLEX	080083622061	23.83	1	28 •	• • *	¢
	4 Lamp							
	APT-432	4 LAMP, 2'X4' LENSED TROFFER, PRISMATIC LENS, NEMA PREMUIM T8 UNV ELECTRONIC BALLAST	080083621934	20.5	1	28 • • •	••*	¢
	APT-432-2EB	4 LAMP, 2'X4' LENSED TROFFER, PRISMATIC LENS, TWO NEMA PREMUIM T8 UNV ELECTRON BALLAST	080083622030 IIC	23.1	1	28	• • *	٩
	APT-432-L735	4 LAMP, 2'X4' LENSED TROFFER, PRISMATIC LENS, NEMA PREMUIM UNV ELECTRONIC BALLAST, T8 W/735 LAMPS	080083621972	22.3	1	28 • •	• *	٩
	APT-432-L735F	4 LAMP, 2'X4' LENSED TROFFER, PRISMATIC LENS, NEMA PREMUIM T8 UNV ELECTRONIC BALLAST W/735 LAMPS & FLEX	080083621989	24.28	1	28 • •	• *	¢
	APT-432-L741	4 LAMP, 2'X4' LENSED TROFFER, PRISMATIC LENS, NEMA PREMUIM T8 UNV ELECTRONIC BALLAST W/741 LAMPS	080083621965	22.3	1	28 • • •	• • *	¢
	APT-432-L741F	4 LAMP, 2'X4' LENSED TROFFER, PRISMATIC LENS, NEMA PREMUIM T8 UNV ELECTRONIC BALLAST W/741 LAMPS & FLEX	080083622047	24.28	1	28 • • •	• • *	¢



	TALOG MBER	DESCRIPTION	UPC CODE	WEIGHT		PALLET QTY NJ IL TX CA GA
Striplights						
APS-NS Series						
2'						
APS	S-NS117	1 LAMP, 24" NARROW STRIPLIGHT, NEMA PREMIUM T8 UNV ELECTRONIC BALLAST	080083622313	2.975	1	168 • • • • • ★ 🕸
APS	S-NS217	2 LAMP, 24" NARROW STRIPLIGHT, NEMA PREMIUM T8 UNV ELECTRONIC BALLAST	080083622320	3.042	1	168 • • • • * 🐠
3'						
APS	6-NS125	1 LAMP, 36" NARROW STRIPLIGHT, NEMA PREMIUM T8 UNV ELECTRONIC BALLAST	080083622337	4.2	1	84 • • * 🕸
4'						
APS	S-NS132	1 LAMP, 48" NARROW STRIPLIGHT, NEMA PREMIUM T8 UNV ELECTRONIC BALLAST	080083622351	3.266	1	336 • • • • * 🔹
APS	S-NS232	2 LAMP, 48" NARROW STRIPLIGHT, NEMA PREMIUM T8 UNV ELECTRONIC BALLAST	080083622382	2.891	1	336 • • • • • * 🔹
8'						
APS	S-8NS132	2 LAMP, 96" NARROW STRIPLIGHT, NEMA PREMIUM T8 UNV ELECTRONIC BALLAST	080083622368	11.4	1	126 • • • • * 🕸
APS	S-8NS232	4 LAMP, 96" NARROW STRIPLIGHT, NEMA PREMIUM T8 UNV ELECTRONIC BALLAST	080083622399	11.4	1	126 • • • • • * 🕸
ADS WS Series						

APS-WS Series

4' APS-WS232	2 LAMP, 48" WIDE STRIPLIGHT, NEMA PREMIUM T8 UNV ELECTRONIC BALLAST	080083622412	5.55	1	90 • • • • • • * •
8' APS-8WS232	4 LAMP, 96" WIDE STRIPLIGHT, NEMA PREMIUM T8 UNV ELECTRONIC BALLAST	080083622405	11.4	1	72 • • • • • * •

SLSTP Series

2'					
2SLSTP1040DD-120V	2 FT., LINEAR LED STRIPLIGHT, 1000 LUMEN, 4000K, 120V TRIAC DIMMABLE	080083705771	2.52	2	144
2SLSTP2040DD-120V	2 FT., LINEAR LED STRIPLIGHT, 2000 LUMEN, 4000K, 120V TRIAC DIMMABLE	080083705788	4.7	2	144 • • • •
4'					
4SLSTP2040DD-120V	4 FT., LINEAR LED STRIPLIGHT, 2000 LUMEN, 4000K, 120V TRIAC DIMMABLE	080083705795	4.7	2	72
4SLSTP2040DD-UNV	4 FT., LINEAR LED STRIPLIGHT, 2000 LUMEN, 4000K, UNV, 0 TO 10V DIMMABLE	080083705818	6.5	2	72 • • •
4SLSTP4040DD-120V	4 FT., LINEAR LED STRIPLIGHT, 4000 LUMEN, 4000K, 120V TRIAC DIMMABLE	080083705801	6.5	2	72 • • • •
4SLSTP4040DD-UNV	4 FT., LINEAR LED STRIPLIGHT, 4000 LUMEN, 4000K, UNV, 0 TO 10V DIMMABLE	080083705825	6.5	2	72 • • • •

APHDVT Series



2 LAMP, 48" HEAVY DUTY VAPORTITE, NEMA PREMIUM T8 UNV ELECTRONIC BALLAST

NEMA 080083623563 8.382

1

35 • • • • * 🕸

★ Indicates ARRA Eligible Product 🔅 Indicates EISA Compliant Pulse Start Products 🛛 🐠 Indicates Off the Shelf Product



Please reference the Cooper Lighting Stock Guide Terms and Conditions page. Pictures are a representation of product categories and may not illustrate the exact skus listed. Product information is subject to change without notice. Consult factory representative for additional information and inventory details. Visit www.cooperlighting.com for more product information.

	CATALOG NUMBER	DESCRIPTION	UPC CODE	WEIGHT		PALLET OTY NJ IL TX CA GA
ligh Bay	NUMBER			WEIGHT	QII	
APHL Series	_					
APHL Series	5					
	4 Lamp					
	APHL-432-SN-UPL	4 LAMP, 48" HIGH BAY, NARROW SPECULAR REFLECTOR WITH UPLIGHT, HIGH OUTPUT T8 UNV ELECTRONIC BALLAST	080083622191	17.5	1	34 • • • *
	APHL-432-SW-UPL	4 LAMP, 48" HIGH BAY, WIDE SPECULAR REFLECTOR WITH UPLIGHT, HIGH OUTPUT T8 UNV ELECTRONIC BALLAST	080083622207	17.5	1	34 • • • *
	APHL-454-SN-UPL	4 LAMP, 48" HIGH BAY, NARROW SPECULAR REFLECTOR WITH UPLIGHT, T5HO UNV ELECTRONIC BALLAST	080083622238	15.5	1	34 • • • • • *
	APHL-454-SW-UPL-L850	4 LAMP, 48" HIGH BAY, WIDE SPECULAR REFLECTOR WITH UPLIGHT, T5HO UNV ELECTRONIC BALLAST WITH 850 LAMPS	080083622245	17.5	1	34 • • • • •
	6 Lamp					
	APHL-632-SN-UPL	6 LAMP, 48" HIGH BAY, NARROW SPECULAR REFLECTOR WITH UPLIGHT, HIGH OUTPUT T8 UNV ELECTRONIC BALLAST	080083622214	17.5	1	34 • • • • *
	APHL-632-SW-UPL	6 LAMP, 48" HIGH BAY, WIDE SPECULAR REFLECTOR WITH UPLIGHT, HIGH OUTPUT T8 UNV ELECTRONIC BALLAST	080083622221	17.5	1	34 • • • • *
	APHL-654-SN-UPL	6 LAMP, 48" HIGH BAY, NARROW SPECULAR REFLECTOR WITH UPLIGHT, T5HO UNV ELECTRONIC BALLAST	080083622252	17.5	1	34 • • • • • *
	APHL-654-SW-UPL-L850	6 LAMP, 48" HIGH BAY, WIDE SPECULAR REFLECTOR WITH UPLIGHT, T5HO UNV ELECTRONIC BALLAST WITH 850 LAMPS	080083622269	17.5	1	34 • • • *
	APHBI-632-SN-C9	6 LAMP, 48" HIGH BAY, NARROW SPECULAR REFLECTOR, NEMA PREMIUM BALLAST, WITH CORD SET	080083691166	19	1	14 • *
₋ow Bay						
APLBC Seri	es					
	2 Lamp					
-	APLBC-232	2 LAMP, 48" LOW BAY INDUSTRIAL, NEMA PREMIUM T8 UNV ELECTRONIC BALLAST	080083622092	7.4	1	48 • • • • *

4 Lamp AP8LBC-232

ur Jj

4 LAMP, 96" LOW BAY INDUSTRIAL, NEMA PREMIUM T8 UNV ELECTRONIC BALLAST

080083622108 22.4 1 48 • • • • • * •



CATALOG NUMBER

DESCRIPTION

CASE PALLET UPC CODE WEIGHT QTY QTY NJ IL TX CA GA

Lumark Outdoor

Wall Mount Crosstour MAXX LED

1	Full Cutoff - LED						
ATTITUTE .	XTOR12B	CROSSTOUR MAXX, LED 102W, WALL MOUNT, FULL CUTOFF DOOR, 5000K, 120-277V, CARBON BRONZE	€Ì€€ÌHÏÏJÍÏI	7.776	2	60 • • • • •	¢
	XTOR12B-PC1	CROSSTOUR MAXX, LED 102W, WALL MOUNT, FULL CUTOFF DOOR, 5000K, 120-277V, CARBON BRONZE, 120V PC	€Ì€€ÌHÏÏJÍGJ	7.776	2	60 • • • • •	¢
	XTOR12B-PMA	CROSSTOUR MAXX, LED 102W, WALL MOUNT, FULL CUTOFF DOOR, 5000K, 120-277V, CARBON BRONZE, POLE MOUNT ARM	€Ì €€Ì HÏ Ï JÍ FG	8.208	1	60 • • • • •	¢
	XTOR12B-W	CROSSTOUR MAXX, LED 102W, WALL MOUNT, FULL CUTOFF DOOR, 4000K, 120-277V, CARBON BRONZE	€Ì€€ÌHÏÏJIÎÌ	7.776	2	60 • • • • •	¢
	XTOR12B-WT	CROSSTOUR MAXX, LED 102W, WALL MOUNT, FULL CUTOFF DOOR, 5000K, 120-277V, SUMMIT WHITE	€Ì€EÌHÏÏJÍHÎ	7.776	2	60 • • • • •	¢
	XTOR4B	CROSSTOUR MAXX, LED 38W, WALL MOUNT, FULL CUTOFF DOOR, 5000K, 120-277V, CARBON BRONZE	080083778003	3.66	6	270 • • • • •	\$
	XTOR4B-PC1	CROSSTOUR MAXX, LED 38W, WALL MOUNT, FULL CUTOFF DOOR, 5000K, 120-277V, 120V PC, CARBON BRONZE	080083778034	3.66	6	270 • • • • •	4
	XTOR4B-W	CROSSTOUR MAXX, LED 38W, WALL MOUNT, FULL CUTOFF DOOR, 4000K, 120-277V, CARBON BRONZE	080083778027	3.66	6	270 • • • • •	\$
	XTOR4B-WT	CROSSTOUR MAXX, LED 38W, WALL MOUNT, FULL CUTOFF DOOR, 5000K, 120-277V, SUMMIT WHITE	080083778010	3.66	6	270 • • • • •	\$
	XTOR5A	CROSSTOUR MAXX LED 41W, WALL MOUNT, FULL CUTOFF DOOR, 120-277V, CARBON BRONZE, 5000K	080083654970	12	2	60 • • • • •	
	XTOR6B	CROSSTOUR MAXX, LED 58W, WALL MOUNT, FULL CUTOFF DOOR, 5000K, 120-277V, CARBON BRONZE	080083774807	7.776	2	60 • • • • •	4
	XTOR6B-PC1	CROSSTOUR MAXX, LED 58W, WALL MOUNT, FULL CUTOFF DOOR, 5000K, 120-277V, 120V PC, CARBON BRONZE	080083774845	7.776	2	60 • • • • •	¢
	XTOR6B-PC2	CROSSTOUR MAXX, LED 58W, WALL MOUNT, FULL CUTOFF DOOR, 5000K, 208-277V PC, 120- 277V, CARBON BRONZE	080083775187	7.776	2	60 • • • • •	¢
	XTOR6B-PMA	CROSSTOUR MAXX, LED 58W, WALL MOUNT, FULL CUTOFF DOOR, POLE MOUNT ARM, 5000K, 120-277V, CARBON BRONZE	080083775149	8.208	1	60 • • • • •	¢
	XTOR6B-W	CROSSTOUR MAXX, LED 58W, WALL MOUNT, FULL CUTOFF DOOR, 4000K, 120-277V, CARBON BRONZE	080083775071	7.776	2	60 • • • • •	¢
	XTOR6B-W-PC1	CROSSTOUR MAXX, LED 58W, WALL MOUNT, FULL CUTOFF DOOR, 4000K, 120V PC, 120-277V, CARBON BRONZE	080083775279	7.776	2	60 • • • • •	¢
	XTOR6B-W-PC2	CROSSTOUR MAXX, LED 58W, WALL MOUNT, FULL CUTOFF DOOR, 4000K, 208-277V PC, 120- 277V, CARBON BRONZE	080083775262	7.776	2	60 • • • • •	¢
	XTOR6B-W-PMA	CROSSTOUR MAXX, LED 58W, WALL MOUNT, FULL CUTOFF DOOR, POLE MOUNT ARM, 4000K, 120-277V, CARBON BRONZE	080083775347	8.208	1	60 • • • • •	¢
	XTOR6B-WT	CROSSTOUR MAXX, LED 58W, WALL MOUNT, FULL CUTOFF DOOR, 5000K, 120-277V, SUMMIT WHITE	080083775132	7.776	2	60 • • • • •	¢
	XTOR8B	CROSSTOUR MAXX, LED 81W, WALL MOUNT, FULL CUTOFF DOOR, 5000K, 120-277V, CARBON BRONZE	080083774814	7.776	2	60 • • • • •	¢
	XTOR8B-PC1	CROSSTOUR MAXX, LED 81W, WALL MOUNT, FULL CUTOFF DOOR, 5000K, 120-277V, CARBON BRONZE, 120V PC	080083774869	7.776	2	60 • • • • •	\$
	XTOR8B-PC2	CROSSTOUR MAXX, LED 81W, WALL MOUNT, FULL CUTOFF DOOR, 5000K, 208-277V PC, 120- 277V, CARBON BRONZE	080083775200	7.776	2	60 • • • • •	¢
	XTOR8B-PMA	CROSSTOUR MAXX, LED 81W, WALL MOUNT, FULL CUTOFF DOOR, POLE MOUNT ARM, 5000K, 120-277V, CARBON BRONZE	080083775118	8.208	2	60 • • • • •	¢
	XTOR8B-W	CROSSTOUR MAXX, LED 81W, WALL MOUNT, FULL CUTOFF DOOR, 4000K, 120-277V, CARBON BRONZE	080083775064	7.776	2	60 • • • • •	¢



CATALOG NUMBER	DESCRIPTION	UPC CODE	WEIGHT	CASE QTY	PALLET QTY		IL	тх	СА	GA	
XTOR8B-W-PC1	CROSSTOUR MAXX, LED 81W, WALL MOUNT, FULL CUTOFF DOOR, 4000K, 120V PC, 120-277V, CARBON BRONZE	080083775309	7.776	2	60	•	•	•	•	•	¢
XTOR8B-W-PC2	CROSSTOUR MAXX, LED 81W, WALL MOUNT, FULL CUTOFF DOOR, 4000K, 208-277V PC, 120- 277V, CARBON BRONZE	080083775316	7.776	2	60	•	•	•	•	•	¢
XTOR8B-W-PMA	CROSSTOUR MAXX, LED 81W, WALL MOUNT, FULL CUTOFF DOOR, POLE MOUNT ARM, 4000K, 120-277V, CARBON BRONZE	080083775361	8.208	1	60	•	•	•	•	•	¢
XTOR8B-WT	CROSSTOUR MAXX, LED 81W, WALL MOUNT, FULL CUTOFF DOOR, 5000K, 120-277V, SUMMIT WHITE	080083775101	7.776	2	60	•	•	•	•	•	¢



CATALOG NUMBER	DESCRIPTION	UPC CODE	WEIGHT	CASE QTY		L TX CA GA	
Refractive Lens - LED							
XTOR12BRL	CROSSTOUR MAXX, LED 102W, WALL MOUNT, REFRACTIVE LENS, 5000K, 120-277V, CARBON BRONZE	€Ì€€ÈHÏÏJÍÌF	7.776	2	60 • •	• • • •	
XTOR12BRL-PC1	CROSSTOUR MAXX, LED 102W, WALL MOUNT, REFRACTIVE LENS, 5000K, 120-277V, CARBON BRONZE, 120V PC	€Ì €€Ì HÏ Ï JÍ €Í	7.776	2	60 • •	• • •	•
KTOR12BRL-PC2	CROSSTOUR MAXX, LED 102W, WALL MOUNT, REFRACTIVE LENS, 5000K, 120-277V, CARBON BRONZE, 208-277V PC	€Ì€€ÌHÏÏJIJJ	7.776	2	60 • •	• • •	
XTOR12BRL-PMA	CROSSTOUR MAXX, LED 102W, WALL MOUNT, REFRACTIVE LENS, 5000K, 120-277V, CARBON BRONZE, POLE MOUNT ARM	€Ì€€ÈHÏÏJIÏÍ	8.208	1	60 • •	• • •	
XTOR12BRL-W	CROSSTOUR MAXX, LED 102W, WALL MOUNT, REFRACTIVE LENS, 4000K, 120-277V, CARBON BRONZE	€Ì€EÌHÏÏJIÌG	³ 7.776	2	60 • •	• • •	
XTOR5ARL	CROSSTOUR MAXX LED 41W, WALL MOUNT, REFRACTIVE LENS DOOR, 120-277V, CARBON BRONZE, 5000K	080083655113	7.407	2	60 • •	• • •	
XTOR6BRL	CROSSTOUR MAXX, LED 58W, WALL MOUNT, REFRACTIVE LENS, 5000K, 120-277V, CARBON BRONZE	080083774821	7.776	2	60 • •	• • •	
XTOR6BRL-PC1	CROSSTOUR MAXX, LED 58W, WALL MOUNT, REFRACTIVE LENS, 5000K, 120-277V, CARBON BRONZE, 120V PC	080083774838	7.776	2	60 • •	• • •	
XTOR6BRL-PC2	CROSSTOUR MAXX, LED 58W, WALL MOUNT, REFRACTIVE LENS, 5000K, 120-277V, CARBON BRONZE, 208-277V PC	080083775156	7.776	2	60 • •	• • • •	
XTOR6BRL-PMA	CROSSTOUR MAXX, LED 58W, WALL MOUNT, REFRACTIVE LENS, POLE MOUNT ARM, 5000K, 120-277V, CARBON BRONZE	080083775170	8.208	1	60 • •	• • •	
XTOR6BRL-W	CROSSTOUR MAXX, LED 58W, WALL MOUNT, REFRACTIVE LENS, 4000K, 120-277V, CARBON BRONZE	080083775163	7.776	2	60 • •	• • •	
XTOR6BRL-W-PC1	CROSSTOUR MAXX, LED 58W, WALL MOUNT, REFRACTIVE LENS, 4000K, 120-277V, CARBON BRONZE, 120V PC	080083775293	7.776	2	60 • •	• • •	
XTOR6BRL-W-PC2	CROSSTOUR MAXX, LED 58W, WALL MOUNT, REFRACTIVE LENS, 4000K, 120-277V, CARBON BRONZE, 208-277V PC	080083775286	7.776	2	60 • •	• • •	
XTOR6BRL-W-PMA	CROSSTOUR MAXX, LED 58W, WALL MOUNT, REFRACTIVE LENS, POLE MOUNT ARM, 4000K, 120-277V, CARBON BRONZE	080083775354	8.208	1	60 • •	• • • •	
XTOR6BRL-WT	CROSSTOUR MAXX, LED 58W, WALL MOUNT, REFRACTIVE LENS, 5000K, 120-277V, SUMMIT WHITE	080083775194	7.776	2	60 • •	• • • •	
XTOR8BRL	CROSSTOUR MAXX, LED 81W, WALL MOUNT, REFRACTIVE LENS, 5000K, 120-277V, CARBON BRONZE	080083774852	7.776	2	60 • •	• • • •	
XTOR8BRL-PC1	CROSSTOUR MAXX, LED 81W, WALL MOUNT, REFRACTIVE LENS, 5000K, 120-277V, CARBON BRONZE, 120V PC	080083774876	7.776	2	60 • •	• • • •	
XTOR8BRL-PC2	CROSSTOUR MAXX, LED 81W, WALL MOUNT, REFRACTIVE LENS, 5000K, 120-277V, CARBON BRONZE, 208-277V PC	080083775088	7.776	2	60 • •	• • • •	
XTOR8BRL-PMA	CROSSTOUR MAXX, LED 81W, WALL MOUNT, REFRACTIVE LENS, POLE MOUNT ARM, 5000K, 120-277V, CARBON BRONZE	080083775125	8.208	1	60 • •	• • • •	
XTOR8BRL-W	CROSSTOUR MAXX, LED 81W, WALL MOUNT, REFRACTIVE LENS, 4000K, 120-277V, CARBON BRONZE	080083775095	7.776	2	60 • •	• • • •	
XTOR8BRL-W-PC1	CROSSTOUR MAXX, LED 81W, WALL MOUNT, REFRACTIVE LENS, 4000K, 120-277V, CARBON BRONZE, 120V PC	080083775323	7.776	2	60 • •	• • • •	
XTOR8BRL-W-PC2	CROSSTOUR MAXX, LED 81W, WALL MOUNT, REFRACTIVE LENS, 4000K, 120-277V, CARBON BRONZE, 208-277V PC	080083775330	7.776	2	60 • •	• • • •	
XTOR8BRL-W-PMA	CROSSTOUR MAXX, LED 81W, WALL MOUNT, REFRACTIVE LENS, POLE MOUNT ARM, 4000K, 120-277V, CARBON BRONZE	080083775378	8.208	2	60 • •	• • • •	
XTOR8BRL-WT	CROSSTOUR MAXX, LED 81W, WALL MOUNT, REFRACTIVE LENS, 5000K, 120-277V, SUMMIT WHITE	080083775668	7.776	2	60 • •	• • •	
Crosstour MAXX LED	Accessory						
WG-XTORMX	CROSSTOUR MAXX LED WIRE GUARD	080083665334	1.938	1	60	• •	
EWP/XTORMX	CROSSTOUR MAXX WALL PLATE, CARBON BRONZE	080083700592	10	1	120	• *	
					-		

Please reference the Cooper Lighting Stock Guide Terms and Conditions page. Pictures are a representation of product categories and may not illustrate the exact skus listed. Product information is subject to change without notice. Consult factory representative for additional information and inventory details. Visit www.cooperlighting.com for more product information.





CATALOG CASE PALLET UPC CODE NUMBER DESCRIPTION WEIGHT QTY QTY NJ IL TX CA GA **Crosstour - LED** Full Cutoff - LED XTOR1B CROSSTOUR, LED, 12W, SMALL HOUSING, FULL 240 • • • • • Þ 080083777969 3.574 6 CUTOFF, 5000K, 120-277V, CARBON BRONZE CROSSTOUR, LED, 12W, SMALL HOUSING, FULL XTOR1B-PC1 240 • • • • • ¢۵ 080083777990 3.574 6 CUTOFF, 5000K, 120-277V, 120V PC, CARBON BRONZE XTOR1B-W CROSSTOUR, LED, 12W, SMALL HOUSING, FULL 080083777983 3.574 6 240 • • • • • ◍ CUTOFF, 4000K, 120-277V, CARBON BRONZE CROSSTOUR, LED, 12W, SMALL HOUSING, FULL XTOR1B-WT 080083777976 3 574 6 240 • • • • • Þ CUTOFF, 5000K, 120-277V, SUMMIT WHITE XTOR2B CROSSTOUR, LED, 18W, SMALL HOUSING, FULL 080083592418 3.689 Ð 6 270 • • • • • CUTOFF, 5000K, 120-277V, CARBON BRONZE CROSSTOUR, LED, 18W, SMALL HOUSING, FULL XTOR2B-PC1 080083778249 3.689 6 240 • • • • • ക CUTOFF, 4000K, 120-277V, 120VPC CARBON **BRONZE** CROSSTOUR, LED, 18W, SMALL HOUSING, FULL XTOR2B-W Þ 080083778256 3.689 6 240 • • • • • CUTOFF, 4000K, 120-277V, CARBON BRONZE XTOR2B-WT CROSSTOUR LED 18W SMALL HOUSING FULL 080083592401 3.689 270 • • • • • ¢۵ 6 CUTOFF, 5000K, 120-277V, SUMMIT WHITE CROSSTOUR, LED, 26W, MEDIUM HOUSING, FULL 080083778041 Þ XTOR3B 3 66 6 270 • • • • • CUTOFF, 5000K, 120-277V, CARBON BRONZE XTOR3B-PC1 CROSSTOUR, LED, 26W, MEDIUM HOUSING, FULL 080083778072 3.66 270 • Þ 6 CUTOFF, 5000K, 120-277V, CARBON BRONZE XTOR3B-W CROSSTOUR, LED, 26W, MEDIUM HOUSING, FULL 080083778058 ¢ 270 • • • • • 3 66 6 CUTOFF, 4000K, 120-277V, CARBON BRONZE XTOR3B-WT CROSSTOUR, LED, 26W, MEDIUM HOUSING, FULL 080083778065 Þ 3.66 6 270 • • • • • CUTOFF, 5000K, 120-277V, CARBON SUMMIT WHITE Crosstour LED Accessory WG/XTOR WIRE GUARD FOR CROSSTOUR 080083607402 1.75 15 120 ി EWP/XTOR CROSSTOUR WALL PLATE, CARBON BRONZE 117 Ð 080083700578 4 1

080083700585

4

1 117

CROSSTOUR WALL PLATE, SUMMIT WHITE



EWP/XTOR-WT

	CATALOG NUMBER	DESCRIPTION	UPC CODE	WEIGHT		PALLET QTY NJ IL TX CA GA
Wal-Pak						
	Refractive Lens - LED					
	WPL4B	WAL-PAK, LED, 32W, 4199 LUMENS, 120-277V, 5000K, STANDARD BRONZE, REFRACTIVE LENS	080083751365	5 12.892	1	24 • • • * •
	WPL3B	WAL-PAK, LED, 27W, 3,333 LUMENS, 120-277V, 5000K, STANDARD BRONZE, REFRACTIVE LENS	080083751372	2 12.892	1	24 • * 🕸
	WPL6B	WAL-PAK, LED, 46W, 5883 LUMENS, 120-277V, 5000K, STANDARD BRONZE, REFRACTIVE LENS	080083751402	2 12.892	1	24 • * 🕸
	Refractive Lens - Pulse	e Start Metal Halide				
	WPP15	WAL-PAK 150W MP MULTI-TAP BOROSILICATE GLASS WALL MOUNT, W/LAMP BRONZE, HINGED REMOVABLE DOOR	080083541164	16.379	1	24 • • • • * •
-	WPP25	WAL-PAK 250W MP MULTI-TAP BOROSILICATE GLASS WALL MOUNT, W/LAMP BRONZE, HINGED REMOVABLE DOOR	080083541171	24.6	1	24 • • • • • * E
	WPP40	WAL-PAK 400W MP MULTI-TAP BOROSILICATE GLASS WALL MOUNT, W/LAMP BRONZE, HINGED REMOVABLE DOOR	080083541195	5 12.169	1	24 • • • • • • ★€•
	Refractive Lens - High	Pressure Sodium				
	WPS15	WAL-PAK 150W HPS MULTI-TAP BOROSILICATE GLASS WALL MOUNT, W/LAMP BRONZE, HINGED REMOVABLE DOOR	080083541218	3 10.146	1	36 • *
-	WPS25	WAL-PAK 250W HPS MULTI-TAP BOROSILICATE GLASS WALL MOUNT, W/LAMP BRONZE, HINGED REMOVABLE DOOR	080083541225	9.623	1	24 • • *
	WPS40	WAL-PAK 400W HPS MULTI-TAP BOROSILICATE GLASS WALL MOUNT, W/LAMP BRONZE, HINGED REMOVABLE DOOR	080083541232	2 10.898	1	24 • *
	Full Cutoff - LED					
	WPL3BC	WAL-PAK, 27W, 120-277V, FULL CUTOFF, BRONZE, 5000K, WALL MOUNT	080083751396	6 12.892	1	24 • * 🕸
	WPL4BC	WAL-PAK, 32W, 120-277V, FULL CUTOFF, BRONZE, 5000K, WALL MOUNT	080083751389	9 12.892	1	24 • * •
	WPL6BC	WAL-PAK, 46W, 120-277V, FULL CUTOFF, BRONZE, 5000K, WALL MOUNT	080083751419	9 12.892	1	24
	Full Cutoff - Pulse Star	rt Metal Halide				
	WPP15C	WAL-PAK 150W MP MULTI-TAP FULL CUTOFF WALL MOUNT, W/LAMP BRONZE, HINGED REMOVABLE DOOR	080083541249	22.8	1	24 • * 🕸
	WPP25C	WAL-PAK 250W MP MULTI-TAP FULL CUTOFF WALL MOUNT, W/LAMP BRONZE, HINGED REMOVABLE DOOR	080083541256	5 22.8	1	24 • ★€�
	Wal-Pak Accessory					
	WG/WPGL	WAL-PAK BOROSILICATE GLASS DOOR WIRE GUARD	080083545674	1.679	1	63
	WG/WPFC	WAL-PAK FULL CUTOFF DOOR WIRE GUARD	080083545698	1.679	1	30
	WG/WPFL	WAL-PAK FLAT LENS DOOR WIRE GUARD	080083545681	1.317	1	30 •

Floodlight



	CATALOG NUMBER	DESCRIPTION	UPC CODE	WEIGHT		PALLET QTY NJ IL	TX CA GA	
ight Falco	on LED Floodlight							
	Small Knuckle Mount							
	NFFLD-S-C15-KNC-UNV	NIGHT FALCON SMALL, 52W, 4000K, 120-277V,	080083760268	13.34	1	48	•	¢
	NFFLD-S-C70-KNC-UNV	6X6, KNUCKLE, CARBON BRONZE NIGHT FALCON SMALL, 20W, 4000K, 120-277V,	080083760282	13.34	1	48	•	1
-		6X6, KNUCKLE, CARBON BRONZE						•
	Small Trunnion Mount							
	NFFLD-S-C70-T-UNV	NIGHT FALCON SMALL, 20W, 4000K, 120-277V,	080083760299	13.34	1	48	•	¢
T	NFFLD-S-C15-T-UNV	6X6, TRUNNION, CARBON BRONZE NIGHT FALCON SMALL, 52W, 4000K, 120-277V, 6X6, TRUNNION, CARBON BRONZE	080083760275	13.34	1	48	•	¢
-	Slipfitter Mount							
	NFFLD-A25-S	NIGHT FALCON, 85W, 4000K, 120-277V, 6X6,	080083721061	19.752	1	20 • •	• • •	4
have	NFFLD-A40-S	SLIPFITTER, CARBON BRONZE NIGHT FALCON, 129W, 4000K, 120-277V, 6X6,	080083721085	19.7	1	20 • •	• • •	(
n.		SLIPFITTER, CARBON BRONZE NIGHT FALCON LED FLOODLIGHT VANDAL	00000747002					^
1. 44 C	VS/NFFLD	SHIELD	080083747993	5 1	1	126	• •	P
		NIGHT FALCON LED FLOODLIGHT WIRE GUARD NIGHT FALCON, 129W, 4000K, 120-277V, 6X6,	080083748006		1	126	• •	@ @
	NFFLD-A40-E-UNV-66-S-CB- PER	SLIPFITTER, 3 PIN PHOTOCONTROL CARBON BRONZE	080083746262	19.752	1	20 •	•	QB
	TS2/NFFLD-CB	NIGHT FALCON LED FLOODLIGHT TOP AND SIDE VISOR, BRONZE	080083736270	1	1	126	• •	¢
	Trunnion Mount							
	NFFLD-A25-T	NIGHT FALCON, 85W, 4000K, 120-277V, 6X6,	080083721078	19.752	1	20 • •	• • •	¢
	NFFLD-A40-T	TRUNNION, CARBON BRONZE NIGHT FALCON, 129W, 4000K, 120-277V, 6X6,	080083721092	22.85	1	20 • •	• • •	¢
L	NFFLD-A40-E-UNV-66-T-CB-	TRUNNION, CARBON BRONZE NIGHT FALCON, 129W, 4000K, 120-277V, 6X6,	080083765171	19.752	1	20 •	•	¢
	PER	TRUNNION, 3 PIN PHOTOCONTROL, CARBON BRONZE						
	Large Slipfitter Mount							
	NFFLD-L-B100-S	NIGHT FALCON, 256W, 4000K, 120-277V, 6X6, TRUNNION, CARBON BRONZE	080083760992	47.75	1	6••	• • •	¢
1	NFFLD-L-B75-S	NIGHT FALCON, 179W, 4000K, 120-277V, 6X6, SLIPFITTER, CARBON BRONZE	080083762071	47.75	1	6		¢
	Large Trunnion Mount							
	NFFLD-L-B100-T	NIGHT FALCON, 256W, 4000K, 120-277V, 6X6, TRUNNION, CARBON BRONZE	080083761005	47.75	1	6 •	• • •	¢
	NFFLD-L-B75-T	NIGHT FALCON, 179W, 4000K, 120-277V, 6X6,	080083762088	47.75	1	6		¢
S.		TRUNNION, CARBON BRONZE						
stour	Floodlight							
	Knuckle Mount							
	XTORFLD-KNC	CROSSTOUR, KNUCKLE FLOODLIGHT KIT	080083619115	1.352	12	420 • •	• • •	¢
		CARBON BRONZE, INCLUDES 1/2" KNUCKLE PLATE, SMALL AND LARGE VISOR AND IMPACT SHIELD. CROSSTOUR LUMINAIRE SOLD						
4	XTORFLD-KNC-WT	SEPARATELY. CROSSTOUR, KNUCKLE FLOODLIGHT KIT	080083619139	1.421	4	120	•	¢
		SUMMIT WHITE, INCLUDES 1/2" KNUCKLE PLATE, SMALL AND LARGE VISOR AND IMPACT SHIELD. CROSSTOUR LUMINAIRE SOLD SEPARATELY.			·			·
	Trunnion Mount							
	XTORFLD-TRN	CROSSTOUR, TRUNNION FLOODLIGHT KIT	080083619153	1.968	4	120 • •	• • •	¢
1		CARBON BRONZE, INCLUDES TRUNNION BRACKET, SMALL AND LARGE VISOR AND						
Ca		IMPACT SHIELD. CROSSTOUR LUMINAIRE SOLD SEPARATELY.						
	XTORFLD-TRN-WT	CROSSTOUR, TRUNNION FLOODLIGHT KIT	080083619177	2.006	4	120	• •	¢
		SUMMIT WHITE, INCLUDES TRUNNION BRACKET, SMALL AND LARGE VISOR AND IMPACT SHIELD.						
		CROSSTOUR LUMINAIRE SOLD SEPARATELY.						



	CATALOG NUMBER	DESCRIPTION	UPC CODE	WEIGHT	CASE QTY	PALLET QTY NJ IL TX CA GA
/arrior						
T	Slipfitter - Pulse S	tart Metal Halide				
	XP25	WARRIOR FLOODLIGHT 250W MP MULTI-TAP SLIPFITTER W/LAMP BRONZE	623961751479	13.752	1	24 • • ★ € 🍕
	XP40	WARRIOR FLOODLIGHT 400W MP MULTI-TAP SLIPFITTER W/LAMP BRONZE	623961754463	33	1	24 • • • • • ★ € �
	Slipfitter - High Pr	ressure Sodium				
	XS40	WARRIOR FLOODLIGHT 400W HPS MULTI-TAP SLIPFITTER W/LAMP BRONZE	662400117476	34	1	24 🕴 🔸 🔊
	Trunnion - Pulse S	Start Metal Halide				
0	WP25	WARRIOR FLOODLIGHT 250W MP MULTI-TAP TRUNNION W/LAMP BRONZE	623961754487	15.088	1	24 • ★€¶
	WP40	WARRIOR FLOODLIGHT 400W MP MULTI-TAP TRUNNION W/LAMP BRONZE	623961754524	12.784	1	20 • • • • • * E
	Trunnion - High P	ressure Sodium				
	WS40	WARRIOR FLOODLIGHT 400W HPS MULTI-TAP TRUNNION W/LAMP BRONZE	662400117360	38	1	24 • * 4
lighthawk						
	Slipfitter - Metal H		000004505005			
	MHNKS1K	NIGHTHAWK FLOODLIGHT, 1000W MH MULTI-TAP SLIPFITTER W/LAMP BRONZE	623961565205	64	1	16 • • • • • • • • * •
	Yoke - Metal Halid	le				
Le r	MHNKY1K	NIGHTHAWK FLOODLIGHT, 1000W MH MULTI-TAP YOKE W/LAMP BRONZE	623961565328	65.17	1	12 🛛 • • • * 🔊
) a rikin a /O						
Parking/C Quadcast -						
guuuuu31 -	Quadcast - LED					
	QDCOV	QUADCAST COVER	080083727261	1	1	1
	QDCAST1B	QUADCAST LED PARKING GARAGE/CANOPY, 56W, HINGED DOOR. UNIVERSAL MOUNTING PLATE, 4-LED OPTICAL PANELS, 120V-277V, 4000K, CONCRETE GREY	080083632749	8.8	4	48



Quadcast Birdguard QDPBG QUADCAST LED PARKING GARAGE, 6" PENDANT 080083650989 BIRD GUARD

Area / Site



36 • * 🕸

1.95

1

CATALOG CASE PALLET NUMBER DESCRIPTION UPC CODE WEIGHT QTY QTY NJ IL TX CA GA Prevail LED LED PRVS-A40-UNV-T3 PREVAIL LED AREA/SITE, 143W, 15,100 LUMENS, 16 • • • • • Þ 080083746231 15 1 -T3, 4000K, 120-277V, STANDARD MOUNTING ARM, BRONZE PREVAIL LED AREA/SITE, 87W, 10,200 LUMENS, PRVS-A25-UNV-T3 16 • • • • • Þ 080083746224 14.5 1 T3, 4000K, 120-277V, STANDARD MOUNTING ARM, BRONZE PREVAIL LED AREA/SITE, 57W, 6,100 LUMENS, T3, 080083746217 PRVS-A15-UNV-T3 14 1 16 • Þ • • 4000K, 120-277V, STANDARD MOUNTING ARM, BRONZE PREVAIL LED AREA/SITE, 57W, 6,100 LUMENS, T3, 080083745715 PRVS-A15-UNV-T3-MSP/DIM-14 1 16 • • ☜ 130 4000K 120-277V STANDARD MOUNTING ARM BRONZE, DIMMING AND OCCUPANCY SENSOR PREVAIL LED AREA/SITE, 57W, 6,100 LUMENS, T4, 080083753499 • • PRVS-A15-UNV-T4 Þ 14 1 16 • 4000K, 120-277V, STANDARD MOUNTING ARM, BRONZE PRVS-A25-UNV-T3-MSP/DIM-PREVAIL LED AREA/SITE, 87W, 10,200 LUMENS, 080083745722 14.5 1 16 • Þ T3. 4000K. 120-277V. STANDARD MOUNTING ARM. 1.30 BRONZE, DIMMING AND OCCUPANCY SENSOR PRVS-A25-UNV-T4 PREVAIL LED AREA/SITE, 87W, 10,200 LUMENS, Ð 080083753482 16 • • • • • 14.5 1 T4, 4000K, 120-277V, STANDARD MOUNTING ARM, BRONZE PRVS-A40-UNV-T3-MSP/DIM-PREVAIL LED AREA/SITE, 143W, 15,100 LUMENS, 080083745739 15 1 16 • • ¢۵ L30 T3, 4000K, 120-277V, STANDARD MOUNTING ARM, BRONZE, DIMMING AND OCCUPANCY CENTER PRVS-A40-UNV-T4 PREVAIL LED AREA/SITE, 143W, 15,100 LUMENS, Þ 16 • • • • • 080083753475 15 1 T4, 4000K, 120-277V, STANDARD MOUNTING ARM, BRONZE PRVWM-BZ PREVAIL LED AREA/SITE, WALL MOUNT ARM 080083764198 6 ¢۵ 1 45 ASSEMBLY, BRONZE PREVAIL LED AREA/SITE, 57W, 6,100 LUMENS, T5, 080083774623 Þ PRV-A15-D-UNV-T5-SA-BZ 14 1 16 4000K, 120-277V, STANDARD MOUNTING ARM, BRONZE PRV-A25-D-UNV-T5-SA-BZ PREVAIL LED AREA/SITE, 87W, 10,200 LUMENS Þ 080083774630 14.5 1 16 T5, 4000K, 120-277V, STANDARD MOUNTING ARM, BRONZE PREVAIL LED AREA/SITE, 143W, 14600 LUMENS, PRV-A40-D-UNV-T5-SA-BZ Þ 080083774647 14 1 16 ٠ T5, 4000K, 120-277V, STANDARD MOUNTING ARM,

Prevail LED Pole and Fixture Combo

BRONZE

LED					
PFPRV-1-A15-T3-15	PREVAIL LED AREA/SITE POLE AND FIXTURE COMBO, 57W, 6,100 LUMENS, T3, 4000K, 120-277V, STANDARD MOUNTING ARM, BRONZE, SINGLE FIXTURE, 80MPH, 15FT	080083765164	1	1	1 • • * 40•
PFPRV-1-A15-T4-15	PREVAIL LED AREA/SITE POLE AND FIXTURE COMBO, 57W, 6,100 LUMENS, T4, 4000K, 120-277V, STANDARD MOUNTING ARM, BRONZE, SINGLE FIXTURE, 80MPH, 15FT	080083765157	1	1	1 • • * 40•
PFPRV-1-A25-T3-15	PREVAIL LED AREA/SITE POLE AND FIXTURE COMBO, 87W, 10,200 LUMENS, T3, 4000K, 120- 277V, STANDARD MOUNTING ARM, BRONZE, SINGLE FIXTURE, 80MPH, 15FT	080083765140	1	1	1 • 🛛 🔺 🕸
PFPRV-1-A25-T3-20	PREVAIL LED AREA/SITE POLE AND FIXTURE COMBO, 87W, 10,200 LUMENS, T3, 4000K, 120- 277V, STANDARD MOUNTING ARM, BRONZE, SINGLE FIXTURE, 80MPH, 20FT	080083765126	1	1	1 • • • • * 40•
PFPRV-1-A25-T3-25	PREVAIL LED AREA/SITE POLE AND FIXTURE COMBO, 87W, 10,200 LUMENS, T3, 4000K, 120- 277V, STANDARD MOUNTING ARM, BRONZE, SINGLE FIXTURE, 80MPH, 25FT	080083765089	1	1	1 • • • • * * *
PFPRV-1-A25-T4-20	PREVAIL LED AREA/SITE POLE AND FIXTURE COMBO, 87W, 10,200 LUMENS, T4, 4000K, 120- 277V, STANDARD MOUNTING ARM, BRONZE, SINGLE FIXTURE, 80MPH, 20FT	080083765119	1	1	1 • • • • * * *
PFPRV-1-A25-T4-25	PREVAIL LED AREA/SITE POLE AND FIXTURE COMBO, 87W, 10,200 LUMENS, T4, 4000K, 120- 277V, STANDARD MOUNTING ARM, BRONZE, SINGLE FIXTURE, 80MPH, 25FT	080083765072	1	1	1 • • • • * * @
PFPRV-1-A40-T3-15	PREVAIL LED AREA/SITE POLE AND FIXTURE COMBO, 143W, 15,100 LUMENS, T3, 4000K, 120- 277V, STANDARD MOUNTING ARM, BRONZE, SINGLE FIXTURE, 80MPH, 15FT	080083765133	1	1	1 • • • •
PFPRV-1-A40-T3-20	PREVAIL LED AREA/SITE POLE AND FIXTURE COMBO, 143W, 15,100 LUMENS, T3, 4000K, 120- 277V, STANDARD MOUNTING ARM, BRONZE, SINGLE FIXTURE, 80MPH, 20FT	080083765102	1	1	1 • • • • * * *

🛨 Indicates ARRA Eligible Product 🛛 📵 Indicates EISA Compliant Pulse Start Products 🛛 🐠 Indicates Off the Shelf Product



Please reference the Cooper Lighting Stock Guide Terms and Conditions page. Pictures are a representation of product categories and may not illustrate the exact skus listed. Product information is subject to change without notice. Consult factory representative for additional information and inventory details. Visit www.cooperlighting.com for more product information.

CATALOG NUMBER	DESCRIPTION	UPC CODE	WEIGHT		PALLET QTY NJ IL TX CA GA
PFPRV-1-A40-T3-20-9	PREVAIL LED AREA/SITE POLE AND FIXTURE COMBO, 143W, 15,100 LUMENS, T3, 4000K, 120- 277V, STANDARD MOUNTING ARM, BRONZE, SINGLE FIXTURE, 90MPH, 20FT	080083764204	1	1	1 • *
PFPRV-1-A40-T3-25	PREVAIL LED AREA/SITE POLE AND FIXTURE COMBO, 143W, 15,100 LUMENS, T3, 4000K, 120- 277V, STANDARD MOUNTING ARM, BRONZE, SINGLE FIXTURE, 80MPH, 25FT	080083765065	1	1	1 • • • • •
PFPRV-1-A40-T3-30-0	PREVAIL LED AREA/SITE POLE AND FIXTURE COMBO, 143W, 15,100 LUMENS, T3, 4000K, 120- 277V, STANDARD MOUNTING ARM, BRONZE, SINGLE FIXTURE, 100MPH, 30FT	080083765027	1	1	1 • •
PFPRV-1-A40-T3-30-9	PREVAIL LED AREA/SITE POLE AND FIXTURE COMBO, 143W, 15,100 LUMENS, T3, 4000K, 120- 277V, STANDARD MOUNTING ARM, BRONZE, SINGLE FIXTURE, 90MPH, 30FT	080083765041	1	1	1 • *
PFPRV-1-A40-T4-20	PREVAIL LED AREA/SITE POLE AND FIXTURE COMBO, 143W, 15,100 LUMENS, T4, 4000K, 120- 277V, STANDARD MOUNTING ARM, BRONZE, SINGLE FIXTURE, 80MPH, 20FT	080083765096	1	1	1 • • • • •
PFPRV-1-A40-T4-25	PREVAIL LED AREA/SITE POLE AND FIXTURE COMBO, 143W, 15,100 LUMENS, T4, 4000K, 120- 277V, STANDARD MOUNTING ARM, BRONZE, SINGLE FIXTURE, 80MPH, 25FT	080083765058	1	1	1 • • • • •
PFPRV-1-A40-T4-30-0	PREVAIL LED AREA/SITE POLE AND FIXTURE COMBO, 143W, 15,100 LUMENS, T4, 4000K, 120- 277V, STANDARD MOUNTING ARM, BRONZE, SINGLE FIXTURE, 100MPH, 30FT	080083765010	1	1	1 • *
PFPRV-1-A40-T4-30-9	PREVAIL LED AREA/SITE POLE AND FIXTURE COMBO, 143W, 15,100 LUMENS, T4, 4000K, 120- 277V, STANDARD MOUNTING ARM, BRONZE, SINGLE FIXTURE, 90MPH, 30FT	080083765034	1	1	1 • *
PFPRV-2-A25-T3-20	PREVAIL LED AREA/SITE POLE AND FIXTURE COMBO, 87W, 10,200 LUMENS, T3, 4000K, 120- 277V, STANDARD MOUNTING ARM, BRONZE, 2 FIXTURES, 80MPH, 20FT	080083765003	1	1	1 • • • • •
PFPRV-2-A25-T3-25	PREVAIL LED AREA/SITE POLE AND FIXTURE COMBO, 87W, 10,200 LUMENS, T3, 4000K, 120- 277V, STANDARD MOUNTING ARM, BRONZE, 2 FIXTURES, 80MPH, 25FT	080083764983	1	1	1 • • • • •
PFPRV-2-A25-T3-25-0	PREVAIL LED AREA/SITE POLE AND FIXTURE COMBO, 87W, 10,200 LUMENS, T3, 4000K, 120- 277V, STANDARD MOUNTING ARM, BRONZE, 2 FIXTURES, 100MPH, 25FT	080083764242	1	1	1 • • • • •
PFPRV-2-A25-T3-30	PREVAIL LED AREA/SITE POLE AND FIXTURE COMBO, 87W, 10,200 LUMENS, T3, 4000K, 120- 277V, STANDARD MOUNTING ARM, BRONZE, 2 FIXTURES, 80MPH, 30FT	080083764969	1	1	1 • *
PFPRV-2-A25-T3-30-0	PREVAIL LED AREA/SITE POLE AND FIXTURE COMBO, 87W, 10,200 LUMENS, T3, 4000K, 120- 277V, STANDARD MOUNTING ARM, BRONZE, 2 FIXTURES, 100MPH, 30FT	080083764228	1	1	1 • *
PFPRV-2-A40-T3-20	PREVAIL LED AREA/SITE POLE AND FIXTURE COMBO, 143W, 15,100 LUMENS, T3, 4000K, 120- 277V, STANDARD MOUNTING ARM, BRONZE, 2 FIXTURES, 80MPH, 20FT	080083764990	1	1	1 • • • • •
PFPRV-2-A40-T3-25	PREVAIL LED AREA/SITE POLE AND FIXTURE COMBO, 143W, 15,100 LUMENS, T3, 4000K, 120- 277V, STANDARD MOUNTING ARM, BRONZE, 2 FIXTURES, 80MPH, 25FT	080083764976	1	1	1 • • • • •
PFPRV-2-A40-T3-25-0	PREVAIL LED AREA/SITE POLE AND FIXTURE COMBO, 143W, 15,100 LUMENS, T3, 4000K, 120- 277V, STANDARD MOUNTING ARM, BRONZE, 2 FIXTURES, 100MPH, 25FT	080083764235	1	1	1 • • • • •
PFPRV-2-A40-T3-30	PREVAIL LED AREA/SITE POLE AND FIXTURE COMBO, 143W, 15,100 LUMENS, T3, 4000K, 120- 277V, STANDARD MOUNTING ARM, BRONZE, 2 FIXTURES, 80MPH, 30FT	080083764259	1	1	1 • *
PFPRV-2-A40-T3-30-0	PREVAIL LED AREA/SITE POLE AND FIXTURE COMBO, 143W, 15,100 LUMENS, T3, 4000K, 120- 277V, STANDARD MOUNTING ARM, BRONZE, 2 FIXTURES, 100MPH, 30FT	080083764211	1	1	1 • •
PFPRV-1-A15-T3-15-N/AB	PREVAIL LED AREA/SITE POLE AND FIXTURE COMBO, 57W, 6,100 LUMENS, T3, 4000K, 120-277V, STANDARD MOUNTING ARM, BRONZE, SINGLE FIXTURE, 80MPH, 15FT, NO ANCHOR BOLTS		1	1	1 • •
PFPRV-1-A15-T4-15-N/AB	PREVAIL LED AREA/SITE POLE AND FIXTURE COMBO, 57W, 6,100 LUMENS, T4, 4000K, 120-277V, STANDARD MOUNTING ARM, BRONZE, SINGLE FIXTURE, 80MPH, 15FT, NO ANCHOR BOLTS	€Ì €€Ì HÏ Ï JI G	ŗ	1	1 • •
PFPRV-1-A25-T3-15-N/AB	PREVAIL LED AREA/SITE POLE AND FIXTURE	€Ì€€ÌHÏÏJIF⊦	+ 1	1	1 •

Please reference the Cooper Lighting Stock Guide Terms and Conditions page. Pictures are a representation of product categories and may not illustrate the exact skus listed. Product information is subject to change without notice. Consult factory representative for additional information and inventory details. Visit www.cooperlighting.com for more product information.

Powering Business Worldwide

NUMBER	DESCRIPTION	UPC CODE	CASI WEIGHT QTY		
NOMBER	COMBO, 87W, 10,200 LUMENS, T3, 4000K, 120- 277V, STANDARD MOUNTING ARM, BRONZE, SINGLE FIXTURE, 80MPH, 15FT, NO ANCHOR BOLTS				
PFPRV-1-A25-T3-20-N/AB	PREVAIL LED AREA/SITE POLE AND FIXTURE COMBO, 87W, 10,200 LUMENS, T3, 4000K, 120- 277V, STANDARD MOUNTING ARM, BRONZE, SINGLE FIXTURE, 80MPH, 20FT, NO ANCHOR BOLTS	€Ì €€Ì HÏ Ï JI €Î	1 1	1 • • • •	9
PFPRV-1-A25-T3-25-N/AB	PREVAIL LED AREA/SITE POLE AND FIXTURE COMBO, 87W, 10,200 LUMENS, T3, 4000K, 120- 277V, STANDARD MOUNTING ARM, BRONZE, SINGLE FIXTURE, 80MPH, 25FT, NO ANCHOR BOLTS	€Ì €€Ì HÏ Ï JHJ€	1 1	1 • • • •	1
PFPRV-1-A25-T4-20-N/AB	PREVAIL LED AREA/SITE POLE AND FIXTURE COMBO, 87W, 10,200 LUMENS, T4, 4000K, 120- 277V, STANDARD MOUNTING ARM, BRONZE, SINGLE FIXTURE, 80MPH, 20FT, NO ANCHOR BOLTS	€Ì €€Ì HÏ Ï JHÌ H	1 1	1 • • • •	٩
PFPRV-1-A25-T4-25-N/AB	PREVAIL LED AREA/SITE POLE AND FIXTURE COMBO, 87W, 10,200 LUMENS, T4, 4000K, 120- 277V, STANDARD MOUNTING ARM, BRONZE, SINGLE FIXTURE, 80MPH, 25FT, NO ANCHOR BOLTS	€Ì€€ÌHÏÏJHÏÎ	1 1	1 • • • •	Ø
PFPRV-1-A40-T3-20-9-N/AB	PREVAIL LED AREA/SITE POLE AND FIXTURE COMBO, 143W, 15,100 LUMENS, T3, 4000K, 120- 277V, STANDARD MOUNTING ARM, BRONZE, SINGLE FIXTURE, 90MPH, 20FT, NO ANCHOR BOLTS	€Ì€EÌHÏÏJHÌJ	1 1	1	۷
PFPRV-1-A40-T3-20-N/AB	PREVAIL LED AREA/SITE POLE AND FIXTURE COMBO, 143W, 15,100 LUMENS, T3, 4000K, 120- 277V, STANDARD MOUNTING ARM, BRONZE, SINGLE FIXTURE, 80MPH, 20FT, NO ANCHOR BOLTS	€Ì€EÌHÏÏĴĤ	1 1	1 • • • • *	•
PFPRV-1-A40-T3-30-0-N/AB	PREVAIL LED AREA/SITE POLE AND FIXTURE COMBO, 143W, 15,100 LUMENS, T3, 4000K, 120- 277V, STANDARD MOUNTING ARM, BRONZE, SINGLE FIXTURE, 100MPH, 30FT, NO ANCHOR BOLTS	€Ì€€ÌHÏÏJIII	1 1	1 • ★	
PFPRV-1-A40-T3-30-9-N/AB	PREVAIL LED AREA/SITE POLE AND FIXTURE COMBO, 143W, 15,100 LUMENS, T3, 4000K, 120- 277V, STANDARD MOUNTING ARM, BRONZE, SINGLE FIXTURE, 90MPH, 30FT, NO ANCHOR BOLTS	€Ì€€ÌHÏÏJÍII	H 1 1	1 • *	•
PFPRV-1-A40-T4-20-N/AB	PREVAIL LED AREA/SITE POLE AND FIXTURE COMBO, 143W, 15,100 LUMENS, T4, 4000K, 120- 277V, STANDARD MOUNTING ARM, BRONZE, SINGLE FIXTURE, 80MPH, 20FT, NO ANCHOR BOLTS	€Ì€EÌHÏÏJÎGÌ	1 1	1 • • • • *	
PFPRV-1-A40-T4-25-N/AB	PREVAIL LED AREA/SITE POLE AND FIXTURE COMBO, 143W, 15,100 LUMENS, T4, 4000K, 120- 277V, STANDARD MOUNTING ARM, BRONZE, SINGLE FIXTURE, 80MPH, 25FT, NO ANCHOR BOLTS	€Ì €EÌ HÏ Ï JÎ €I	1 1	1 • • • • *	8
PFPRV-1-A40-T4-30-0-N/AB	PREVAIL LED AREA/SITE POLE AND FIXTURE COMBO, 143W, 15,100 LUMENS, T4, 4000K, 120- 277V, STANDARD MOUNTING ARM, BRONZE, SINGLE FIXTURE, 100MPH, 30FT, NO ANCHOR BOLTS	€Ì €€Ì HÏ Ï JHÍ (G 1 1	1 •	•
PFPRV-1-A40-T4-30-9-N/AB	PREVAIL LED AREA/SITE POLE AND FIXTURE COMBO, 143W, 15,100 LUMENS, T4, 4000K, 120- 277V, STANDARD MOUNTING ARM, BRONZE, SINGLE FIXTURE, 90MPH, 30FT, NO ANCHOR BOLTS	€Ì €€Ì HÌ Ì JH Ì	Í 1 1	1 •	
PFPRV-2-A25-T3-20-N/AB	PREVAIL LED AREA/SITE POLE AND FIXTURE COMBO, 87W, 10,200 LUMENS, T3, 4000K, 120- 277V, STANDARD MOUNTING ARM, BRONZE, 2 FIXTURES, 80MPH, 20FT, NO ANCHOR BOLTS	€Ì€€ÌHÏJH+	i 1 1	1 • • • •	
PFPRV-2-A25-T3-25-0-N/AB	PREVAIL LED AREA/SITE POLE AND FIXTURE COMBO, 87W, 10,200 LUMENS, T3, 4000K, 120- 277V, STANDARD MOUNTING ARM, BRONZE, 2 FIXTURES, 100MPH, 25FT, NO ANCHOR BOLTS	€Ì€€ÌHÏJHF	1 1 1		
PFPRV-2-A25-T3-25-N/AB	PREVAIL LED AREA/SITE POLE AND FIXTURE COMBO, 87W, 10,200 LUMENS, T3, 4000K, 120- 277V, STANDARD MOUNTING ARM, BRONZE, 2 FIXTURES, 80MPH, 25FT, NO ANCHOR BOLTS	€Ì€€ÌHÏÏJHG			
PFPRV-2-A25-T3-30-0-N/AB	PREVAIL LED AREA/SITE POLE AND FIXTURE COMBO, 87W, 10,200 LUMENS, T3, 4000K, 120- 277V, STANDARD MOUNTING ARM, BRONZE, 2 FIXTURES, 100MPH, 30FT, NO ANCHOR BOLTS	€Ì€€ÌHÏJG	JF 1 1	1 •	
PFPRV-2-A25-T3-30-N/AB	PREVAIL LED AREA/SITE POLE AND FIXTURE COMBO, 87W, 10,200 LUMENS, T3, 4000K, 120- 277V, STANDARD MOUNTING ARM, BRONZE, 2	€Ì€€ÌHÏÏJH€	ä 1 1	1 •	

🖈 Indicates ARRA Eligible Product 🛛 🗊 Indicates EISA Compliant Pulse Start Products 🔹 🐠 Indicates Off the Shelf Product



Please reference the Cooper Lighting Stock Guide Terms and Conditions page. Pictures are a representation of product categories and may not illustrate the exact skus listed. Product information is subject to change without notice. Consult factory representative for additional information and inventory details. Visit www.cooperlighting.com for more product information.

CATALOG NUMBER	DESCRIPTION	UPC CODE WEIGHT		PALLET QTY NJ IL TX CA GA
	FIXTURES, 80MPH, 30FT, NO ANCHOR BOLTS			
PFPRV-2-A40-T3-20-N/AB	PREVAIL LED AREA/SITE POLE AND FIXTURE COMBO, 143W, 15,100 LUMENS, T3, 4000K, 120- 277V, STANDARD MOUNTING ARM, BRONZE, 2 FIXTURES, 80MPH, 20FT, NO ANCHOR BOLTS	eÌ€EÌHÏÏJCÎI 1	1	1 • • • • •
PFPRV-2-A40-T3-25-0-N/AB	PREVAIL LED AREA/SITE POLE AND FIXTURE COMBO, 143W, 15,100 LUMENS, T3, 4000K, 120- 277V, STANDARD MOUNTING ARM, BRONZE, 2 FIXTURES, 100MPH, 25FT, NO ANCHOR BOLTS	eÌ€eÌHÏÏJG΀ 1	1	1 • • • • •
PFPRV-2-A40-T3-25-N/AB	PREVAIL LED AREA/SITE POLE AND FIXTURE COMBO, 143W, 15,100 LUMENS, T3, 4000K, 120- 277V, STANDARD MOUNTING ARM, BRONZE, 2 FIXTURES, 80MPH, 25FT, NO ANCHOR BOLTS	eÌeeÈHiïjíjì 1	1	1 • • • • * •
PFPRV-2-A40-T3-30-0-N/AB	PREVAIL LED AREA/SITE POLE AND FIXTURE COMBO, 143W, 15,100 LUMENS, T3, 4000K, 120- 277V, STANDARD MOUNTING ARM, BRONZE, 2 FIXTURES, 100MPH, 30FT, NO ANCHOR BOLTS	eÌ€EÌHÏÏJIÍF 1	1	1 • * * •
PFPRV-2-A40-T3-30-N/AB	PREVAIL LED AREA/SITE POLE AND FIXTURE COMBO, 143W, 15,100 LUMENS, T3, 4000K, 120- 277V, STANDARD MOUNTING ARM, BRONZE, 2 FIXTURES, 80MPH, 30FT, NO ANCHOR BOLTS	eìeeìhiïJGïï 1	1	1 • •
PFPRV-2-A40-T4-20	PREVAIL LED COMBO, 143W, 15,100 LUMENS, T4, 4000K, 120-277V, STANDARD MOUNTING ARM, 2 FIXTURES, 20FT MOUNTING HEIGHT, BRONZE	€Ì€EÌHÏÏJÎÎÎ 1	1	1 * 🕸
PFPRV-1-A40-T4-25-9	PREVAIL LED COMBO, 143W, 15,100 LUMENS, T4, 4000K, 120-277V, STANDARD MOUNTING ARM, 2 FIXTURES, 25FT MOUNTING HEIGHT, BRONZE, 90MPH	eì € eÌ HÏ ï JÎ FF 1	1	1 • * •
PFPRV-2-A25-T3-15	PREVAIL LED COMBO, 87W, 10,200 LUMENS, T3, 4000K, 120-277V, STANDARD MOUNTING ARM, 15FT MOUNTING HEIGHT, 2 FIXTURES, BRONZE	eÌeeÌhiïjîïh##A 1	1	1 • • • • * * @
Caretaker LED Area Luminaire				
Full-cutoff-LED				
CTKRV1A	CARETAKER LED AREA LUMINAIRE, 50W, 120V,	080083699063 7.098	3	54 • • • • ★ 🕸



CARETAKER LED AREA LUMINAIRE, 50W, 120V, 5000K, PHOTOCONTROL, UNIVERSAL MOUNTING BRACKET



🖈 Indicates ARRA Eligible Product 🛛 🕼 Indicates EISA Compliant Pulse Start Products 🛛 🐠 Indicates Off the Shelf Product

104 01/2017

	CATALOG					PALLET
	NUMBER	DESCRIPTION	UPC CODE	WEIGHT	QTY	QTY NJ IL TX CA GA
.umar	k Indoor					
/orklight	ł					
teeler Seri						
	Pulse Start Metal H MPCW40-OR	400W MP MULTI-TAP UNIT PACK W/OPEN LAMP &	622061012270	7.136	1	18 • • ★@
	WFCW40-OR	HOOK UNIT PACK	023901013270	7.130	1	18 • • • * •
ndustrial	-					
Steeler						
		- Pulse Start Metal Halide				
	MPSS40-OR	400W MP MULTI-TAP ALUMINUM REFLECTOR, OPEN RATED LAMP	623961086366	11.081	1	18 • • • • * (
	MPSS40-PD-OR	400W MP MULTI-TAP HIGH-BAY 22" ACRYLIC REFRACTOR OPEN RATED W/LAMP	623961797446	30.36	1	8 • • • • * (
		REFRACTOR OPEN RATED W/LAMP				
	Pulse Start Metal H	alide				
	MPSS-400-480V-OR	400W MP MULTI-TAP, 480V OPEN RATED SOCKET	662401596126	20.26	1	56 • *
L.						
(Law						
A LAND						
Enterprise						
Enterprise	Low Bay Unit Pack	- Pulse Start Metal Halide				
Enterprise	Low Bay Unit Pack	- Pulse Start Metal Halide 250W MP MULTI-TAP 22" REFLECTOR W/LAMP	080083535859	29.2	1	8 • • *(
Enterprise	FP25-OR	250W MP MULTI-TAP 22" REFLECTOR W/LAMP UNIT PACK OPEN RATED				
Enterprise	-	250W MP MULTI-TAP 22" REFLECTOR W/LAMP	080083535859 080083535880	29.2 29.75	1	8 • • ★€ 12 • • • • • ★€
	FP25-OR FP40-OR	250W MP MULTI-TAP 22" REFLECTOR W/LAMP UNIT PACK OPEN RATED 400W MP MULTI-TAP 22" REFLECTOR W/LAMP				
	FP25-OR	250W MP MULTI-TAP 22" REFLECTOR W/LAMP UNIT PACK OPEN RATED 400W MP MULTI-TAP 22" REFLECTOR W/LAMP				
	FP25-OR FP40-OR Component	250W MP MULTI-TAP 22" REFLECTOR W/LAMP UNIT PACK OPEN RATED 400W MP MULTI-TAP 22" REFLECTOR W/LAMP				
ndustrial	FP25-OR FP40-OR Component	250W MP MULTI-TAP 22" REFLECTOR W/LAMP UNIT PACK OPEN RATED 400W MP MULTI-TAP 22" REFLECTOR W/LAMP UNIT PACK OPEN RATED				
ndustrial	FP25-OR FP40-OR Component	250W MP MULTI-TAP 22" REFLECTOR W/LAMP UNIT PACK OPEN RATED 400W MP MULTI-TAP 22" REFLECTOR W/LAMP UNIT PACK OPEN RATED				
ndustrial	FP25-OR FP40-OR Component Steeler Series - Met	250W MP MULTI-TAP 22" REFLECTOR W/LAMP UNIT PACK OPEN RATED 400W MP MULTI-TAP 22" REFLECTOR W/LAMP UNIT PACK OPEN RATED	080083535880	29.75	1	12
ndustrial	FP25-OR FP40-OR Component Steeler Series - Met	250W MP MULTI-TAP 22" REFLECTOR W/LAMP UNIT PACK OPEN RATED 400W MP MULTI-TAP 22" REFLECTOR W/LAMP UNIT PACK OPEN RATED	080083535880	29.75	1	12
ndustrial	FP25-OR FP40-OR Component Steeler Series - Met	250W MP MULTI-TAP 22" REFLECTOR W/LAMP UNIT PACK OPEN RATED 400W MP MULTI-TAP 22" REFLECTOR W/LAMP UNIT PACK OPEN RATED	080083535880	29.75	1	12
ndustrial	FP25-OR FP40-OR Component Steeler Series - Met MHSS-1000-MT-OR	250W MP MULTI-TAP 22" REFLECTOR W/LAMP UNIT PACK OPEN RATED 400W MP MULTI-TAP 22" REFLECTOR W/LAMP UNIT PACK OPEN RATED	080083535880	29.75	1	12
ndustrial	FP25-OR FP40-OR Component Steeler Series - Met MHSS-1000-MT-OR	250W MP MULTI-TAP 22" REFLECTOR W/LAMP UNIT PACK OPEN RATED 400W MP MULTI-TAP 22" REFLECTOR W/LAMP UNIT PACK OPEN RATED tal Halide 1000W MH MULTI-TAP OPEN RATED	080083535880	29.75	1	12
ndustrial	FP25-OR FP40-OR Component Steeler Series - Met MHSS-1000-MT-OR Steeler Series - Pul	250W MP MULTI-TAP 22" REFLECTOR W/LAMP UNIT PACK OPEN RATED 400W MP MULTI-TAP 22" REFLECTOR W/LAMP UNIT PACK OPEN RATED tal Halide 1000W MH MULTI-TAP OPEN RATED	080083535880 623961126727	29.75	1	12 • • • * (
ndustrial	FP25-OR FP40-OR Component Steeler Series - Met MHSS-1000-MT-OR Steeler Series - Pul	250W MP MULTI-TAP 22" REFLECTOR W/LAMP UNIT PACK OPEN RATED 400W MP MULTI-TAP 22" REFLECTOR W/LAMP UNIT PACK OPEN RATED tal Halide 1000W MH MULTI-TAP OPEN RATED	080083535880 623961126727	29.75	1	12 • • • * (
ndustrial Ballast Pod	FP25-OR FP40-OR Component Steeler Series - Met MHSS-1000-MT-OR Steeler Series - Pul	250W MP MULTI-TAP 22" REFLECTOR W/LAMP UNIT PACK OPEN RATED 400W MP MULTI-TAP 22" REFLECTOR W/LAMP UNIT PACK OPEN RATED tal Halide 1000W MH MULTI-TAP OPEN RATED	080083535880 623961126727	29.75	1	12 • • • * (
ndustrial	FP25-OR FP40-OR Component Steeler Series - Met MHSS-1000-MT-OR Steeler Series - Pul	250W MP MULTI-TAP 22" REFLECTOR W/LAMP UNIT PACK OPEN RATED 400W MP MULTI-TAP 22" REFLECTOR W/LAMP UNIT PACK OPEN RATED tal Halide 1000W MH MULTI-TAP OPEN RATED	080083535880 623961126727	29.75	1	12 • • • * (
ndustrial Ballast Pod	FP25-OR FP40-OR Component Steeler Series - Met MHSS-1000-MT-OR Steeler Series - Pul MPSS-400-MT-OR	250W MP MULTI-TAP 22" REFLECTOR W/LAMP UNIT PACK OPEN RATED 400W MP MULTI-TAP 22" REFLECTOR W/LAMP UNIT PACK OPEN RATED tal Halide 1000W MH MULTI-TAP OPEN RATED se Start Metal Halide 400W MP MULTI-TAP, OPEN RATED SOCKET	080083535880	29.75 28.8 5.98	1 1 1	12 • • • * 56 • • * 56 • • • *
ndustrial Ballast Pod	FP25-OR FP40-OR Component Steeler Series - Met MHSS-1000-MT-OR Steeler Series - Pul MPSS-400-MT-OR	250W MP MULTI-TAP 22" REFLECTOR W/LAMP UNIT PACK OPEN RATED 400W MP MULTI-TAP 22" REFLECTOR W/LAMP UNIT PACK OPEN RATED tal Halide 1000W MH MULTI-TAP OPEN RATED se Start Metal Halide 400W MP MULTI-TAP, OPEN RATED SOCKET 15" ALUMINUM HIGH-BAY REFLECTOR	080083535880	29.75 28.8 5.98	1 1 1 1 1 10	12 • • • * 56 • • * 56 • • * 180 • *
ndustrial Ballast Pod	FP25-OR FP40-OR Component Steeler Series - Met MHSS-1000-MT-OR Steeler Series - Pul MPSS-400-MT-OR	250W MP MULTI-TAP 22" REFLECTOR W/LAMP UNIT PACK OPEN RATED 400W MP MULTI-TAP 22" REFLECTOR W/LAMP UNIT PACK OPEN RATED tal Halide 1000W MH MULTI-TAP OPEN RATED se Start Metal Halide 400W MP MULTI-TAP, OPEN RATED SOCKET	080083535880	29.75 28.8 5.98	1 1 1	12 • • • * 56 • • * 56 • • • *
ndustrial Ballast Pod	FP25-OR FP40-OR Component Steeler Series - Met MHSS-1000-MT-OR Steeler Series - Pul MPSS-400-MT-OR	250W MP MULTI-TAP 22" REFLECTOR W/LAMP UNIT PACK OPEN RATED 400W MP MULTI-TAP 22" REFLECTOR W/LAMP UNIT PACK OPEN RATED tal Halide 1000W MH MULTI-TAP OPEN RATED se Start Metal Halide 400W MP MULTI-TAP, OPEN RATED SOCKET 15" ALUMINUM HIGH-BAY REFLECTOR 22" ACRYLIC HIGH-BAY REFRACTOR	080083535880 623961126727 623961925986 623961925986 662400127505 662400125211	29.75 28.8 5.98 1 4.65	1 1 1 10 5	12 •
Dptics	FP25-OR FP40-OR Component Steeler Series - Met MHSS-1000-MT-OR Steeler Series - Pul MPSS-400-MT-OR	250W MP MULTI-TAP 22" REFLECTOR W/LAMP UNIT PACK OPEN RATED 400W MP MULTI-TAP 22" REFLECTOR W/LAMP UNIT PACK OPEN RATED tal Halide 1000W MH MULTI-TAP OPEN RATED Se Start Metal Halide 400W MP MULTI-TAP, OPEN RATED SOCKET 15" ALUMINUM HIGH-BAY REFLECTOR 22" ACRYLIC HIGH-BAY REFLECTOR 22" DROP ACRYLIC LENS	080083535880 623961126727 623961925986 623961925986 662400127505 662400125211 662400975779	29.75 28.8 5.98 1 4.65 2.923	1 1 1 10 5 5	12 •
ndustrial Ballast Pod	FP25-OR FP40-OR Component Steeler Series - Met MHSS-1000-MT-OR Steeler Series - Pul MPSS-400-MT-OR	250W MP MULTI-TAP 22" REFLECTOR W/LAMP UNIT PACK OPEN RATED 400W MP MULTI-TAP 22" REFLECTOR W/LAMP UNIT PACK OPEN RATED tal Halide 1000W MH MULTI-TAP OPEN RATED Se Start Metal Halide 400W MP MULTI-TAP, OPEN RATED SOCKET 15" ALUMINUM HIGH-BAY REFLECTOR 22" ACRYLIC HIGH-BAY REFLECTOR 22" DROP ACRYLIC LENS	080083535880 623961126727 623961925986 623961925986 662400127505 662400125211 662400975779	29.75 28.8 5.98 1 4.65 2.923	1 1 1 10 5 5	12 •
Deptics	FP25-OR FP40-OR Component Steeler Series - Met MHSS-1000-MT-OR Steeler Series - Pul MPSS-400-MT-OR	250W MP MULTI-TAP 22" REFLECTOR W/LAMP UNIT PACK OPEN RATED 400W MP MULTI-TAP 22" REFLECTOR W/LAMP UNIT PACK OPEN RATED tal Halide 1000W MH MULTI-TAP OPEN RATED Se Start Metal Halide 400W MP MULTI-TAP, OPEN RATED SOCKET 15" ALUMINUM HIGH-BAY REFLECTOR 22" ACRYLIC HIGH-BAY REFLECTOR 22" DROP ACRYLIC LENS	080083535880 623961126727 623961925986 623961925986 662400127505 662400125211 662400975779	29.75 28.8 5.98 1 4.65 2.923 3.2	1 1 1 10 5 5	12 •

CATALOG NUMBER	DESCRIPTION	CASE PALLET UPC CODE WEIGHT QTY QTY NJ IL TX CA GA
Worklight and Indu Accessory	ustrial Component Accessories	5
FH-1	FIXTURE HOOK 2-1/2"	662400121244 0.236 10 3500 • • • • *

CATALOG NUMBER

DESCRIPTION

CASE PALLET UPC CODE WEIGHT QTY QTY NJ IL TX CA GA

All Pro Outdoor Security & Worklights

Floodlight

FSL2030L

0	LED FSL2030L	LED FLOODLIGHT, BRONZE	080083624324	2.01	2	150 • • • •	\$
RevolveTM	 Floodlight						
	Twin						
	REV235F	REVOLVETM FLOOD, 3500K TWIN BRONZE	080083722051	3.9	2	150	¢
	REV235PCW	REVOLVETM FLOOD WITH PC, 3500K TWIN WHITE		3.9	2	150	÷
0.0	REV250F	REVOLVETM FLOOD, 5000K TWIN BRONZE	080083721993	3.9	2	150	÷
	REV250FW	REVOLVETM FLOOD, 5000K TWIN WHITE	080083721986	3.9	2	150	¢
	REV250PC	REVOLVETM FLOOD WITH PC, 5000K TWIN BRONZE	080083722013	3.9	2	150 • •	4
	REV250PCW	REVOLVETM FLOOD WITH PC, 5000K TWIN WHITE	080083722006	3.9	2	150 • •	¢
	REV235FW	REVOLVETM FLOOD, 3500K TWIN WHITE	080083722044	3.9	2	150 • •	¢
	Tri						
	REV335F	REVOLVETM FLOOD, 3500K TRI BRONZE	080083721931	4.1	2	152 • •	¢
	REV335FW	REVOLVETM FLOOD, 3500K TRI WHITE	080083721924	4.1	2	152 • •	¢
	REV335PCW	REVOLVETM FLOOD WITH PC, 3500K TRI WHITE	080083721948	4.1	2	192	¢
	REV350FW	REVOLVETM FLOOD, 5000K TRI WHITE	080083721863	4.1	2	152 • •	¢
FSL2030LW							
	LED						
	FSL2030LW	LED FLOODLIGHT, WHITE	080083630400	0.8	2	150 • • • •	\$
VT100G	Incandescent						
WP1050L	VT100G	100 WATT VAPOR TIGHT FLOODLIGHT	044427550113	1.8	4	320	
WF 1030L							
	LED WP1050L	1000 LUMEN LED WALL PACK, FLOOD	080083720668	2	2	240 •	
WP1050LPC							
	LED WP1050LPC	1000 LUMEN LED WALL PACK, DUSK TO DAWN	080083720675	2	2	240	
WP1850L	1						
	LED WP1850L	1600 LUMEN LED WALL PACK, FLOOD	080083719853	2	2	240	



CATALOG NUMBER	DESCRIPTION	UPC CODE		CASE QTY		IL TX (CA GA
WP1850LPC	1600 LUMEN LED WALL PACK, DUSK TO DAWN	080083720279	2	2	240	(•

Motion Activated RevolveTM Motion Activated

0.00	Twin REV21835MW REV21850MW	REVOLVETM 180□ MOTION, 3500K TWIN WHITE REVOLVETM 180□ MOTION, 5000K TWIN WHITE	080083722020 080083721962	3.9 3.9	2 2	150 150		\$ \$
	Tri REV32735MW REV32750MW	REVOLVETM 270□ MOTION, 3500K TRI WHITE REVOLVETM 270□ MOTION, 5000K TRI WHITE	080083721900 080083721849	4.1 4.1	2 2	152 152	• • • • • •	\$ \$

HS8

HS8 90 DEGREE MOTION-ACTIVATED NIGHT LIGHT 044427500064 0.27 6 504

MS100PG

|--|

MS180

3	Sens
×	MS180

Sensor MS180	180 DEGREE SENSOR 120V 500W MAX. BRONZE	044427006313	0.579	4	1372	• •	

MS180W



 Sensor

 MS180W

 180 DEGREE SENSOR 120V 500W MAX. WHITE

MS34W



110 DEGREE 300W PAR, WHITE

044427351284 1.05 6 252

044427006337 0.486



4 1372 • •

Þ

Þ

◍

	CATALOG NUMBER	DESCRIPTION	UPC CODE	WEIGHT	CASE QTY	PALLET QTY NJ IL TX CA GA
MS80						
MSLED100	Quartz Halogen MS80	110 DEGREE 150W QUARTZ HALOGEN MOTION- ACTIVATED SECURITY FLOODLIGHT, BLACK	044427002360	1.5	2	200
MSELDTOO						
	LED MSLED100	100 DEGREE LED MOTION-ACTIVATED SOLAR LIGHT, BLACK	080083517848	1.669	2	192
MSLED180W	I					
	LED MSLED180W	180 DEGREE LED MOTION-ACTIVATED SOLAR FLOODLIGHT, WHITE	080083565313	3.35	2	80
MSS11315LI	ES					
7	LED MSS11315LES	110 DEGREE MOTION SMALL SINGLE LED FLOODLIGHT, ENERGY STAR, BRONZE	080083624300	1.07	2	240
MST18920LE	ES					
7	LED MST18920LES	180 DEGREE MOTION TWIN LED FLOODLIGHT, ENERGY STAR, BRONZE	080083630264	1.51	2	150
MST18920L\	N					
Y	LED MST18920LW	180 DEGREE MOTION TWIN LED FLOODLIGHT, WHITE	080083630295	1.51	2	150
MST27920LE	ES					
	LED					
Worklight	MST27920LES	270 DEGREE MOTION TWIN LED FLOODLIGHT, ENERGY STAR, BRONZE	080083624317	1.51	2	150
LED110						
2	LED					
ù	LED110	LED PLUG-IN WORKLIGHT	080083508945	1.897	4	160



Please reference the Cooper Lighting Stock Guide Terms and Conditions page. Pictures are a representation of product categories and may not illustrate the exact skus listed. Product information is subject to change without notice. Consult factory representative for additional information and inventory details. Visit www.cooperlighting.com for more product information.

2

	★ AF	RRA Eligible 🜔 EISA Compliant	Off The Shelf					
	CATALOG NUMBER	DESCRIPTION	UPC CODE WEIG	CASE I GHT QTY	PALLET QTY NJ IL TX CA GA			
LED120								
LED125	LED LED120	LED RECHARGEABLE WORKLIGHT	080083508952 2.C)73 4	160	\$		
LED125C	MIGHT-D-LIGHT, MINI LED125B	LED COMPACT FOLDING WORKLIGHT	080083730537 0	.95 6	216	¢		
LED140	MIGHT-D-LIGHT, MINI LED125C	LED COMPACT FOLDING CAMO WORKLIGHT	080083610204 0.5	967 6	216	¢		
LED 140								
	MIGHT-D-LIGHT LED140	LED RECHARGEABLE FOLDING WORKLIGHT, DARK GRAY	080083707195 1	.75 2	120	¢		
LED140C								
	MIGHT-D-LIGHT LED140C	LED RECHARGEABLE FOLDING WORKLIGHT, CAMO	080083707201 1	.75 2	120	¢		
LED150								
Service of the servic	MIGHT-D-LIGHT LED150	LED RECHARGEABLE STICKLIGHT, DARK GRAY	080083707171 0	.95 4	192	¢		
LED150C								
WL2540LP	MIGHT-D-LIGHT LED150C	LED RECHARGEABLE STICKLIGHT, CAMO	080083707188 0	.95 4	192	¢		
TTLLJ4ULF	1.50							
Ó	LED WL2540LP	2600 LUMEN PORTABLE LED WORKLIGHT	080083700639	3.6 4	96	@ @		



				onen			
	CATALOG NUMBER	DESCRIPTION	UPC CODE	WEIGHT	CASE F QTY	PALLET QTY NJ IL TX CA GA	
WL2540LST							
<u>Q</u> .	LED WL2540LST	2600 LUMEN LED PORTABLE WORKLIGHT WIT STAND	⁻ H 080083708062	8.05	2	48	¢@
WLT5040LS	т						
0,0	LED WLT5040LST	5100 LUMEN TWIN HEAD LED PORTABLE WORKLIGHT WITH STAND	080083708086	14.2	2	32	¢@
Dusk to Da							
AL3050LPCE	3Z						
	LED AL3050LPCBZ	3100 LED AREA LIGHT WITH INTEGRATED PHO CONTROL, BRONZE	DTO 080083709960	2.2	2	48 • •	\$
AL3050LPC	GY						
41M	LED AL3050LPCGY	3100 LUMEN LED AREA LIGHT WITH INTEGRA PHOTO CONTROL	TED 080083709977	5.7	2	48 • • • •	4
AL3150LPC	GY						
	LED AL3150LPCGY	3300 LUMEN LED AREA LIGHT WITH REPLACEABLE PHOTO CONTROL	080083746477	7	2	48 • • • •	
AL5550LPC	BZ						
	LED AL5550LPCBZ	5500 LUMEN LED AREA LIGHT WITH REPLACEABLE PHOTO CONTROL	080083734696	7	2	48	
AL5550LPC	GY						
	LED AL5550LPCGY	5500 LUMEN LED AREA LIGHT WITH REPLACEABLE PHOTO CONTROL	080083734702	7	2	48	
AL5550LPCI	BZ						
	LED AL5550LPCIBZ	5500 LUMEN LED AREA LIGHT WITH INTEGRA PHOTO CONTROL	TED 080083732067	7	2	48	



	CATALOG	DESCRIPTION	UPC CODE	WEIGHT	CASE F	PALLET QTY NJ IL TX CA GA
AL5550LPCI						
	LED AL5550LPCIGY	5500 LUMEN LED AREA LIGHT WITH INTEGRATED PHOTO CONTROL	080083732074	7	2	48
AL6501FL						
	Fluorescent AL6501FL	65W FLUORESCENT SECURITY AREA LIGHT WITH PHOTO CONTROL	080083584963	3	1	48
FE0650LPC						
	LED FE0650LPC FES0650LPC	650 LUMEN LED JELLY JAR, BRONZE 650 LUMEN LED JELLY JAR, SHORT LENS BRONZE	080083666928 080083669080		2 2	200 200
FE0650LPCV	N					
	LED FE0650LPCW FES0650LPCW	738 LED JELLY JAR, WHITE 738 LUMEN LED JELLY JAR, SHORT LENS WHITE	080083666935 080083669097		2 2	240 240 • E • E •
FE13PC						
FE13PCW	Fluorescent FE13PC	13W FLUORESCENT ENTRY LIGHT WITH PHOTO CONTROL, BRONZE	044427450529	2.18	2	240
FEISPCW						
	Fluorescent FE13PCW	13W FLUORESCENT ENTRY LIGHT WITH PHOTO CONTROL, WHITE	044427450536	1.33	2	240
FSS1530LPC	CES					
P	LED FSS1530LPCES	DUSK TO DAWN FLOODLIGHT WITH PHOTOCELL, ENERGY STAR, BRONZE	080083630509	0.9	2	288
FSS1530LPC	CW .					
P	LED FSS1530LPCW	DUSK TO DAWN FLOODLIGHT WITH PHOTOCELL, WHITE	080083630554	0.5	2	288

	CATALOG NUMBER	DESCRIPTION	UPC CODE	WEIGHT	CASE QTY	PALLET QTY NJ IL TX CA GA
W26PC						
	Fluorescent					
	FW26PCI	26W FLUORESCENT WALL PACK, BRONZE	080083707300	3.3	2	180
	FW26PCIW	26W FLUORESCENT WALL PACK, WHITE	080083707317	3.3	2	150 •
Accesso	ry					
EA24						
	Hardware					
	EA24	24" EXTENSION ARM	044427000717	0.3	1	240 • •
FLD-KIT-SI	FCG					
	LED					
	FLD-KIT-SFCGND	SURFACE MOUNT KIT FOR ALL-PRO LED FLOOD, MOTION, BRONZE	080083699605	3.5	48	1296 • •
	FLD-KIT-SFCGNDW	SURFACE MOUNT KIT FOR ALL-PRO LED FLOOD,	080083699612	3.5	48	1296 • •
		MOTION, WHITE				
800-0411						
	Hardware					
	800-0411	REPLACEMENT LENS FOR FE13PC / FE13PCW	080083626793	0.41	4	500
SL3120						
020120	Sensor					
	SL3120	TWIST & LOCK PHOTO SENSOR	044427531204	0.2	6	576
PLC13W						
	Eluoroscont					
	Fluorescent PLC13W	13W FLUORESCENT 4-PIN LAMP	044427450345	0.3	4	1440
	. 201011		5 T T 27 700070	0.0	т	
PLC26W						
	Fluorescent					
	PLC26W	26W FLUORESCENT 4-PIN LAMP	080083707331	1.5	4	1280
			555556767507	1.5	т	
WPFLD-TR	N					
	LED					
	WPFLD-TRN	LED WALL PACK TRUNNION MOUNT KIG	080083724925	1.35	4	576
	WPFLD-TRN	LED WALL PACK TRUNNION MOUNT KIG	080083724925	1.35	4	576



	CATALOG NUMBER	DESCRIPTION	UPC CODE	WEIGHT	CASE QTY	PALLET QTY NJ IL TX CA GA
Sure-Li						
LED Remo	ote					
Metal Remo	te Outdoor Rated					
	LED Remote SRM13BK SRM13BK	K METAL REMOTE, ONE HEAD, 13 FEET COVERAGE, BLACK	080083734047	1.7	6	270 •
	LED Remote SRM13GY SRM13GY	METAL REMOTE, ONE HEAD, 13 FEET COVERAGE, GRAY	080083734061	1.7	6	270
	LED RemoteSRM13WH SRM13WH	METAL REMOTE, ONE HEAD, 13 FEET COVERAGE, WHITE	080083734023	1.7	6	270
	LED Remote SRM25BF SRM25BK	METAL REMOTE, ONE HEAD, 25 FEET COVERAGE, BLACK	080083734160	1.7	6	270
	LED Remote SRM25DE SRM25DBK	BK METAL REMOTE, TWO HEAD, 25 FEET COVERAGE, BLACK	080083734108	1.7	6	270
	LED Remote SRM25DC SRM25DGY	GY METAL REMOTE , TWO HEAD, 25 FEET COVERAGE, GRAY	080083734122	1.7	6	270 •
	LED Remote SRM25DW SRM25DWH	VH METAL REMOTE, TWO HEAD, 25 FEET COVERAGE, WHITE	080083734085	1.7	6	270 •
	LED remote SRM25GY SRM25GY	METAL REMOTE, ONE HEAD, 25 FEET COVERAGE, GRAY	080083734184	1.7	6	270
	LED remote SRM25WH SRM25WH	METAL REMOTE, ONE HEAD, 25 FEET COVERAGE, WHITE	080083734146	1.7	6	270
	LED remote SRM30BK SRM30BK	METAL REMOTE, ONE HEAD, 30 FEET COVERAGE, BLACK	080083734283	1.7	6	270



	CATALOG NUMBER	DESCRIPTION	UPC CODE	WEIGHT	CASE QTY	PALLET QTY NJ IL TX CA GA
	LED remote SRM30GY SRM30GY	METAL REMOTE, ONE HEAD, 30 FEET COVERAGE, GRAY	080083734306	1.7	6	270
0.0	LED remote SRM30WH SRM30WH	METAL REMOTE, ONE HEAD, 30 FEET COVERAGE, WHITE	080083734269	1.7	6	270 •
	LED remote SRM50DB SRM50DBK	K METAL REMOTE, TWO HEAD, 50 FEET COVERAGE, BLACK	080083734221	1.7	6	270
	LED remote SRM50DG SRM50DGY	Y METAL REMOTE, TWO HEAD, 50 FEET COVERAGE, GRAY	080083734245	1.7	6	270
0.0	LED remote SRM50DW SRM50DWH	H METAL REMOTE, TWO HEAD, 50 FEET COVERAGE, WHITE	080083734207	1.7	6	270
	LED remote SRM60DB SRM60DBK	K METAL REMOTE, TWO HEAD, 60 FEET COVERAGE, BLACK	080083734344	1.7	6	270
	LED remote SRM60DG SRM60DGY	Y METAL REMOTE, TWO HEAD, 60 FEET COVERAGE, GRAY	080083734368	1.7	6	270
0.0	LED remote SRM60DW SRM60DWH	H METAL REMOTE, TWO HEAD, 60 FEET COVERAGE, WHITE	080083734320	1.7	6	270
Plastic Remo	ote Outdoor Rated					
	LED remote SRP13BK SRP13BK	PLASTIC REMOTE, ONE HEAD, 13 FEET COVERAGE, BLACK	080083733682	1.7	6	270
	LED remote SRP13GY SRP13GY	PLASTIC REMOTE, ONE HEAD, 13 FEET COVERAGE, GRAY	080083733705	1.7	6	270



CATALOG NUMBER	UPC CODE	WEIGHT	CASE F QTY	PALLET QTY NJ IL TX CA GA				
LED remote SRP13WH SRP13WH	PLASTIC REMOTE, ONE HEAD, 13 FEET COVERAGE, WHITE	080083733668	1.7	6	270			
LED remote SRP25BK SRP25BK	PLASTIC REMOTE, ONE HEAD, 25 FEET COVERAGE, BLACK	080083733804	1.7	6	270			
LED remote SRP25DBP SRP25DBK	C PLASTIC REMOTE, TWO HEAD, 25 FEET COVERAGE, BLACK	080083733743	1.7	6	270 •			
LED remote SRP25DG SRP25DGY	PLASTIC REMOTE, TWO HEAD, 25 FEET COVERAGE, GRAY	080083733767	1.7	6	270			
LED remote SRP25DWA SRP25DWH	H PLASTIC REMOTE, TWO HEAD, 25 FEET COVERAGE, WHITE	080083733729	1.7	6	270			
LED remote SRP25GY SRP25GY	PLASTIC REMOTE, ONE HEAD, 25 FEET COVERAGE, GRAY	080083733828	1.7	6	270			
LED remote SRP25WH SRP25WH	PLASTIC REMOTE, ONE HEAD, 25 FEET COVERAGE, WHITE	080083733781	1.7	6	270			
LED remote SRP30BK SRP30BK	PLASTIC REMOTE, ONE HEAD, 30 FEET COVERAGE, BLACK	080083733927	1.7	6	270			
LED remote SRP30GY SRP30GY	PLASTIC REMOTE, ONE HEAD, 30 FEET COVERAGE, GRAY	080083733941	1.7	6	270			
LED remote SRP30WH SRP30WH	PLASTIC REMOTE, ONE HEAD, 30 FEET COVERAGE, WHITE	080083733903	1.7	6	270			
LED remote SRP50DBF SRP50DBK	PLASTIC REMOTE, TWO HEAD, 50 FEET COVERAGE, BLACK	080083733866	1.7	6	270			



	CATALOG NUMBER	DESCRIPTION	UPC CODE			PALLET QTY NJ IL TX CA GA
	LED remote SRP50DG	Ŷ				
	SRP50DGY	PLASTIC REMOTE, TWO HEAD, 50 FEET COVERAGE, GRAY	080083733880	1.7	6	270
	LED remote SRP50DW					
N.O	SRP50DWH	PLASTIC REMOTE, TWO HEAD, 50 FEET COVERAGE, WHITE	080083733842	1.7	6	270
	LED remote SRP60DB	ĸ				
	SRP60DBK	PLASTIC REMOTE, TWO HEAD, 60 FEET COVERAGE, BLACK	080083733989	1.7	6	270
	LED remote SRP60DG	γ				
	SRP60DGY	PLASTIC REMOTE, TWO HEAD, 60 FEET COVERAGE, GRAY	080083734009	1.7	6	270
	LED remote SRP60DW	Ή				
	SRP60DWH	PLASTIC REMOTE, TWO HEAD, 60 FEET COVERAGE, WHITE	080083733965	1.7	6	270

Emergency



	CATALOG NUMBER	DESCRIPTION		WEIGHT	CASE QTY	PALLET QTY NJ IL TX CA GA	
Emergency	Commercial						
	LED Emergency	Light - CU2-LED					
	CU2-LED	LED EM, FIXED OPTIC, WHITE PLASTIC HOUSING NICAD BATTERY	, 080083745753	1.208	6	270	
	LED Thermoplas	tic Emergency Light - LEM					
	LEM	LED EMERGENCY LIGHT, 2 ADJ HEADS,29FT	080083757282		28	756 •	¢
6)(6)	LEMRO	LED EM,ROTATABLE OPTIC, 2 HEAD,25FT	080083689569	0.75	6	504	
	LED Thermoplas	tic Emergency Light - LEM 2 Head Remote					
	LEM2	LED EMERGENCY LIGHT, 2 HEAD, 2 HEAD REMOTE CAPABILITY	080083637287	1.9	16	320 • • • • •	¢
(a)(a)	LEM2BK	LED EMERGENCY LIGHT, 2 HEAD, 2 HEAD REMOTE CAPABILITY, BLACK	080083637560	2	1	48	¢ •
	LEM2SD	LED EMERGENCY LIGHT, 2 HEAD, 2 HEAD REMOTE CAPABILITY, SELF DIAGNOSTICS	080083637423	1.992	1	48 • • •	¢
	LED Thermoplas	tic Emergency Light - LEM 4 Head Remote					
	LEM4	LED EMERGENCY LIGHT, 2 HEAD, 4 HEAD REMOTE CAPABLE	080083637300	2.275	16	576 •	¢
<u>9)</u> ()	LEM4BK	LED EMERGENCY LIGHT, 2 HEAD, 4 HEAD REMOTE CAPABLE, BLACK	080083637584	2.275	16	480	¢
	LED Thermoplas	tic Emergency Light Remote - LEMR1					
(10)	LEMR1	LED REMOTE 1 HEAD	080083637324	0.81	36	864 • • • •	¢
	LEMR1BK	LED REMOTE 1 HEAD, BLACK	080083637607	0.81	36	864	¢
	LED Thermoplas	tic Emergency Light Remote - LEMR2					
631 63	LEMR2	LED REMOTE 2 HEAD	080083637348	0.92	36	864 • • • •	¢
0	LEMR2BK	LED REMOTE 2 HEAD, BLACK	080083637621	0.92	36	864 •	¢
	LED Thermoplas	tic Emergency Light Remote - LEMWR1					
Ó	LEMWR1	LED REMOTE 1 HEAD, WET LOCATION	080083637362	0.723	24	576 • • • • •	4
	LED Thermoplas	tic Emergency Light Remote - LEMWR2					
(min)	LEMWR2	LED REMOTE 2 HEAD, WET LOCATION	080083637386	0.93	24	576 • • • •	¢
	LEMWR2BK	LED REMOTE 2 HEAD, WET LOCATION, BLACK	080083637669	0.6	1	48	\$
	LED Emergency	Light - SEL17					<u> </u>
9	SEL17	LED EM, WHITE PLASTIC HOUSING, NICAD BATTERY, 17FT	080083722143	1.208	6	270 • • • • • •	4
	IED Emorgonov	Light - SEL25					
	LED Emergency				_		~
	SEL25SD	LED EM,WHITE PLASTIC HOUSING,NICAD BATTERY SD 25ET	080083723027	1.7	6	270	¢
9		LED EM,WHITE PLASTIC HOUSING,NICAD BATTERY,SD,25FT LED EM,WHITE PLASTIC HOUSING, NICAD BATTERY,25FT	080083723027 080083736669		6 6	270 • • • • • *	40 40



	CATALOG NUMBER	DESCRIPTION	CASE PALLET UPC CODE WEIGHT QTY QTY NJ IL TX CA	GA
Emergence	y Architectural			
	Die Cast Alumin	um Housing - AEL231, AEL246		
0	AEL231	ARCHITECTURAL EMERGENCY LIGHT, LED, 3100K, SILVER	080083593835 3.142 4 144 •	• 4
	Die Cast Alumin	um Housing - AEL231BK, AEL246BK		
	AEL246BKSD	ARCHITECTURAL EMERGENCY LIGHT, LED, 4600K, BLACK, SELF-DIAGNOSTICS	080083679737 5.093 4 144	٠
	Die Cast Alumin	um Housing - AEL231WH, AEL246WH		
	AEL231WH	ARCHITECTURAL EMERGENCY LIGHT, LED, 3100K, WHITE	080083593897 5.106 4 144	• @
Retrofit	-			
	LED Emergency	Battery Pack, 7 Watts		
	EBPLED7W	LED BATTERY PACK, 7 WATTS	080083732265 1.665 12 768	• 4

Exit Signs



	CATALOG NUMBER	DESCRIPTION	UPC CODE	WEIGHT		PALLET QTY	NJ IL TX CA GA
tits Signs	Commercial - Edg	ge-lit - ECHX				-	
	Edge-lit - ECHX R	Peressed					
CVIT	ECHX6RH	CHICAGO EDGE LIT EXIT HOUSING, AC ONLY, RECESSED MOUNT	080083665631	2.8	6	18	•
EXII	ECHX7RH	CHICAGO EDGE LIT EXIT HOUSING, SELF POWERED, RECESSED MOUNT	080083665648	3.3	6	0	•
	ECHX1RT	CHICAGO EDGE LIT EXIT TRIM, SINGLE SIDED, RECESSED, NO ARROW, BRUSHED ALUMINUM	080083665662	4.8	4	0	•
	ECHX1RTAL	CHICAGO EDGE LIT EXIT TRIM, SINGLE SIDED, RECESSED, ARROW LEFT, BRUSHED ALUMINUM	080083665709	4.8	4	0	• •
	ECHX1RTALWH	CHICAGO EDGE LIT EXIT TRIM, SINGLE SIDED, RECESSED, ARROW LEFT, WHITE	080083665846	4.8	4	0	•
	ECHX1RTAR	CHICAGO EDGE LIT EXIT TRIM, SINGLE SIDED, RECESSED, ARROW RIGHT	080083665686	4.8	4	0	• •
	ECHX1RTARWH	CHICAGO EDGE LIT EXIT TRIM, SINGLE SIDED, RECESSED, ARROW RIGHT, WHITE	080083665822	4.8	4	0	•
	ECHX1RTDAWH	CHICAGO EDGE LIT EXIT TRIM, SINGLE SIDED, RECESSED, DOUBLE ARROW, WHITE	080083665860	4.8	4	0	•
	ECHX1RTWH	CHICAGO EDGE LIT EXIT TRIM, SINGLE SIDED, RECESSED, NO ARROW, WHITE	080083665808	4.8	4	0	•
	ECHX2RT	CHICAGO EDGE LIT EXIT TRIM, DOUBLE SIDED, RECESSED MOUNT	080083665747	4.8	4	0	•
	ECHX2RTARL	CHICAGO EDGE LIT EXIT TRIM, DOUBLE SIDED, RECESSED MOUNT, ARROW RIGHT/ARROW LEFT	080083665785	4.8	4	0	•
	ECHX2RTARLWH	CHICAGO EDGE LIT EXIT TRIM, DOUBLE SIDED, RECESSED MOUNT, ARROW RIGHT/ARROW LEFT WHITE	080083665921 ,	4.8	4	0	•
	ECHX2RTDA	CHICAGO EDGE LIT EXIT TRIM, DOUBLE SIDED, RECESSED MOUNT DOUBLE ARROW	080083665761	4.8	4	0	•
	ECHX2RTDAWH	CHICAGO EDGE LIT EXIT TRIM, DOUBLE SIDED, RECESSED MOUNT, DOUBLE ARROW, WHITE	080083665907	4.8	4	0	•
	ECHX2RTWH	CHICAGO EDGE LIT EXIT TRIM, DOUBLE SIDED, RECESSED MOUNT, WHITE	080083665884	4.8	4	0	•
	Edge-lit - ECHX S	urface					
VIT	ECHX6SHA	CHICAGO EDGE LIT EXIT HOUSING, AC ONLY, SURFACE MOUNT, BRUSHED ALUMINUM	080083665938	2.5	6	0	•
:XII	ECHX6SHWH	CHICAGO EDGE LIT EXIT HOUSING, AC ONLY, SURFACE MOUNT, WHITE	080083665952	2.5	6	0	•
	ECHX7SHA	CHICAGO EDGE LIT EXIT HOUSING, SELF POWERED, SURFACE MOUNT, BRUSHED ALUMINUM	080083665945	3	6	24	•
	ECHX7SHWH	CHICAGO EDGE LIT EXIT HOUSING, SELF POWERED, SURFACE MOUNT, WHITE	080083665969	3	6	0	•
	ECHX1ST	CHICAGO EDGE LIT EXIT TRIM, SINGLE SIDED, SURFACE MOUNT, NO ARROW	080083665976	2	6	48	•
	ECHX1STAL	CHICAGO EDGE LIT EXIT TRIM, SINGLE SIDED, SURFACE MOUNT, ARROW LEFT	080083665990	2	6	40	•
	ECHX1STAR	CHICAGO EDGE LIT EXIT TRIM, SINGLE SIDED, SURFACE MOUNT, ARROW RIGHT	080083665983	2	6	48	•
	ECHX1STDA	CHICAGO EDGE LIT EXIT TRIM, SINGLE SIDED, SURFACE MOUNT, DOUBLE ARROW	080083666003	2	6	0	•
	ECHX2ST	CHICAGO EDGE LIT EXIT TRIM, DOUBLE SIDED, SURFACE MOUNT, BRUSHED ALUMINUM	080083666010	2	6	0	•
	ECHX2STARL	CHICAGO EDGE LIT EXIT TRIM, DOUBLE SIDED, SURFACE MOUNT, BRUSHED ALUMINUM, ARROW RIGHT/ARROW LEFT	080083666034	2	6	0	•
	ECHX2STDA	CHICAGO EDGE LIT EXIT TRIM, DOUBLE SIDED, SURFACE MOUNT, BRUSHED ALUMINUM, DOUBLE ARROW	080083666027	2	6	0	•

Exit Signs Commercial - Edge-lit - EUR Recessed

	Edge-lit - EUR Recess	sed				
LAIL	EUR60R	LED, RECESSED, ALUMINUM HOUSING, UNIVERSAL FACE, RED LETTERS, AC ONLY	622697725617	9.099	4	64 • • • •
EXIT	EUR70R	LED, RECESSED, ALUMINUM HOUSING, UNIVERSAL FACE, RED LETTERS, SELF- POWERED	622697725594	9.15	4	80 • • • •
	EUR70G	LED, RECESSED, ALUMINUM HOUSING, UNIVERSAL FACE, GREEN LETTERS, SELF- POWERED	623960072742	5.905	4	64 • • • •



🖈 Indicates ARRA Eligible Product 🛛 🕼 Indicates EISA Compliant Pulse Start Products 🛛 🐠 Indicates Off the Shelf Product

120 01/2017

				e onen			
	CATALOG NUMBER	DESCRIPTION	UPC CODE	WEIGHT	QTY	PALLET QTY	NJ IL TX CA GA
Exit Signs C	ommercial - Edge-lit -	EUS Surface					
	Edge-lit - EUS Surface						
100057	EUS60R	LED, SURFACE, ALUMINUM HOUSING, UNIVERSAL FACE, RED LETTERS, AC ONLY	622697725587	6.081	1	27	• • •
	EUS70R	LED, SURFACE, ALUMINUM HOUSING, UNIVERSAL FACE, RED LETTERS, SELF-POWERED	622697725556	6.2	6	216	• • • •
E MIII	EUS60G	LED, SURFACE, ALUMINUM HOUSING, UNIVERSAL FACE, GREEN LETTERS, AC ONLY	623960072681	6.146	4	176	• •
	EUS70G	LED, SURFACE, ALUMINUM HOUSING, UNIVERSAL FACE, GREEN LETTERS, SELF-POWERED	623960072728	4.75	6	120	• • • •
Exit Signs C	ommercial - Steel Hou	ising - CHX					
	Steel Housing - CHX						
EVIT	CHX71	SELF POWERED, EXIT SIGN, STEEL HOUSING, WHITE LED EXIT, WITH LENS	080083567614	11.3	1	60	• • 4
EXII	CHX61-STAIR	AC ONLY, EXIT SIGN, STEEL HOUSING, WHITE LED EXIT WITH STAIR LENS	080083592777	11.3	1	60	•
	CHX61AL	AC ONLY, EXIT SIGN, STEEL HOUSING, WHITE LED EXIT WITH ARROW LEFT	080083574766	11.3	1	60	•
	CHX61AL-STAIR	AC ONLY, EXIT SIGN, STEEL HOUSING, WHITE LED EXIT WITH ARROW LEFT AND STAIR LENS	080083708178	11.3	1	60	•
	CHX61AR	AC ONLY, EXIT SIGN, STEEL HOUSING, WHITE LED EXIT WITH ARROW RIGHT LENS	080083574650	11.3	1	60	• *
	CHX61AR-STAIR	AC ONLY, EXIT SIGN, STEEL HOUSING, WHITE LED EXIT WITH ARROW RIGHT AND STAIR LENS	080083708161	11.3	1	60	•
	CHX61DA	AC ONLY, EXIT SIGN, STEEL HOUSING, WHITE LED EXIT WITH DOUBLE ARROW LENS	080083576715	11.3	1	60	•
	CHX62	AC ONLY, EXIT SIGN, STEEL HOUSING, WHITE LED EXIT, DOUBLE SIDED	080083574636	11.3	1	60	•
	CHX62ARL	AC ONLY, EXIT SIGN, STEEL HOUSING, WHITE LED EXIT DOUBLE SIDED, ARROW RIGHT OR LEFT	080083574643	11.3	1	60	•
	CHX62ARL-STAIR	AC ONLY, EXIT SIGN, STEEL HOUSING, WHITE LED EXIT DOUBLE SIDED, ARROW RIGHT OR LEFT WITH STAIR LENS	080083576722	11.3	1	60	•
	CHX62DA	AC ONLY, EXIT SIGN, STEEL HOUSING, WHITE LED EXIT DOUBLE ARROW	080083576739	11.3	1	60	•
	CHX71-STAIR	SELF POWERED, CHICAGO EXIT SIGN, WHITE LED, SINGLE SIDED WITH STAIR LENS	080083576678	11.3	1	60	•
	CHX71AL	SELF POWERED, CHICAGO EXIT, STEEL HOUSING, SINGLE SIDED, ARROW LEFT	080083576647	11.3	1	60	•
	CHX71AL-STAIR	SELF POWERED, CHICAGO EXIT SIGN, WHITE LED, ARROW LEFT WITH STAIR LENS	080083708208	11.3	1	60	•
	CHX72DA	SELF POWERED, CHICAGO EXIT, STEEL HOUSING, DOUBLE SIDED, DOUBLE ARROW	080083576708	11.3	1	60	•
	CHX71AR	SELF POWERED, CHICAGO EXIT, STEEL HOUSING, SINGLE SIDED, ARROW RIGHT	080083576654	11.3	1	60	•
	CHX71AR-STAIR	SELF POWERED, CHICAGO EXIT SIGN, WHITE LED, ARROW RIGHT WITH STAIR LENS	080083708192	11.3	1	60	•
	CHX72ARL-STAIR	SELF POWERED, CHICAGO EXIT SIGN, WHITE LED, DOUBLE SIDED, ARROW RIGHT OR LEFT, WITH STAIR LENS	080083651573	11.3	1	60	•
	CHX71DA	SELF POWERED, CHICAGO EXIT, STEEL HOUSING, SINGLE SIDED, DOUBLE ARROW	080083576661	11.3	1	60	•
	CHX72	SELF POWERED, CHICAGO EXIT, STEEL HOUSING, DOUBLE SIDED	080083576685	11.3	1	60	•
	CHX72ARL	SELF POWERED, CHICAGO EXIT, STEEL HOUSING, DOUBLE SIDED, ARROW LEFT	080083576692	11.3	1	60	•
Exit and Em	ergency Commercial -	Steel Combo - CHX Combo					
	Steel Combo - CHX Co	mbo					
	CHX71DH	CHICAGO, COMBO, EXIT AND EMERGENCY, SINGLE FACE	080083623365	11.3	1	60	• • * 🕸
	CHX70DH	CHICAGO, COMBO, EXIT SIGN, WHITE LED, NO LENS	080083623372	11.3	2	45	• *
	CHX71ARDH	CHICAGO, COMBO, EXIT AND EMERGENCY, SINGLE SIDED, ARROW RIGHT	080083660704	11.3	1	54	• •
Exit Signs C	ommercial - Thermop	lastic Housing - LPX Self Diagnostic					
	Thermoplastic Housing	g - LPX Self Diagnostic					
	LPX7BKSD	SELF-POWERED, EXIT SIGN, THERMOPLASTIC BLACK HOUSING, SELF DIAGNOSTIC, UNIVERSAL	080083532803	3.133	6	180	•

SELF-POWERED, EXIT SIGN, THERMOPLASTIC BLACK HOUSING, SELF DIAGNOSTIC, UNIVERSAL 080083532803 3.133 6 180 • 2 FACE & RED/GREEN



🖈 Indicates ARRA Eligible Product 🛛 🗊 Indicates EISA Compliant Pulse Start Products 🔹 🐠 Indicates Off the Shelf Product



Please reference the Cooper Lighting Stock Guide Terms and Conditions page. Pictures are a representation of product categories and may not illustrate the exact skus listed. Product information is subject to change without notice. Consult factory representative for additional information and inventory details. Visit www.cooperlighting.com for more product information.

					•		
	CATALOG NUMBER	DESCRIPTION	UPC CODE	WEIGHT		PALLET QTY NJ IL TX CA GA	
Exit and En	nergency Comme	ercial - Polycarbonate Combo - LPX Comb	00				
	Polycarbonate (Combo - LPX Combo					
€ <mark>€XIIÞ</mark> ©	LPX7DH	LED, WHITE HOUSING, UNIVERSAL FACE, RED AND GREEN LETTERS, SELF-POWERED, COMBO UNIT, EXIT AND EMERGENCY	080083605057	8.242	4	80 • • • •	4
	LPX7DHNC	LED, WHITE HOUSING, UNIVERSAL FACE, RED AND GREEN LETTERS, SELF-POWERED, COMBO UNIT, EXIT AND EMERGENCY, NICKEL CADMIUM BATTERY		7.8	4	80	¢
	LPX7DHNCSD	LED, WHITE HOUSING, UNIVERSAL FACE, RED AND GREEN LETTERS, SELF-POWERED, COMBO UNIT, EXIT AND EMERGENCY, NICKEL CADMIUM BATTERY, SELF-DIAGNOSTIC		8.209	4	80 • •	4
Exit Signs (Commercial - Pol	lycarbonate Housing - LPXH					
	Polycarbonate I	Housing - LPXH					
EXIT	LPXH7	LED, WHITE HOUSING, UNIVERSAL FACE, RED AND GREEN LETTERS, SELF-POWERED, HIGH POWER UNIT	080083605095	7.583	4	120	4
Exit and En		Ercial - Polycarbonate Combo - LPXH Con Combo - LPXH Combo LED, WHITE HOUSING, UNIVERSAL FACE, RED AND GREEN LETTERS, SELF-POWERED, COMBO UNIT HIGH POWER, EXIT AND EMERGENCY	080083604982	6.605	4	72 • • • • • •	¢
Exit Signs /	Architectural	num Housing - CX					
FXIT	CX61	LED, BRUSHED ALUMINUM FACE AND BLACK HOUSING, SINGLE FACE, RED AND GREEN LETTERS, AC ONLY	080083534043	5.07	6	144 •	
LAII	CX61WH	LED, WHITE FACE AND HOUSING, SINGLE FACE, RED AND GREEN LETTERS, AC ONLY	080083534067	5.07	6	144 • •	
	CX62WH	LED, WHITE FACE AND HOUSING, DOUBLE FACE RED AND GREEN LETTERS, AC ONLY	, 080083534074	3.774	6	180 • • •	
	CX71SD	LED, BRUSHED ALUMINUM FACE AND BLACK HOUSING, SINGLE FACE, RED AND GREEN LETTERS, SELF-POWERED, SELF-DIAGNOSTICS	080083534166	5.07	6	180 • • • •	
	CX71WHSD	LED, WHITE FACE AND HOUSING, SINGLE FACE, RED AND GREEN LETTERS, SELF-POWERED, SELF-DIAGNOSTICS	080083534180	5.07	6	144	
	CX72SD	LED, BRUSHED ALUMINUM FACE AND BLACK HOUSING, DOUBLE FACE, RED AND GREEN LETTERS, SELF-POWERED, SELF-DIAGNOSTICS	080083534173	5.07	6	144	
	CX72WHSD	LED, WHITE FACE AND HOUSING, DOUBLE FACE RED AND GREEN LETTERS, SELF-POWERED, SELF-DIAGNOSTICS	, 080083534197	5.07	6	144 • •	



🖈 Indicates ARRA Eligible Product 🛛 🕼 Indicates EISA Compliant Pulse Start Products 🛛 🐠 Indicates Off the Shelf Product

SELF-DIAGNOSTICS

	CATALOG NUMBER	DESCRIPTION	UPC CODE	WEIGHT	CASE QTY	PALLET QTY NJ IL TX CA GA
Retrofit						
LED Emerge	ency Battery Pack					
	ELED EBP 14 Watts EBPLED14W	LED BATTERY PACK, 14 WATTS	080083732272	1.665	12	768
Fluorescent	Emergency Battery P	ack				
	Fluorescent EBP 450 L	umens				
:144	EBP450X	FLUORESCENT BATTERY PACK, 450 LUMEN	080083561650	1.665	12	768 • • • • • * 🐠
	Fluorescent EBP 700 I	umens				
	EBP700X	FLUORESCENT BATTERY PACK, 700 LUMEN	080083564262	2.021	12	336 • • • • • • * 🕸
	Fluorescent EBP 1400	lumens				
	EBP1400NCX	FLUORESCENT BATTERY PACK, 1400 LUMEN	080083712793	1.9	12	432
Accessori	25					
Accessories						
	Laser					
and the	LASER	RED POINTER (USED TO ACTIVATE REMOTE TESTING FIXTURES)	662401215256	0.185	12	288
	Vandal Guard - VS1 VS1	POLYCARBONATE VANDAL SHIELD	662401459674	4.5	1	24 • • *
	Wireguard - WG					
EXIT	WG1 WG10	WIREGUARD (18"X15"X6") WIREGUARD (13 3/4"X13 3/8"X4 3/8")	662400109419 662400109426		1 1	80 • • • • • * 84 • • • • • *
Chicago C	ada					
-	de Emergency					
	Steel Housing - XR6C					
	XR6C-LED	STEEL, 6V, (2) 12 WATT HALOGEN LAMPS, WHITE	080083753215	3.9	4	108 • •
	Steel Housing - XR9C XR9C	STEEL, 6V, (2) 12W HALOGEN LAMPS, 30W REMOTE CAPACITY, WHITE	662400107514	15	4	48 • •



CATALOG NUMBER

DESCRIPTION

All-Pro Emergency

LED Exit and Emergency

Exit Signs Commercial

	Thermoplastic Housing	g - APXEL				
	APXEL61R	EXIT SIGN EDGE LIT, 1F, RED, AC ONLY	080083635245	4.1	6	108
FVIT	APXEL62R	EXIT SIGN EDGE LIT, 2F, RED, AC ONLY	080083635528	4	6	108
	APXEL71G	EXIT SIGN EDGE LIT, 1F, GREEN, BATTERY	080083635504	4.2	6	108
EAT	APXEL71R	EXIT SIGN EDGE LIT, 1F, RED, BATTERY	080083635467	3.966	6	108 • • • •
	APXEL72G	EXIT SIGN EDGE LIT, 2F, GREEN, BATTERY	080083635580	3.128	6	108
	APXEL72R	EXIT SIGN EDGE LIT, 2F, RED, BATTERY	080083635542	4.14	6	108 • •
	Thermoplastic Combo	s - Double Head - APC				
• EXIT &	APC7G	COMBO UNIT, WHITE HOUSING, LED-EXIT, (2) LED EMERGENCY LIGHT HEADS, UNIVERSAL FACE GREEN LETTERS	080083567164	0.68	8	216
	APC7R	COMBO UNIT, WHITE HOUSING, LED-EXIT, (2) LED EMERGENCY LIGHT HEADS, UNIVERSAL FACE RED LETTERS	080083566556	2.637	8	288 • • • • • •
	Thermoplastic Combo	s - Double Head - APCH				
• EXIT 6	APCH7G	COMBO UNIT, WHITE HOUSING, REMOTE CAPACITY, LED-EXIT, (2) LED EMERGENCY LIGHT HEADS, UNIVERSAL FACE GREEN LETTERS	080083567188	2.817	8	288 • • • • •
	APCH7R	COMBO UNIT, WHITE HOUSING, REMOTE CAPACITY, LED-EXIT, (2) LED EMERGENCY LIGHT HEADS, UNIVERSAL FACE RED LETTERS	080083567171	2.721	8	256 • • • • • •
	Thermoplastic Housing	g - APX6 and APX7				
EVIT	APX6G	AC ONLY, WHITE HOUSING, LED EXIT, GREEN LETTERS	080083566525	1.954	6	216 • • •
	APX6R	AC ONLY, WHITE HOUSING, LED EXIT, RED LETTERS	080083566518	1.835	6	216 • • • • •
	APX7G	SELF POWERED, WHITE HOUSING, LED EXIT, GREEN LETTERS	080083566549	0.56	6	270 • • • • • •
	APX7R	SELF POWERED, WHITE HOUSING, LED EXIT, RED LETTERS	080083566532	2.15	6	270 • • • • • •
Emergency	Commercial					
	Thermoplastic Housing	g - APEL				
<u>.</u>	APEL	3.6V, (2) .78W LED EMERGENCY LIGHT HEAD, EQUIVALENT TO (2) 5.4W INCANDESCENT LAMPS	080083566501	0.95	8	512 • • • • • •



Thermoplastic Housing - APWR

	πιεπιοριαδίις πουδιπ	y•AFWR										
	APWR1	REMOTE, SINGLE HEAD, WET LISTED	080083608560	0.378	30	1080		٠	٠	٠	•	¢
1	APWR2	REMOTE, DOUBLE HEAD, WET LISTED	080083608584	0.499	30	720	٠	٠	٠	٠	•	¢

★ Indicates ARRA Eligible Product
Indicates EISA Compliant Pulse Start Products Indicates Off the Shelf Product Please reference the Cooper Lighting Stock Guide Terms and Conditions page. Pictures are a representation of product categories and may not illustrate the exact skus listed. Product information is subject to change without notice. Consult factory representative for additional information and inventory details. Visit www.cooperlighting.com for more product information.

OG

CASE PALLET UPC CODE WEIGHT QTY QTY NJ IL TX CA GA CATALOG NUMBER

DESCRIPTION

CASE PALLET UPC CODE WEIGHT QTY QTY NJ IL TX CA GA

16.2

16.2

1

1

144

144

E

E

E

*

Atlite Emergency/Exit

Exit and Emergency

Emergency Commercial

N- 0	Steel Housing - I	ncandescent
62 (23)	12REL50-3	NY INC E
		WHITE
-1	6REL18	NY INC E
**		WHITE
	6REL27	NY INC E

6REL27 CB6	NY INC EMERGENCY LIGHT, 2 HEADS, 6 V, 27 W, WHITE, INCANDESCENT NY 6V, 12 W PER HEAD, 2 HEAD, EMERGENCY LIGHT, INCANDESCENT	080083634606 080083718146	16.2 6.5	1 1	144
Polycarbonate Housin PC1-10	ng - Incandescent POLYCARBONATE, 6V, (2) 5.4W LAMPS, EMERGENCY LIGHT, WHITE, PAR18 INCANDESCENT	623961985751	3.7	6	270 •

NY INC EMERGENCY LIGHT, 3 HEADS, 12 V, 50 W, 080083634613

NY INC EMERGENCY LIGHT, 2 HEADS, 6 V, 18 W, 080083634590

Exit Signs Architectural

	Universal Edge Lit - A	UX					
	AUXA	NY UNIVERSAL EDGE LIT, AC ONLY, SILVER	080083703265	8.5	1	50	E
FXII	AUXA18	NY UNIVERSAL EDGE LIT, AC ONLY, SILVER, 1 FACE	080083718023	8.5	1	50	E
E III	AUXA6	NY UNIVERSAL EDGE LIT, AC ONLY, SILVER, 6 INCH LENS	080083718030	8.5	1	50	E
	AUXABK	NY UNIVERSAL EDGE LIT, AC ONLY, BLACK	080083703289	8.5	4	50	E
	AUXABK18	NY UNIVERSAL EDGE LIT, AC ONLY, BLACK, 1 FACE	080083718047	8.5	4	50	E
	AUXABK6	NY UNIVERSAL EDGE LIT, AC ONLY, BLACK, 6 INCH LENS	080083718054	8.5	4	50	E
	AUXAWH	NY UNIVERSAL EDGE LIT, AC ONLY, WHITE	080083703272	8.5	1	50	E
	AUXAWH18	NY UNIVERSAL EDGE LIT, AC ONLY, WHITE, 1 FACE	080083718061	8.5	1	50	E
	AUXAWH6	NY UNIVERSAL EDGE LIT, AC ONLY, WHITE, 6 INCH LENS	080083718078	8.5	1	50	
	AUXSSD	NY UNIVERSAL EDGE LIT, SELF POWERED, SILVER, SD	080083703296	18.66	1	50	
	AUXSSD18	NY UNIVERSAL EDGE LIT, SELF POWERED, SILVER, SD, 1 FACE	080083718108	18.66	1	50	
	AUXSSD6	NY UNIVERSAL EDGE LIT, SELF POWERED, SILVER, SD, 6 INCH LENS	080083718115	18.66	1	50	
	AUXSWHSD6	NY UNIVERSAL EDGE LIT, SELF POWERED, WHITE, SD, 6 INCH LENS	080083718139	9.4	1	50	
it Signs C	ommercial						

Exit

<exit></exit>	Edge Lit Surface REUSN18R	NY SURFACE EDGE LIT EXIT, SELF POWERED, 1 FACE	080083696987	16.2	1	0
LAIT	Steel Housing - LED RXSN8RU	NY LED EXIT, STEEL, SELF POWERED,	080083634576	16.2	1	144



Steel Housing - LED					
RXSN8RU	NY LED EXIT, STEEL, SELF POWERED, UNIVERSAL FACE	080083634576	16.2	1	144

Polycarbonate Housing - LED PAL-RU

NY LED EXIT, POLYCARBONATE, AC ONLY, UNIVERSAL FACE

781490132036

3.48

1 1080





	CATALOG NUMBER	DESCRIPTION	UPC CODE		QTY	PALLET QTY NJ IL TX CA GA
ombo Exit	Signs Commercial					
P EXIT	Steel Housing - LED RCS283LED	NY LED COMBO, 2 FACE, 3 HEADS, WHITE	080083574292	3.5	6	192
	Steel Housing - Incan					
	PC3-RU	POLYCARBONATE COMBO UNIT, WHITE HOUSING, LED-EXIT, 5.4W LAMPS-EMERGENCY, UNIVERSAL FACE, RED LETTERS	662400775843	7.01	6	144 •
	PC4-RU	COMBO UNIT, WHITE HOUSING, LED-EXIT, 5.4W LAMPS-EMERGENCY, UNIVERSAL FACE, RED LETTERS	623961568978	9.7	1	60 • *
	RCS8R-3	NY INC COMBO, 1 FACE, 3 HEADS, WHITE	080083634583	16.2	1	144
	Polycarbonate Housir	ng - LED				
EXIT	PNL-RU	LED, WHITE HOUSING, UNIVERSAL FACE, RED LETTERS, SELF-POWERED	662401740093	3.5	6	192 •

Remote Emergency Commercial

Polycarbonate - LED					
RFLED401	POLYCARBONATE, LED 9.6 V REMOTE, 1 HEAD, WHITE	080083574285	3.5	6	192
RFLED402	POLYCARBONATE, LED 9.6 V REMOTE, 2 HEAD, WHITE	080083574278	3.5	6	192



Please reference the Cooper Lighting Stock Guide Terms and Conditions page. Pictures are a representation of product categories and may not illustrate the exact skus listed. Product information is subject to change without notice. Consult factory representative for additional information and inventory details. Visit www.cooperlighting.com for more product information.

CATALOG

Portfol

Recessed

CATALOG				CASE					
NUMBER	DESCRIPTION	UPC CODE	WEIGHT	QTY	QTY	NJI	<u>. 1X</u>	CAG	iΑ
lio									
4" Downlight LD4A13D010TE	4" LED HOUSING, 1300 LUMENS, TRAILING EDGE	080083678372	2 2.858	1	45	• •	•	•	*

LD4A13D010TE	4" LED HOUSING, 1300 LUMENS, TRAILING EDGE OR 0-10V DRIVER	080083678372	2.858	1	45	• •	•		•	Ť
LD4A09D010TE	4" LED HOUSING, 900 LUMENS, TRAILING EDGE OR 0-10V DRIVER	080083678389	2.495	1	45	•	•	•	•	*
LD4A09DL3	4" LED HOUSING, 900 LUMENS, LUTRON DRIVER	080083722563	4.25	1	54				•	
LD4A13D010TR	4" LED HOUSING, 1300 LUMENS, LEADING EDGE OR 0-10V DRIVER	080083722556	4.25	1	54				•	*
LD4A18D010TE	4" LED HOUSING, 1800 LUMENS, TRAILING EDGE OR 0-10V DRIVER	080083678365	4.244	1	45	•	•	•	٠	*
LD4A18D010TR	4" LED HOUSING, 1800 LUMENS, LEADING EDGE OR 0-10V DRIVER	080083722549	4.25	6	54				•	
LD4ACP18D010TE	4" LED HOUSING, 1800 LUMENS, TRAILING EDGE OR 0-10V DRIVER, CHICAGO PLENUM	080083722518	4.25	1	54	•				
LDSQ4A09D010TE	4" SQUARE LED HOUSING, 900 LUMENS, TRAILING EDGE OR 0-10V DRIVER	080083722419	4.25	1	20			•	•	
LDSQ4A18D010TE	4" SQUARE LED HOUSING, 1800 LUMENS, TRAILING EDGE OR 0-10V DRIVER	080083722402	4.25	1	20			•		
ERM4A13840	LED MODULE 4" MEDIUM 1300 LUMEN 80CRI 4000K	080083678709	1.367	6	480	•			•	
LD4ACP13D010TE	4" LED HOUSING, 1300 LUMENS, 6" ADJUSTABLE/SLOPE LED HOUSING, 3000 LUMENS, 3500K, 80CRI TRAILING EDGE OR 0-10V DRIVER, CHICAGO PLENUM	080083754014	4.25	1	54	•				
4" Power Modules										
LD4A28DE010	4" LED HOUSING, 2800 LUMENS, 0-10V 1PCT DIMMING DRIVER	080083722532	4.25	1	54				•	
ERM4A09830	LED MODULE 4" MEDIUM 900 LUMEN 90CRI 3000K	080083753970	1.2	6	480				•	
ERM4A09835	LED MODULE 4" MEDIUM 900 LUMEN 80CRI 3500K	080083678716	1.2	6	480	•			٠	*
ERM4A09840	LED MODULE 4" MEDIUM 900 LUMEN 80CRI 4000K	080083678693	1.175	6	480				•	
ERM4A13830	LED MODULE 4" MEDIUM 1300 LUMEN 80CRI 3000K	080083678747	1.396	6	480			•	•	
ERM4A13835	LED MODULE 4" MEDIUM 1300 LUMEN 80CRI 3500K	080083678723	1.246	6	480	•	•		•	
ERM4A13835CP	LED MODULE 4" MEDIUM 1300 LUMEN 80CRI 3500K CHICAGO PLENUM	080083753963	1.25	6	360	•				
ERM4A13935	LED MODULE 4" MEDIUM 1300 LUMEN 90CRI 3500K	080083678150	1.2	6	480				•	
ERW4A09830	LED MODULE 4" WIDE 900 LUMEN 80CRI 3000K	080083678594	1.25	6	480				٠	
ERW4A09835	LED MODULE 4" WIDE 900 LUMEN 80CRI 3500K	080083765348	1.2	6	480				٠	
ERW4A09840	LED MODULE 4" WIDE 900 LUMEN 80CRI 4000K	080083678556	1.2	6	480				•	*
ERW4A13830	LED MODULE 4" WIDE 1300 LUMEN 80CRI 3000K	080083753888	1.398	6	480				•	
ERW4A13835	LED MODULE 4" WIDE, 1300 LUMEN 80CRI 3500K	080083765331	1.2	6	480				•	
ERW4A13935	LED MODULE 4" WIDE 1300 LUMEN 90CRI 3500K	080083678044	1.2	6	480				•	*
ERW4A13840	LED MODULE 4" WIDE 1300 LUMEN 80CRI 4000K	080083678563	1.2	6	480				•	
ERW4A18835	LED MODULE 4" WIDE 1800 LUMEN 80CRI 3500K	080083678259	2.116	6	360				•	
ERW4A18840	LED MODULE 4" WIDE 1800 LUMEN 80CRI 4000K	080083729838	1.95	6	360				•	
ESQ4A09830	LED MODULE 4" SQUARE, 900 LUMEN, 80CRI, 3000K	080083765317	1.2	6	480				٠	*

4" Square Downlight

4 Square Downlight						
ESQ4A09835	LED MODULE 4" SQUARE, 900 LUMEN, 80CRI, 3500K	080083753864	1.25	6	480	• *
ESQ4A13830	LED MODULE 4" SQUARE, 900 LUMEN, 80CRI, 3000K	080083729791	1.2	6	480	•
ESQ4A13835	LED MODULE 4" SQUARE, 1300 LUMEN, 80CRI, 3500K	080083678426	1.25	6	480	•



🖈 Indicates ARRA Eligible Product 🛛 🕼 Indicates EISA Compliant Pulse Start Products 🛛 🐠 Indicates Off the Shelf Product

CASE PALLET UPC CODE WEIGHT QTY QTY NJ IL TX CA GA

CATALOG NUMBER	DESCRIPTION	UPC CODE	WEIGHT		PALLET QTY NJ IL TX CA GA
4" Square Trim					
4LSQ0LI	4" SQUARE LED REFLECTOR, POLYMER TRIM RING, SPECULAR FINISH	080083606696	1.249	1	96 •
4LSQ0H	4" SQUARE LED REFLECTOR, POLYMER TRIM RING, HAZE FINISH	080083606702	0.85	1	96 •
4LSQ1H	4" LED SQUARE REFLECTOR, SELF FLANGED, HAZE FINISH	080083721535	0.85	1	96 • • •
4LSQ1HWF	4" LED SQUARE REFLECTOR, SELF FLANGED PINTED WHITE, HAZE FINISH	080083722792	2	1	96 • •
4LSQ1LIWF	4" LED SQUARE REFLECTOR, SELF FLANGED PINTED WHITE, SPECULAR CLEAR FINISH	080083619214	0.85	1	96 • • • *
4LSQLWW0H	4" SQUARE LED LENSED WALL WASH, POLYMER TRIM RING, HAZE FINISH	080083722808	1.988	1	96 🛛 🕨 🔸
4LSQLWW1LIWF	4" SQUARE LED LENSED WALL WASH , SELF FLANGED PINTED WHITE, SPECULAR CLEAR FINISH	080083706938	0.85	1	96 🖌 🖌 ★
LDSQ4A13D010TE	4" SQUARE LED HOUSING, 1300 LUMENS, TRAILING EDGE OR 0-10V DRIVER	080083678297	5.55	1	20 • • • *
4" Trims					
4LM111LI	4" LED MEDIUM WALL WASH REFLECTOR, SELF FLANGED, SPECULAR CLEAR FINISH	080083599295	1.025	1	180 • 🛨
4LM1H	4" LED MEDIUM BEAM REFLECTOR, SELF FLANGED, HAZE FINISH	080083599288	0.307	1	180 • • • • • *
4LM1LI	4" LED MEDIUM BEAM REFLECTOR, SELF FLANGED, SPECULAR CLEAR FINISH	080083599271	0.473	1	180 • • • • • *
4LSQ1LI	4" LED SQUARE REFLECTOR, SELF FLANGED, SPECULAR CLEAR FINISH	080083602551	0.85	1	96 • • •
4LW0LI	4" LED WIDE BEAM REFLECTOR, POLYMER TRIM RING, SPECULAR CLEAR FINISH	080083599318	0.561	1	180 • • *
4LW111LI	4" LED WIDE WALL WASH REFLECTOR, SELF FLANGED, SPECULAR CLEAR FINISH	080083630042	0.763	1	180 • *
4LW0H	4" LED WIDE BEAM REFLECTOR, POLYMER TRIM RING, HAZE FINISH	080083599073	0.203	1	180 • • *
4LW1H	4" LED WIDE BEAM REFLECTOR, SELF FLANGED, HAZE FINISH	080083630059	0.668	1	180 • • • *
4LW1LI	4" LED WIDE BEAM REFLECTOR, SELF FLANGED, SPECULAR CLEAR FINISH	080083630066	0.852	1	180 • • • • *
4LMOLI	4" LED MEDIUM BEAM REFLECTOR, POLYMER TRIM RING, SPECULAR CLEAR FINISH	080083721504	0.75	1	180 • • • *
4LM1HWF	4" LED MEDIUM BEAM REFLECTOR, SELF FLANGED PAINTED WHITE, HAZE FINISH	080083618880	0.8	1	180 • • • *
4LM1LIWF	4" LED MEDIUM BEAM REFLECTOR, SELF FLANGED PAINTED WHITE, SPECULAR CLEAR FINISH	080083616091	0.8	1	180 • • • • • *
4LW1HWF	4" LED WIDE BEAM REFLECTOR, SELF FLANGED PAINTED WHITE, HAZE FINISH	080083722877	1	1	180 • • • • *
4LM0H	4" LED MEDIUM BEAM REFLECTOR, POLYMER TRIM RING, HAZE FINISH	080083729869	1	1	180
4LW0W	4" LED WIDE BEAM REFLECTOR, POLYMER TRIM RING, WHITE PAINT FINISH	080083754090	1	1	180
4LW1LIWF	4" LED WIDE BEAM REFLECTOR, SELF FLANGE PAINTED WHITE, SPECULAR CLEAR FINISH	080083601684	1	1	180





	CATALOG NUMBER	DESCRIPTION	UPC CODE	WEIGHT		PALLE QTY		IL	тх	CA	GA	<u>،</u>
	6" Downlight											
6	LD6A15D010TE	6" LED HOUSING, 1500 LUMENS, TRAILING EDGE OR 0-10V DRIVER	080083678341	3.148	1	45	•	•	•	•	•	*
3	LD67ART15D010TE	6", 7" RETROFIT LED HOUSING, 1500 LUMENS, TRAILING EDGE OR 0-10V DRIVER	080083722365	3.25	4	480					•	
	LD67ART20D010TE	6", 7" RETROFIT LED HOUSING, 2000 LUMENS, TRAILING EDGE OR 0-10V DRIVER	080083722259	3.25	4	480					•	
	LD6A10D010TE	6" LED HOUSING, 1000 LUMENS, TRAILING EDGE OR 0-10V DRIVER	080083678358	2.997	1	45	•	•	٠	٠	•	*
	LD6A10DL3	6" LED HOUSING, 1000 LUMENS, LUTRON DRIVER	080083722495	4.25	1	54					•	
	LD6A15DL3	6" LED HOUSING, 1500 LUMENS, LUTRON DRIVER	080083678327	2.844	1	45	٠	٠			٠	*
	LD6A20D010TE	6" LED HOUSING, 2000 LUMENS, TRAILING EDGE OR 0-10V DRIVER	080083678310	4.346	1	45	•	•	•	٠	•	*
	LD6A20D010TR	6" LED HOUSING, 2000 LUMENS, LEADING EDGE OR 0-10V DRIVER	080083722457	4.25	1	54					•	*
	LD6A20DL3	6" LED HOUSING, 2000 LUMENS, LUTRON DRIVER	080083678303	19	1	45					•	*
	LD6A30D010TE	6" LED HOUSING, 3000 LUMENS, TRAILING EDGE OR 0-10V DRIVER	080083722440	4.25	1	45	•	•		•	•	
	LD6A30DE010	6" LED HOUSING, 3000 LUMENS, 0-10V 1PCT DIMMING DRIVER	080083722631	4.954	1	45		•	٠	٠	•	*
	LD6ACP15D010TE	6" LED HOUSING, 1500 LUMENS, TRAILING EDGE OR 0-10V DRIVER, CHICAGO PLENUM	080083722433	4.25	1	54		•				
	LD6ACP20D010TE	6" LED HOUSING, 2000 LUMENS, TRAILING EDGE OR 0-10V DRIVER, CHICAGO PLENUM	080083722426	4.25	1	54		•				
	LD6AR15D010TE	6" REMODEL LED HOUSING, 1500 LUMENS, TRAILING EDGE OR 0-10V DRIVER	080083722655	3.1	4	480						*
	LD6AR20D010TE	6" REMODEL LED HOUSING, 2000 LUMENS, TRAILING EDGE OR 0-10V DRIVER	080083722648	3.1	4	480						*
	LD6ART15D010TE	6" RETROFIT LED HOUSING, 1500 LUMENS, TRAILING EDGE OR 0-10V DRIVER	080083722389	3.25	4	480					•	
	LD6ART20D010TE	6" RETROFIT LED HOUSING, 2000 LUMENS, TRAILING EDGE OR 0-10V DRIVER	080083722372	3.25	4	480					•	
	LD6A15D010TEEM14	6" LED HOUSING, 1500 LUMENS, TRAILING EDGE OR 0-10V DRIVER, 14W EMERGENCY BACKUP	080083753512	4.495	1	20	•	•	•	•	•	*
	LD6A15D010TEEM7	6" LED HOUSING, 1500 LUMENS, TRAILING EDGE OR 0-10V DRIVER, 7W EMERGENCY BACKUP	080083753529	4.495	1	20	•	•	•	•	•	*
	LD6A30DL3	6" LED HOUSING, 3000 LUMENS, LUTRON DRIVER	080083754083	19	1	54					•	*
	LD6ACP10D010TE	6" LED HOUSING, 1000 LUMENS, TRAILING EDGE OR 0-10V DRIVER, CHICAGO PLENUM	080083754007	4.25	1	54		•				
	LDA6A30930D010TE	6" ADJUSTABLE/SLOPE LED HOUSING, 3000 LUMENS, 3000K, 90CRI TRAILING EDGE OR 0-10V DRIVER	080083753611	12.5	1	16					•	*



🖈 Indicates ARRA Eligible Product 🛛 🗊 Indicates EISA Compliant Pulse Start Products 🔹 🐠 Indicates Off the Shelf Product

Please reference the Cooper Lighting Stock Guide Terms and Conditions page. Pictures are a representation of product categories and may not illustrate the exact skus listed. Product information is subject to change without notice. Consult factory representative for additional information and inventory details. Visit www.cooperlighting.com for more product information.

CATALOGO DESCRIPTION UPC COD VALUE TO CASE POILTET I		~		•								
ERM6A10830 LED MODULE 6" MEDIUM 1000 LUMEN 80CRI 3000K 0000375956 1.2 6 400 • • ERM6A10835 LED MODULE 6" MEDIUM 1000 LUMEN 80CRI 3500K 000033765355 1.163 6 400 •			DESCRIPTION	UPC CODE	WEIGHT				IL T	x c	A GA	
BERNALDBASE 3000K CONSTRUESTS 1.163 6 480 • ERNALDBASE LED MODULE 6" MEDIUM 1000 LUMEN 80CRI 000033765365 1.163 6 480 • • ERNALDBASE LED MODULE 6" MEDIUM 1000 LUMEN 80CRI 000033765365 1.163 6 480 • • ERNALDBASE LED MODULE 6" MEDIUM 1000 LUMEN 80CRI 0800337753925 1.2 6 480 • • • ERNALDSSS LED MODULE 6" MEDIUM 1500 LUMEN 80CRI 0800337753925 1.25 6 300 • <td< td=""><td></td><td>6" Power Modules</td><td></td><td></td><td></td><td></td><td></td><td></td><td></td><td></td><td></td><td></td></td<>		6" Power Modules										
BOOK		ERM6A10830		080083753956	1.2	6	480				•	*
BERMAN 0935 LED MODULE 6* MEDIUM 1000 LUMEN 80CRI 08008575129 1.2 6 4.80 • BERMAN 15830 LED MODULE 6* MEDIUM 1500 LUMEN 80CRI 080085775932 1.28 6 4.80 • ERMEA 15835 LED MODULE 6* MEDIUM 1500 LUMEN 80CRI 080085775932 1.28 6 4.80 • • ERMEA 15835 LED MODULE 6* MEDIUM 1500 LUMEN 80CRI 080085775932 1.2 6 4.80 • • ERMEA 15835 LED MODULE 6* MEDIUM 1500 LUMEN 80CRI 080085775932 1.2 6 4.80 • • ERMEA 20830 LED MODULE 6* MEDIUM 1500 LUMEN 80CRI 08008575931 1.46 6 3.60 • • ERMEA 20830 LED MODULE 6* MEDIUM 2000 LUMEN 80CRI 08008575931 1.56 6 3.60 • • • ERMEA 20830 LED MODULE 6* MEDIUM 2000 LUMEN 80CRI 08008575931 1.56 6 3.60 •		ERM6A10835	LED MODULE 6" MEDIUM 1000 LUMEN 80CRI	080083765355	1.163	6	480	-	•		•	
ERMBA10935 LED MODULE 6" MEDIUM 1000 LUMEN 80CRI 3500K 080083776129 1.2 6 480 • ERMBA15830 LED MODULE 6" MEDIUM 1500 LUMEN 80CRI 3500K 080083776955 1.28 6 480 • • ERMBA15835 LED MODULE 6" MEDIUM 1500 LUMEN 80CRI 3500K 08008375932 1.2 6 480 • • ERMBA15835 LED MODULE 6" MEDIUM 1500 LUMEN 80CRI 3500K 08008375932 1.2 6 480 • • • ERMBA15836 LED MODULE 6" MEDIUM 1500 LUMEN 80CRI 10000ULE 6" MEDIUM 1500 LUMEN 80CRI 10000ULE 6" MEDIUM 2000 LUMEN 80CRI 		ERM6A10840		080083678617	6	6	480	-	• •	,	•	
ERM6A15630 LED MODULE 6* MEDIUM 1500 LUMEN BOCRI 050083578066 1.342 6 460 • • ERM6A15635 LED MODULE 6* MEDIUM 1500 LUMEN BOCRI 050083778055 1.25 6 360 • • • ERM6A15635CP LED MODULE 6* MEDIUM 1500 LUMEN BOCRI 050083778052 1.25 6 360 • • • ERM6A15630 LED MODULE 6* MEDIUM 1500 LUMEN BOCRI 050083778652 1.175 6 480 •		ERM6A10935	LED MODULE 6" MEDIUM 1000 LUMEN 90CRI	080083678129	1.2	6	480				•	
ERM6A15835 LED MODULE G* MEDIUM 1500 LUMEN BOCRI 3500K C*MCRAGO PLENUM 090083778655 1.28 6 400 • • ERM6A15835CP LED MODULE G* MEDIUM 1500 LUMEN BOCRI 3500K C*MCRAGO PLENUM 090083753925 1.2 6 400 • • ERM6A15835 LED MODULE G* MEDIUM 1500 LUMEN BOCRI 3500K C*MEDIUM 1500 LUMEN BOCRI 4000K 09008375822 1.176 6 400 • • ERM6A20830 LED MODULE G* MEDIUM 2000 LUMEN BOCRI 3000K 090083759812 1.519 6 360 •		ERM6A15830	LED MODULE 6" MEDIUM 1500 LUMEN 80CRI	080083678686	1.342	6	480			•	•	
BERNAN 15935 LED MODULE 6* MEDIUM 1500 LUMEN 90CRI 060083753925 1.2 6 400 ERNAN 15840 LED MODULE 6* MEDIUM 1500 LUMEN 80CRI 060083676824 1.176 6 400 ERNAN 15840 LED MODULE 6* MEDIUM 200 LUMEN 80CRI 060083676824 1.519 6 360 • • • ERNAA20835 LED MODULE 6* MEDIUM 200 LUMEN 80CRI 060083753916 1.459 6 360 • <		ERM6A15835	LED MODULE 6" MEDIUM 1500 LUMEN 80CRI	080083678655	1.28	6	480		• •	•	•	
ERMBA15935 LED MODULE 6" MEDIUM 1500 LUMEN 90CRI 060083753925 1.2 6 400 ERMBA15840 LED MODULE 6" MEDIUM 1500 LUMEN 80CRI 0600830776822 1.176 6 400 ERMBA20830 LED MODULE 6" MEDIUM 2000 LUMEN 80CRI 060083753916 1.459 6 300 • • • ERMBA20835 LED MODULE 6" MEDIUM 2000 LUMEN 80CRI 060083753916 1.459 6 300 •		ERM6A15835CP		080083753932	1.25	6	360		•			
4000K 080083676862 1.519 6 360 • ERM6A20830 LED MODULE 6" MEDIUM 2000 LUMEN 80CRI 080083753918 1.459 6 360 • • • ERM6A20835 LED MODULE 6" MEDIUM 2000 LUMEN 80CRI 080083753911 1.459 6 360 •		ERM6A15935	LED MODULE 6" MEDIUM 1500 LUMEN 90CRI	080083753925	1.2	6	480				•	*
ERM6A20830 LED MODULE 6* MEDIUM 2000 LUMEN 80CRI 080083778662 1.519 6 360 • ERM6A20835 LED MODULE 6* MEDIUM 2000 LUMEN 80CRI 080083753918 1.459 6 360 • • • ERM6A20835CP LED MODULE 6* MEDIUM 2000 LUMEN 80CRI 080083753901 1.95 6 360 • • • • • ERM6A20840 LED MODULE 6* MEDIUM 2000 LUMEN 80CRI 080083728914 1.85 6 360 •		ERM6A15840		080083678624	1.176	6	480				•	
ERM6A20835 LED MODULE 6" MEDIUM 2000 LUMEN 80CRI 080083753918 1.459 6 360 • • • • • • • ERM6A20835CP LED MODULE 6" MEDIUM 2000 LUMEN 80CRI 080083753901 1.95 6 360 • • • • • ERM6A20840 LED MODULE 6" MEDIUM 2000 LUMEN 80CRI 080083728914 1.85 6 360 • • • • • ERM6A20835 LED MODULE 6" MEDIUM 2000 LUMEN 80CRI 080083728952 1.85 6 360 • • • • ERM6A30830 LED MODULE 6" MEDIUM 3000 LUMEN 80CRI 080083729852 1.85 6 360 • • • • ERM6A30835 LED MODULE 6" MEDIUM 3000 LUMEN 80CRI 080083729857 2.144 6 360 • • • • ERM6A30830 LED MODULE 6" WIDE 1000 LUMEN 80CRI 08008373871 1.85 6 360 • • • • ERM6A10840 LED MODULE 6" WIDE 1000 LUMEN 80CRI 3000K 08008378488 1.351 6 270 • • • • ERW6A10830 LED MODULE 6" WIDE 1000 LUMEN 80CRI 3000K 080083787848 1.351 6 270 • • • • ERW6A16833 LED MODULE 6" WIDE 1000 LUMEN 80CRI 3000K 080083787852 1.487 6 2		ERM6A20830	LED MODULE 6" MEDIUM 2000 LUMEN 80CRI	080083678662	1.519	6	360				•	
ERM6A20835CP LED MODULE 6* MEDIUM 2000 LUMEN 80CRI 3500K CHCACAD PLENUM 080083753901 1.9.5 6 360 • • ERM6A20840 LED MODULE 6* MEDIUM 2000 LUMEN 80CRI 4000K 080083729814 1.8.5 6 360 • • • ERM6A20935 LED MODULE 6* MEDIUM 2000 LUMEN 90CRI 3000K 080083729852 1.8.5 6 360 • • • • ERM6A30830 LED MODULE 6* MEDIUM 3000 LUMEN 80CRI 3000K 080083729807 2.144 6 360 • <td></td> <td>ERM6A20835</td> <td>LED MODULE 6" MEDIUM 2000 LUMEN 80CRI</td> <td>080083753918</td> <td>1.459</td> <td>6</td> <td>360</td> <td></td> <td>• •</td> <td>•</td> <td>•</td> <td>*</td>		ERM6A20835	LED MODULE 6" MEDIUM 2000 LUMEN 80CRI	080083753918	1.459	6	360		• •	•	•	*
ERM6A20840 LED MODULE 6" MEDIUM 2000 LUMEN 80CRI 080083729814 1.85 6 360 • • • • • ERM6A20935 LED MODULE 6" MEDIUM 2000 LUMEN 90CRI 0800836729852 1.85 6 360 • • • • • ERM6A30830 LED MODULE 6" MEDIUM 3000 LUMEN 80CRI 080083729857 2.144 6 360 • • • • ERM6A30835 LED MODULE 6" MEDIUM 3000 LUMEN 80CRI 080083729807 2.144 6 360 • • • • ERM6A30840 LED MODULE 6" MEDIUM 3000 LUMEN 80CRI 080083753895 1.95 6 360 • • • • ERM6A10840 LED MODULE 6" WIDE 1000 LUMEN 80CRI 3000K 080083753871 1.8 6 270 • • • • ERW6A10830 LED MODULE 6" WIDE 1000 LUMEN 80CRI 3000K 080083764457 1.93 6 270 • • • • ERW6A18835 LED MODULE 6" WIDE 1000 LUMEN 80CRI 3000K 080083764457 1.93 6 270 • • • • ERW6A15830 LED MODULE 6" WIDE 1500 LUMEN 80CRI 3000K 080083764457 1.93 6 270 • • • • ERW6A15835 LED MODULE 6" WIDE 1500 LUMEN 80CRI 3000K 080083674457 1.93 6		ERM6A20835CP	LED MODULE 6" MEDIUM 2000 LUMEN 80CRI	080083753901	1.95	6	360		•			
ERM6A20935 LED MODULE 6" MEDIUM 2000 LUMEN 90CRI 090083678068 1.85 6 360 • * ERM6A30830 LED MODULE 6" MEDIUM 3000 LUMEN 80CRI 080083729807 2.144 6 360 • * ERM6A30835 LED MODULE 6" MEDIUM 3000 LUMEN 80CRI 080083753895 1.95 6 360 • • • ERM6A30840 LED MODULE 6" MEDIUM 3000 LUMEN 80CRI 080083753895 1.95 6 360 • • • ERM6A10840 LED MODULE 6" MEDIUM 3000 LUMEN 80CRI 080083753895 1.95 6 360 • • • ERW6A10830 LED MODULE 6" MIDE 1000 LUMEN 80CRI 080083753871 1.86 6 270 • • • ERW6A10835 LED MODULE 6" WIDE 1000 LUMEN 80CRI 3000K 080083754871 1.93 6 270 • • • • ERW6A10835 LED MODULE 6" WIDE 1500 LUMEN 80CRI 3000K 080083678457 1.93 6 270 • • • • • ERW6A15835 LED MODULE 6" WIDE 1500 LUMEN 80CRI 3000K 080083678457 1.93 6 270 • • • • • ERW6A15835 LED MODULE 6" WIDE 1500 LUMEN 80CRI 3500K 080083678454 6 6 270 • • • •		ERM6A20840	LED MODULE 6" MEDIUM 2000 LUMEN 80CRI	080083729814	1.85	6	360	1	• •	•	•	
ERM6A30830 LED MODULE 6" MEDIUM 3000 LUMEN 80CRI 080083729852 1.85 6 360 • * ERM6A30835 LED MODULE 6" MEDIUM 3000 LUMEN 80CRI 080083729807 2.144 6 360 • • • ERM6A30840 LED MODULE 6" MEDIUM 3000 LUMEN 80CRI 080083753895 1.95 6 360 • • • ERM6A10840 LED MODULE 6" MEDIUM 3000 LUMEN 80CRI 080083725871 1.25 6 480 • • ERW6A10830 LED MODULE 6" WIDE 1000 LUMEN 80CRI 080083738871 1.86 6 270 • • • • ERW6A10835 LED MODULE 6" WIDE 1000 LUMEN 80CRI 3000K 08008378484 1.36 6 270 • • • • • • ERW6A10835 LED MODULE 6" WIDE 1500 LUMEN 80CRI 3000K 08008378494 1.6 270 • • • • • • ERW6A15835 LED MODULE 6" WIDE 1500 LUMEN 80CRI 3500K 08008378494 1.85 6 270 • • • • • • ERW6A15830 LED MODULE 6" WIDE 1500 LUMEN 80CRI 3500K 08008378494 1.865 6 270 • • • • • • ERW6A15840 LED MODULE		ERM6A20935	LED MODULE 6" MEDIUM 2000 LUMEN 90CRI	080083678068	1.85	6	360				•	
ERM6A30835 LED MODULE 6" MEDIUM 3000 LUMEN 80CRI 3500K 080083729807 2.144 6 360 • • • ERM6A30840 LED MODULE 6" MEDIUM 3000 LUMEN 80CRI 4000K 080083722597 1.25 6 480 •		ERM6A30830	LED MODULE 6" MEDIUM 3000 LUMEN 80CRI	080083729852	1.85	6	360				•	*
4000K 1.25 6 480 ERN6A10840 LED MODULE 6" NARROW 1000 LUMEN 80CRI 080083722587 1.25 6 480 ERW6A10830 LED MODULE 6" WIDE 1000 LUMEN 80CRI 3000K 080083753871 1.8 6 270 • • ERW6A10835 LED MODULE 6" WIDE 1000 LUMEN 80CRI 3500K 080083678457 1.93 6 270 • • ERW6A15827 LED MODULE 6" WIDE 1500 LUMEN 80CRI 2700K 080083678457 1.93 6 270 • • ERW6A15830 LED MODULE 6" WIDE 1500 LUMEN 80CRI 2700K 080083678457 1.352 6 270 • • • ERW6A15840 LED MODULE 6" WIDE 1500 LUMEN 80CRI 3000K 080083678451 1.855 6 270 • • ERW6A15840 LED MODULE 6" WIDE 1500 LUMEN 80CRI 3000K 080083678344 1.855 6 270 • • ERW6A20835 LED MODULE 6" WIDE 2000 LUMEN 80CRI 3000K 080083729841 1.5 6 180 • • ERW6A20840 LED MODULE 6" WIDE 2000 LUMEN 80CRI 4000K 080083729845 2.25 6 180 •		ERM6A30835	LED MODULE 6" MEDIUM 3000 LUMEN 80CRI	080083729807	2.144	6	360		•	•	•	
4000K 4000K ERW6A10830 LED MODULE 6" WIDE 1000 LUMEN 80CRI 3000K 080083753871 1.8 6 270 • </td <td></td> <td>ERM6A30840</td> <td></td> <td>080083753895</td> <td>1.95</td> <td>6</td> <td>360</td> <td></td> <td></td> <td></td> <td>•</td> <td></td>		ERM6A30840		080083753895	1.95	6	360				•	
ERW6A10835 LED MODULE 6" WIDE 1000 LUMEN 80CRI 3500K 080083678488 1.351 6 270 • • • • ERW6A10840 LED MODULE 6" WIDE 1500 LUMEN 80CRI 4000K 080083678457 1.93 6 270 •		ERN6A10840		080083722587	1.25	6	480				•	
ERW6A10840 LED MODULE 6" WIDE 1000 LUMEN 80CRI 4000K 080083678457 1.93 6 270 ERW6A15827 LED MODULE 6" WIDE 1500 LUMEN 80CRI 2700K 080083678459 6 6 270 ERW6A15830 LED MODULE 6" WIDE 1500 LUMEN 80CRI 3000K 080083678455 1.487 6 270 ERW6A15833 LED MODULE 6" WIDE 1500 LUMEN 80CRI 3500K 080083678455 1.52 6 270 ERW6A15840 LED MODULE 6" WIDE 1500 LUMEN 80CRI 4000K 080083765324 1.55 6 270 ERW6A20835 LED MODULE 6" WIDE 1000 LUMEN 80CRI 3500K 080083765324 1.5 6 180 • ERW6A30840 LED MODULE 6" WIDE 2000 LUMEN 80CRI 4000K 080083729845 2.25 6 180 • <td></td> <td>ERW6A10830</td> <td>LED MODULE 6" WIDE 1000 LUMEN 80CRI 3000K</td> <td>080083753871</td> <td>1.8</td> <td>6</td> <td>270</td> <td></td> <td>•</td> <td></td> <td>•</td> <td></td>		ERW6A10830	LED MODULE 6" WIDE 1000 LUMEN 80CRI 3000K	080083753871	1.8	6	270		•		•	
ERW6A15827 LED MODULE 6" WIDE 1500 LUMEN 80CRI 2700K 080083678549 6 6 270 ERW6A15830 LED MODULE 6" WIDE 1500 LUMEN 80CRI 3000K 080083678525 1.487 6 270 ERW6A15835 LED MODULE 6" WIDE 1500 LUMEN 80CRI 3500K 080083678495 1.352 6 270 • • ERW6A15835 LED MODULE 6" WIDE 1500 LUMEN 80CRI 4000K 080083678444 1.865 6 270 • • • ERW6A15935 LED MODULE 6" WIDE 1500 LUMEN 80CRI 4000K 080083678441 1.865 6 270 • <t< td=""><td></td><td>ERW6A10835</td><td>LED MODULE 6" WIDE 1000 LUMEN 80CRI 3500K</td><td>080083678488</td><td>1.351</td><td>6</td><td>270</td><td>1</td><td>•</td><td></td><td>•</td><td>*</td></t<>		ERW6A10835	LED MODULE 6" WIDE 1000 LUMEN 80CRI 3500K	080083678488	1.351	6	270	1	•		•	*
ERW6A15830 LED MODULE 6" WIDE 1500 LUMEN 80CRI 3000K 080083678525 1.487 6 270 ERW6A15835 LED MODULE 6" WIDE 1500 LUMEN 80CRI 3500K 080083678495 1.352 6 270 ERW6A15835 LED MODULE 6" WIDE 1500 LUMEN 80CRI 4000K 080083678495 1.352 6 270 ERW6A15835 LED MODULE 6" WIDE 1500 LUMEN 80CRI 3500K 08008367844 1.865 6 270 ERW6A20835 LED MODULE 6" WIDE 2000 LUMEN 80CRI 3500K 080083765324 1.5 6 270 ERW6A30840 LED MODULE 6" WIDE 2000 LUMEN 80CRI 4000K 080083729821 2.25 6 180 • • LDSQ6A10D010TE 6" SQUARE LED HOUSING, 1000 LUMENS, TRAILING EDGE OR 0-10V DRIVER 08008372396 4.25 1 54 • • LDSQ6A10D010TE 6" SQUARE LED HOUSING, 1000 LUMENS, TRAILING EDGE OR 0-10V DRIVER 080083678396 3.166 6 270 • • * LDSQ6A15D010TE 6" SQUARE 12D HOUSING, 1500 LUMENS, TRAILING EDGE OR 0-10V DRIVER 080083678396 3.166 6 270 • • * ESQ6A10835 LED MODULE 6" SQUARE, 1000 LUMENS, SOUK 0800		ERW6A10840	LED MODULE 6" WIDE 1000 LUMEN 80CRI 4000K	080083678457	1.93	6	270				•	
ERW6A15835 LED MODULE 6" WIDE 1500 LUMEN 80CRI 3500K 080083678495 1.352 6 270 ERW6A15835 LED MODULE 6" WIDE 1500 LUMEN 80CRI 4000K 080083678464 1.865 6 270 ERW6A15935 LED MODULE 6" WIDE 1500 LUMEN 90CRI 3500K 080083765324 1.5 6 270 • ERW6A20835 LED MODULE 6" WIDE 2000 LUMEN 80CRI 3500K 080083765324 1.5 6 180 • ERW6A20840 LED MODULE 6" WIDE 2000 LUMEN 80CRI 3500K 080083729821 2.25 6 180 • • ERW6A30840 LED MODULE 6" WIDE 3000 LUMEN 80CRI 4000K 080083729845 2.25 6 180 • • • LDSQ6A10D010TE 6" SQUARE LED HOUSING, 1000 LUMENS, TRAILING EDGE OR 0-10V DRIVER 080083678280 19 1 20 • • * LDSQ6A10D010TE 6" SQUARE LED HOUSING, 1500 LUMENS, TRAILING EDGE OR 0-10V DRIVER 080083678396 3.166 6 270 • • * ESQ6A10835 LED MODULE 6" SQUARE, 1000 LUMENS, 1500K 080083678396 3.166 6 270 • • * ESQ0AI		ERW6A15827	LED MODULE 6" WIDE 1500 LUMEN 80CRI 2700K	080083678549	6	6	270				•	
ERW6A15840 LED MODULE 6" WIDE 1500 LUMEN 80CRI 4000K 080083678464 1.865 6 270 ERW6A15935 LED MODULE 6" WIDE 1500 LUMEN 90CRI 3500K 080083765324 1.5 6 270 ERW6A20835 LED MODULE 6" WIDE 2000 LUMEN 80CRI 3500K 080083678471 6 6 180 • ERW6A20840 LED MODULE 6" WIDE 2000 LUMEN 80CRI 4000K 080083729821 2.25 6 180 • ERW6A30840 LED MODULE 6" WIDE 3000 LUMEN 80CRI 4000K 080083729845 2.25 6 180 • 6" Square Downlight LDSQ6A10D010TE 6" SQUARE LED HOUSING, 1000 LUMENS, TRAILING EDGE OR 0-10V DRIVER 080083678280 19 1 20 • • LDSQ6A10D010TE 6" SQUARE LED HOUSING, 1500 LUMENS, TRAILING EDGE OR 0-10V DRIVER 080083678396 3.166 6 270 • • ESQ6A10835 LED MODULE 6" SQUARE, 1000 LUMENS, 3500K 080083678396 3.166 6 270 • • BLSQ0LI SQUARE 6" LED DOWNLIGHT REFLECTOR, POLYMER TRIM RING, SPECULAR CLEAR FINISH 080083606719 0.85 1 96 • GLSQ0H SQUARE 6" LED DOWNLIGHT REFLECT		ERW6A15830	LED MODULE 6" WIDE 1500 LUMEN 80CRI 3000K	080083678525	1.487	6	270				•	*
ERW6A15840 LED MODULE 6" WIDE 1500 LUMEN 80CRI 4000K 080083678464 1.865 6 270 ERW6A15935 LED MODULE 6" WIDE 1500 LUMEN 90CRI 3500K 080083765324 1.5 6 270 ERW6A20835 LED MODULE 6" WIDE 2000 LUMEN 80CRI 3500K 080083678471 6 6 180 • ERW6A20840 LED MODULE 6" WIDE 2000 LUMEN 80CRI 4000K 080083729821 2.25 6 180 • ERW6A30840 LED MODULE 6" WIDE 3000 LUMEN 80CRI 4000K 080083729845 2.25 6 180 • 6" Square Downlight LDSQ6A10D010TE 6" SQUARE LED HOUSING, 1000 LUMENS, TRAILING EDGE OR 0-10V DRIVER 080083678280 19 1 20 • • LDSQ6A10D010TE 6" SQUARE LED HOUSING, 1500 LUMENS, TRAILING EDGE OR 0-10V DRIVER 080083678396 3.166 6 270 • • ESQ6A10835 LED MODULE 6" SQUARE, 1000 LUMENS, 3500K 080083678396 3.166 6 270 • • BLSQ0LI SQUARE 6" LED DOWNLIGHT REFLECTOR, POLYMER TRIM RING, SPECULAR CLEAR FINISH 080083606719 0.85 1 96 • GLSQ0H SQUARE 6" LED DOWNLIGHT REFLECT		ERW6A15835	LED MODULE 6" WIDE 1500 LUMEN 80CRI 3500K	080083678495	1.352	6	270				•	
ERW6A15935 LED MODULE 6" WIDE 1500 LUMEN 90CRI 3500K 080083765324 1.5 6 270 ERW6A20835 LED MODULE 6" WIDE 2000 LUMEN 80CRI 3500K 080083765324 1.5 6 180 • ERW6A20840 LED MODULE 6" WIDE 2000 LUMEN 80CRI 4000K 080083729821 2.25 6 180 • ERW6A30840 LED MODULE 6" WIDE 3000 LUMEN 80CRI 4000K 080083729845 2.25 6 180 • 6" Square Downlight - - - - - - - LDSQ6A10D010TE 6" SQUARE LED HOUSING, 1000 LUMENS, TRAILING EDGE OR 0-10V DRIVER 08008372396 4.25 1 54 - + LDSQ6A15D010TE 6" SQUARE LED HOUSING, 1500 LUMENS, TRAILING EDGE OR 0-10V DRIVER 080083678280 19 1 20 • + ESQ6A10835 LED MODULE 6" SQUARE, 1000 LUMEN, 80CRI, 3500K 080083678396 3.166 6 270 • + 6LSQ0LI SQUARE 6" LED DOWNLIGHT REFLECTOR, POLYMER TRIM RING, SPECULAR CLEAR FINISH 080083606719 0.85 1 96 • • 6LSQ0H SQUARE 6" LED DOWNLIGHT REFLECTOR, POLYMER TRIM RING, HAZE		ERW6A15840	LED MODULE 6" WIDE 1500 LUMEN 80CRI 4000K			6	270				•	
ERW6A20835 LED MODULE 6" WIDE 2000 LUMEN 80CRI 3500K 080083678471 6 6 180 • * ERW6A20840 LED MODULE 6" WIDE 2000 LUMEN 80CRI 4000K 080083729821 2.25 6 180 • * ERW6A30840 LED MODULE 6" WIDE 3000 LUMEN 80CRI 4000K 080083729845 2.25 6 180 • * 6" Square Downlight LDSQ6A10D010TE 6" SQUARE LED HOUSING, 1000 LUMENS, TRAILING EDGE OR 0-10V DRIVER 080083722396 4.25 1 54 • * LDSQ6A15D010TE 6" SQUARE LED HOUSING, 1500 LUMENS, TRAILING EDGE OR 0-10V DRIVER 080083678280 19 1 20 • * ESQ6A10835 LED MODULE 6" SQUARE, 1000 LUMENS, 3500K 080083678280 19 1 20 • * 6" Square 6'' SQUARE LED HOUSING, 1500 LUMENS, 3500K 080083678396 3.166 6 270 • * Failling EDGE OR 0-10V DRIVER 080083678396 3.166 6 270 • * ESQ6A10835 LED MODULE 6" SQUARE, 1000 LUMEN, 80CRI, 3500K 080083606719 0.85 1 96 6LSQ0LI SQUARE 6" LED DOWNLIGHT REFLECTOR, POLYMER TRIM RING, SPECULAR CLEAR FINISH 080083606726												
ERW6A20840 LED MODULE 6" WIDE 2000 LUMEN 80CRI 4000K 080083729821 2.25 6 180 • ERW6A30840 LED MODULE 6" WIDE 3000 LUMEN 80CRI 4000K 080083729845 2.25 6 180 • * 6" Square Downlight LDSQ6A10D010TE 6" SQUARE LED HOUSING, 1000 LUMENS, TRAILING EDGE OR 0-10V DRIVER 080083722396 4.25 1 54 • * LDSQ6A15D010TE 6" SQUARE LED HOUSING, 1500 LUMENS, TRAILING EDGE OR 0-10V DRIVER 080083678280 19 1 20 • • * ESQ6A10835 LED MODULE 6" SQUARE, 1000 LUMENS, TRAILING EDGE OR 0-10V DRIVER 080083678280 19 1 20 • * 6LSQ6A10835 LED MODULE 6" SQUARE, 1000 LUMEN, 80CRI, 3500K 080083678396 3.166 6 270 • * 6LSQ0LI SQUARE 6" LED DOWNLIGHT REFLECTOR, POLYMER TRIM RING, SPECULAR CLEAR FINISH 080083606719 0.85 1 96 • • 6LSQ0H SQUARE 6" LED DOWNLIGHT REFLECTOR, POLYMER TRIM RING, HAZE FINISH 080083606726 0.85 1 96 • • 6LSQ1LI SQUARE 6" LED DOWNLIGHT REFLECTOR, SELF 080083635405												+
ERW6A30840 LED MODULE 6" WIDE 3000 LUMEN 80CRI 4000K 080083729845 2.25 6 180 • * 6" Square Downlight LDSQ6A10D010TE 6" SQUARE LED HOUSING, 1000 LUMENS, TRAILING EDGE OR 0-10V DRIVER 080083722396 4.25 1 54 • * LDSQ6A15D010TE 6" SQUARE LED HOUSING, 1000 LUMENS, TRAILING EDGE OR 0-10V DRIVER 080083678280 19 1 20 • * ESQ6A10835 LED MODULE 6" SQUARE, 1000 LUMENS, 1500 LUMEN, 80CRI, 080083678396 3.166 6 270 • * 6LSQ0L1 SQUARE 6" LED DOWNLIGHT REFLECTOR, POLYMER TRIM RING, SPECULAR CLEAR FINISH 6LSQ0H 080083606719 0.85 1 96 • 6LSQ0L1 SQUARE 6" LED DOWNLIGHT REFLECTOR, POLYMER TRIM RING, HAZE FINISH 6LSQ0H 080083606726 0.85 1 96 • 6LSQ1LI SQUARE 6" LED DOWNLIGHT REFLECTOR, POLYMER TRIM RING, HAZE FINISH 6LSQ1H REFLECTOR, SQUARE 6" LED DOWNLIGHT REFLECTOR, SELF 080083606726 0.85 1 96 •											-	
6" Square Downlight LDSQ6A10D010TE 6" SQUARE LED HOUSING, 1000 LUMENS, TRAILING EDGE OR 0-10V DRIVER 080083722396 4.25 1 54 • * LDSQ6A15D010TE 6" SQUARE LED HOUSING, 1500 LUMENS, TRAILING EDGE OR 0-10V DRIVER 080083678280 19 1 20 • * * ESQ6A10835 LED MODULE 6" SQUARE, 1000 LUMEN, 80CRI, 3500K 080083678396 3.166 6 270 • * 6LSQ0LI 6LSQ0H SQUARE 6" LED DOWNLIGHT REFLECTOR, POLYMER TRIM RING, SPECULAR CLEAR FINISH 080083606726 0.85 1 96 • • 6LSQ0H SQUARE 6" LED DOWNLIGHT REFLECTOR, POLYMER TRIM RING, HAZE FINISH 080083606726 0.85 1 96 • • 6LSQ1LI SQUARE 6" LED DOWNLIGHT REFLECTOR, POLYMER TRIM RING, HAZE FINISH 080083606726 0.85 1 96 • •											-	+
LDSQ6A10D010TE 6" SQUARE LED HOUSING, 1000 LUMENS, TRAILING EDGE OR 0-10V DRIVER 080083722396 4.25 1 54 • * LDSQ6A15D010TE 6" SQUARE LED HOUSING, 1500 LUMENS, TRAILING EDGE OR 0-10V DRIVER 080083678280 19 1 20 • * * ESQ6A10835 LED MODULE 6" SQUARE, 1000 LUMEN, 80CRI, 3500K 080083678396 3.166 6 270 • * 6" Square 6LSQ0LI SQUARE 6" LED DOWNLIGHT REFLECTOR, POLYMER TRIM RING, SPECULAR CLEAR FINISH 080083606719 0.85 1 96 • 6LSQ0H SQUARE 6" LED DOWNLIGHT REFLECTOR, POLYMER TRIM RING, HAZE FINISH 080083606726 0.85 1 96 • 6LSQ1LI SQUARE 6" LED DOWNLIGHT REFLECTOR, POLYMER TRIM RING, HAZE FINISH 080083606726 0.85 1 96 •	_			000003729040	2.20	U	100				•	
Image: Constraint of the second se										_		1.8
TRAILING EDGE OR 0-10V DRIVER ESQ6A10835 LED MODULE 6" SQUARE, 1000 LUMEN, 80CRI, 3500K 080083678396 3.166 6 270 • 6" Square GLSQ0LI SQUARE 6" LED DOWNLIGHT REFLECTOR, POLYMER TRIM RING, SPECULAR CLEAR FINISH 080083606719 0.85 1 96 • 6LSQ0H SQUARE 6" LED DOWNLIGHT REFLECTOR, POLYMER TRIM RING, HAZE FINISH 080083606726 0.85 1 96 • 6LSQ1LI SQUARE 6" LED DOWNLIGHT REFLECTOR, POLYMER TRIM RING, HAZE FINISH 080083635405 0.742 1 96 •			TRAILING EDGE OR 0-10V DRIVER								•	*
3500K 6" Square 6LSQ0LI SQUARE 6" LED DOWNLIGHT REFLECTOR, POLYMER TRIM RING, SPECULAR CLEAR FINISH 080083606719 0.85 1 96 • 6LSQ0H SQUARE 6" LED DOWNLIGHT REFLECTOR, POLYMER TRIM RING, HAZE FINISH 080083606726 0.85 1 96 • 6LSQ1LI SQUARE 6" LED DOWNLIGHT REFLECTOR, SELF 080083635405 0.742 1 96 •			TRAILING EDGE OR 0-10V DRIVER					•	•		•	*
6LSQ0LISQUARE 6" LED DOWNLIGHT REFLECTOR, POLYMER TRIM RING, SPECULAR CLEAR FINISH0800836067190.85196•6LSQ0HSQUARE 6" LED DOWNLIGHT REFLECTOR, POLYMER TRIM RING, HAZE FINISH0800836067260.85196•6LSQ1LISQUARE 6" LED DOWNLIGHT REFLECTOR, SELF08008360354050.742196•		ESQ6A10835		080083678396	3.166	6	270				•	
6LSQ0H SQUARE 6" LED DOWNLIGHT REFLECTOR, POLYMER TRIM RING, HAZE FINISH 6LSQ1LI SQUARE 6" LED DOWNLIGHT REFLECTOR, SELF 080083605740 0.742 1 96		6" Square										
POLYMER TRIM RING, HAZE FINISH 6LSQ1LI SQUARE 6" LED DOWNLIGHT REFLECTOR, SELF 080083635405 0.742 1 96		6LSQ0LI		080083606719	0.85	1	96				•	
		6LSQ0H		080083606726	0.85	1	96					
		6LSQ1LI		080083635405	0.742	1	96				•	

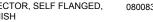


CATALOG NUMBER	DESCRIPTION	UPC CODE	WEIGHT	CASE QTY	PALLE QTY		IL ·	тх	CA	GA
6" Trims										
6LM0H	6" LED MEDIUM BEAM REFLECTOR, POLYMER TRIM RING, HAZE FINISH	080083722242	0.9	1	180	•	•	•	•	•
6LM0LI	6" LED MEDIUM BEAM REFLECTOR, POLYMER TRIM RING, SPECULAR CLEAR FINISH	080083706860	0.863	1	180	•	•	•	•	•
6LM1ELI	6" LED MEDIUM BEAM REFLECTOR, SELF FLANGED, SPECULAR CLEAR FINISH, FOR IEM	080083722228	3	1	180				•	•
6LM1H	6" LED MEDIUM BEAM REFLECTOR, SELF FLANGED, HAZE FINISH	080083598953	0.77	1	180	•	•	•	•	•
6LM1HWF	6" LED MEDIUM BEAM REFLECTOR, SELF FLANGED PAINTED WHITE, HAZE FINISH	080083722822	1	1	144	•	•	•	•	•
6LM1LI	6" LED MEDIUM BEAM REFLECTOR, SELF FLANGED, SPECULAR CLEAR FINISH	080083598946	0.447	1	180	•	•	•	•	•
6LM1LIWF	6" LED MEDIUM BEAM REFLECTOR, SELF FLANGED PAINTED WHITE, SPECULAR CLEAR FINISH	080083722815	1.039	1	180	•	•	•	•	•
6LM111H	6" LED MEDIUM WALL WASH REFLECTOR, SELF FLANGED, HAZE FINISH	080083722235	1	1	180		•			•
6LM111LI	6" LED MEDIUM WALL WASH REFLECTOR, SELF FLANGED, SPECULAR CLEAR FINISH	080083630073	0.592	1	180			•	•	•
6LM111HWF	6" LED MEDIUM WALL WASH REFLECTOR, SELF FLANGED PAINTED WHITE, HAZE FINISH	080083722785	0.9	1	180	•			•	•
6LM111LIWF	6" LED MEDIUM WALL WASH REFLECTOR, SELF FLANGED PAINTED WHITE, SPECULAR CLEAR FINISH	080083722839	1	1	180	•				•
6LW0H	6" LED WIDE BEAM REFLECTOR, POLYMER TRIM RING, HAZE FINISH	080083599066	0.854	1	180	•	•	•	•	•
6LW0LI	6" LED WIDE BEAM REFLECTOR, POLYMER TRIM RING, SPECULAR CLEAR FINISH	080083599301	0.911	1	180	•	•	•	•	•
6LW1H	6" LED WIDE BEAM REFLECTOR, SELF FLANGED, HAZE FINISH	080083613212	0.743	1	180	•	•	•	•	•
6LW1LI	6" LED WIDE BEAM REFLECTOR, SELF FLANGED, SPECULAR CLEAR FINISH	080083601011	0.793	1	180	•	•	•	•	•
6LW1LIWF	6" LED WIDE BEAM REFLECTOR, SELF FLANGED PAINTED WHITE, SPECULAR CLEAR FINISH	080083601677	1	1	180	•	•	•	•	•
6LW111LI	6" LED WIDE WALL WASH REFLECTOR, SELF FLANGED, SPECULAR CLEAR FINISH	080083630080	1	1	180				•	•
LGSKT6IP66	6" IP66 GASKET KIT FOR LED	080083722198	0.13	12	448		•	•	•	•
6LM1WWF	6" LED MEDIUM BEAM REFLECTOR, SELF FLANGED, PAINTED WHITE FINISH	080083722778	1	1	180	•			•	•
6LN0LI	6" LED NARROW BEAM REFLECTOR, POLYMER TRIM RING, SPECULAR CLEAR FINISH	080083722204	0.75	1	180				•	•
6LW1HWF	6" LED WIDE BEAM REFLECTOR, SELF FLANGED PAINTED WHITE, HAZE FINISH	080083698776	1	1	180	•	•	•	•	•
6LW1WHH	6" LED WIDE BEAM REFLECTOR, SELF FLANGED PAINTED WHITE, WHEAT HAZE FINISH	080083722846	0.9	1	180					•
8" Trims										
8LM0LI	8" LED MEDIUM BEAM REFLECTOR, POLYMER TRIM RING, SPECULAR CLEAR FINISH	080083694808	1.253	1	80	•	•	•	•	•
8LM1LI	8" LED MEDIUM BEAM REFLECTOR, SELF FLANGED, SPECULAR CLEAR FINISH	080083694815	1.5	1	80		•			•
8LW0LI	8" LED WIDE BEAM REFLECTOR, POLYMER TRIM RING, SPECULAR CLEAR FINISH	080083694839	1.2	1	80		•	•	•	•
8LW1LI	8" LED WIDE BEAM REFLECTOR, SELF FLANGED, SPECULAR CLEAR FINISH	080083694846	1.2	1	80					•
8" Power Modules										
ER8A50830	LED MODULE 8" 5000 LUMEN 80CRI 3000K	080083696307	3	6	144				1	•
ER8A50835	LED MODULE 8" 5000 LUMEN 80CRI 3500K	080083696314	2.722	6	144	•				•
ER8A50840	LED MODULE 8" 5000 LUMEN 80CRI 4000K	080083696321	1.741	6	144					
ER8A50930	LED MODULE 8" 5000 LUMEN 90CRI 3000K	080083696338	3	6	144					





	~		•			
	CATALOG NUMBER	DESCRIPTION	UPC CODE	WEIGHT		PALLET QTY NJ IL TX CA GA
	Adjustable Trims and	Accessories				
	4LA1LI	4" ADJUSTABLE CUT REFLECTOR SPECULAR CLEAR FINISH	080083753727	0.8	4	504 • ★
	4LFC1LI	4" DOWNLIGHT REFLECTOR SPECULAR CLEAR FINISH	080083765300	0.9	4	504 • *
	4LLWW1LI	4" LENSED WALL WASH REFLECTOR SPECULAR CLEAR FINISH	080083753710	0.9	4	504 • *
	6LA1LI	6" ADJUSTABLE CUT REFLECTOR SPECULAR CLEAR FINISH	080083753703	0.9	1	360 • *
	6LFC1LI	6" DOWNLIGHT REFLECTOR SPECULAR CLEAR FINISH	080083753680	0.9	1	360 • *
	6LLWW1LI	6" LENSED WALL WASH REFLECTOR SPECULAR CLEAR FINISH	080083753697	0.9	1	360 • *
	LAR15SP	BEAM FORMING SPOT REFLECTOR 15 FOR 4" ADJUSTABLE	080083736362	0.2	12	768 • *
	LAR25NF	BEAM FORMING NARROW FLOOD REFLECTOR 25 FOR 4" ADJUSTABLE	080083736386	0.2	12	768 • *
	LAR35FL	BEAM FORMING FLOOD REFLECTOR 35□ FOR ADJUSTABLE	080083736409	0.2	12	960 • *
	LARH20SP	BEAM FORMING SPOT REFLECTOR 20 GOR 4" ADJUSTABLE	080083745388	0.2	12	768
	LARH30NF	BEAM FORMING NARROW FLOOD REFLECTOR 30 FOR 6" ADJUSTABLE	080083745401	0.2	12	768
	LARH40FL	BEAM FORMING FLOOD REFLECTOR 40 G FOR 6" ADJUSTABLE	080083745364	0.2	12	768
	LARL15SP	BEAM FORMING SPOT REFLECTOR 15 GR 6" ADJUSTABLE	080083736423	0.2	12	8064 • *
	LARL20NF	BEAM FORMING NARROW FLOOD REFLECTOR 20□ FOR 6" ADJUSTABLE	080083736447	0.2	12	768
Surface Mou	int					
	Cylinders					
	AC120MB	AIRCRAFT CABLE FOR CYLINDERS 120" BLACK CANOPY	080083753758	1.53	1	216 •
	AC48P	AIRCRAFT CABLE FOR CYLINDERS 48" WHITE CANOPY	080083753802	1.53	1	216 •
	LSR6A15D010TEMB	6" ROUND CYLINDER, 1500 LUMEN, TRAILING EDGE OR 0-10V DRIVER, BLACK	080083753796	4.4	1	32 •
	LSR6A15D010TEP	6" ROUND CYLINDER, 1500 LUMEN, TRAILING EDGE OR 0-10V DRIVER, WHITE	080083753789	1.421	1	32 •
	LSR6A20D010TEMB	6" ROUND CYLINDER, 2000 LUMEN, TRAILING EDGE OR 0-10V DRIVER, BLACK	080083753772	1.47	1	32 •
	LSR6A20D010TEP	6" ROUND CYLINDER, 2000 LUMEN, TRAILING EDGE OR 0-10V DRIVER, WHITE	080083753765	1.976	1	32 •
	P836MB	PENDANT KIT FOR CYLINDERS 36" BLACK	080083753635	2.8	1	42 • •
A- 1	P836P	PENDANT KIT FOR CYLINDERS 36" WHITE	080083753741	2.8	1	42 •
CFL						
Recessed						
	4" Vertical Downlight					
日前-马	C4018E	VERTICAL 4" 18W CFL HOUSING, 120-277V ELECTRONIC BALLAST	080083553679	2.827	1	80 • • *
	C4026E	VERTICAL 4" 26W CFL HOUSING, 120-277V ELECTRONIC BALLAST	080083558643	3.408	1	80 • • • • • *
	4" Trims					
	4050LI	VERTICAL 4" CFL WIDE BEAM REFLECTOR, POLYMER TRIM, SPECULAR CLEAR FINISH	662400313366	0.527	1	216 • • *
	4051LI	VERTICAL 4" CFL WIDE BEAM REFLECTOR, SELF FLANGED, SPECULAR CLEAR FINISH	662400313397	0.609	1	216 • • *
	4" SQ Trims					
	4CSQ1LI	SQUARE 4" CFL REFLECTOR, SELF FLANGED, SPECULAR CLEAR FINISH	080083610082	0.288	1	96





🖈 Indicates ARRA Eligible Product 🛛 🕼 Indicates EISA Compliant Pulse Start Products 🛛 🐠 Indicates Off the Shelf Product

	CATALOG NUMBER	DESCRIPTION	UPC CODE	WEIGHT	CASE QTY		T NJ	IL	тх	CA	GA	
	6" Lens Wall Wash											
	CLWW6132E	6" LENSED WALL WASH 26/32W, 120-277V ELECTRONIC BALLAST	080083722662	6	1	54	•	•			•	*
100	6" Vertical Downlight											
	CD6018E	VERTICAL 6" 18W CFL HOUSING, 120-277V ELECTRONIC BALLAST	080083660896	2.324	1	80					•	*
11-3	CD6042D26/32	VERTICAL 6" 26/32W CFL HOUSING, LUTRON DIMMING	080083660902	2.986	1	80			•		•	*
	CD6042E	VERTICAL 6" 26/32/42W CFL HOUSING, 120-277V ELECTRONIC BALLAST	080083660919	4.69	1	45	•	•	•	•	•	*
	CD6042ECP	VERTICAL 6" 26/32/42W CHICAGO PLENUM CFL HOUSING, 120-277V ELECTRONIC BALLAST	080083660926	5.3	1	80		•				*
	CD6042EEM	VERTICAL 6" 26/32/42W CFL HOUSING WITH EMERGENCY MODULE, 120-277V ELECTRONIC BALLAST,	080083660933	4.55	1	80	•		•	•	•	*
	CD6042EIEM	VERTICAL 6" 26/32/42W CFL HOUSING WITH INTEGRAL EMERGENCY MODULE, 120-277V ELECTRONIC BALLAST,	080083660940	2.511	1	80			•	•	•	*
	CD60423E	VERTICAL 6" 26/32/42W CFL HOUSING, 347V ELECTRONIC BALLAST	080083661022	5.3	1	54						*
	CD6042D42MARKVII	VERTICAL 6" 42W MARKVII BALLAST	080083695188	2	1	60				•		*
	CD6042EDR32	VERTICAL 6" 32W DERATED HOUSING	080083695195	4.6	1	80			•	•		*
	CD60421DMARKX	VERTICAL 6" 26/32/42W MARKX BALLAST 120V	080083695201	4.5	1	80					•	*
	CD60422DMARKX	VERTICAL 6" 26/32/42W MARKX BALLAST 277V	080083695218	4.3	1	80					•	*
100	6" Horizontal Downlig	ht										
1. 19	CD6126E	HORIZONTAL 6" 26W CFL HOUSING, 120-277V ELECTRONIC BALLAST	080083660957	4.7	1	80	•	•			•	*
And	CD6142E	HORIZONTAL 6" 26/32/42W CFL HOUSING, 120- 277V ELECTRONIC BALLAST	080083660971	4.056	1	45	•	•	•	•	•	*
	CD6142ECP	HORIZONTAL 6" 26/32/42W CHICAGO PLENUM CFL HOUSING, 120-277V ELECTRONIC BALLAST	080083660988	5.2	1	63		•				*
	CD61423E	HORIZONTAL 6" 26/32/42W CFL HOUSING, 347V ELECTRONIC BALLAST	080083661039	4.6	1	54					•	*
	CD6213E	HORIZONTAL 6" 2-13W CFL HOUSING, 120-277V ELECTRONIC BALLAST	080083660995	4.5	1	63					•	*
	CD6218E	HORIZONTAL 6" 2-18W CFL HOUSING, 120-277V ELECTRONIC BALLAST	080083661008	2.65	1	63					•	*
	CD6226E	HORIZONTAL 6" 2-26W CFL HOUSING, 120-277V ELECTRONIC BALLAST	080083661015	3.181	1	45		•		•	•	*
	CD6126D	HORIZONTAL 6" 26W LUTRON BALLAST	080083722761	9.17	1	80	•				•	*
	CD6142EDR32	HORIZONTAL 6" 32W DERATED HOUSING	080083722679	4.75	1	63					•	
	CD6142EEM	HORIZONTAL 6" 23/32/42W HOUSING WITH EMERGENCY BACKUP	080083722693	11.1	1	30	٠				•	
	CD6142EIEM	HORIZONTAL 6" 23/32/42W HOUSING WITH INTEGRAL EMERGENCY BACKUP	080083722686	11.1	1	30					•	
	6" SQ Trims											
	6CSQ1LI	REFLECTOR 6" COMPACT FLUORESCENT SQUARE SELF FLANGED SPECULAR CLEAR FINISH	080083610051	1.43	1	96					•	*
	6CSQ1LIWF	REFLECTOR 6" COMPACT FLUORESCENT SQUARE SELF FLANGED PAINTED WHITE SPECULAR CLEAR FINISH	080083765362	0.85	1	96			•		•	*



	CATALOG NUMBER	DESCRIPTION	UPC CODE	WEIGHT	CASE I QTY	PALLET QTY NJ IL TX CA GA
	6" Trims					
	6CV142M0LI	VERTICAL 6" CFL MEDIUM BEAM REFLECTOR, POLYMER TRIM RING, SPECULAR CLEAR FINISH	080083660773	0.639	1	100 • • • • • *
	6CV142M1H	VERTICAL 6" CFL MEDIUM BEAM REFLECTOR, SELF FLANGED, HAZE FINISH	080083660780	0.833	1	100 • • *
	6CV142M1LI	VERTICAL 6" CFL MEDIUM BEAM REFLECTOR, SELF FLANGED, SPECULAR CLEAR FINISH	080083660797	0.761	1	100 • • • • ★
	6CV142M1LIWF	VERTICAL 6" CFL MEDIUM BEAM REFLECTOR, SELF FLANGED PAINTED WHITE, SPECULAR CLEAR FINISH	080083660803	0.939	1	100 • • • • • *
	6CWWV1420LI	VERTICAL 6" CFL WALL WASH REFLECTOR, POLYMER TRIM RING, SPECULAR CLEAR FINISH	080083660810	0.868	1	100 •
	6CWWV1421LI	VERTICAL 6" CFL WALL WASH REFLECTOR, SELF FLANGED, SPECULAR CLEAR FINISH	080083660827	0.511	1	100
	6CV142W1H	VERTICAL 6" CFL WIDE BEAM REFLECTOR, SELF FLANGED, HAZE FINISH	080083660834	0.653	1	100
	6CLV142M1LI1	VERTICAL 6" CFL ACRYLIC PRISMATIC MEDIUM BEAM LENS REFLECTOR, SELF FLANGED, SPECULAR CLEAR FINISH	080083660841	0.8	1	100
	6CLH1420LI1	HORIZONTAL 6" CFL PRISMATIC LENSED REFLECTOR, POLYMER TRIM, SPECULAR CLEAR FINISH	080083660858	1.539	1	100
	6CLH1421LI1	HORIZONTAL 6" CFL PRISMATIC LENSED REFLECTOR, SELF FLANGED TRIM, SPECULAR CLEAR FINISH	080083660865	1.219	1	100 • • • *
	6CV142W0LI	VERTICAL 6" CFL WIDE BEAM REFLECTOR, POLYMER TRIM RING, SPECULAR CLEAR FINISH	080083660872	0.531	1	100 • • • • *
	6CV142W1LI	VERTICAL 6" CFL WIDE BEAM REFLECTOR, SELF FLANGED, SPECULAR CLEAR FINISH	080083660889	1.031	1	100 • • • • *
	6CH1420LI	HORIZTONAL 6" CFL REFLECTOR, POLYMER TRIM RING, SPECULAR CLEAR FINISH, 1 LAMP	080083661046	1.188	1	100 • • • • *
	6CH1421H	HORIZTONAL 6" CFL REFLECTOR, SELF FLANGED, HAZE FINISH	080083661053	0.815	1	100 • • • • *
	6CH1421LI	HORIZTONAL 6" CFL REFLECTOR, SELF FLANGED, SPECULAR CLEAR FINISH	080083661060	0.679	1	100 • • • • • *
	6CH2260LI	HORIZTONAL 6" CFL REFLECTOR, POLYMER TRIM RING, SPECULAR CLEAR FINISH, 2 LAMP	080083661077	0.748	1	100 • • • •
	6CH2261H	HORIZTONAL 6" CFL REFLECTOR,, SELF FLANGED PAINTED WHITE, HAZE FINISH	080083661084	1.1	1	100 *
	6CH2261LI	HORIZTONAL 6" CFL REFLECTOR, SELF FLANGED, SPECULAR CLEAR FINISH, 2 LAMP	080083661091	1.1	1	100 • • • • *
	6CH1421HWF	HORIZTONAL 6" CFL REFLECTOR, SELF FLANGED PAINTED WHITE, HAZE FINISH	080083661107	1.1	1	100 • *
	6CH1421LIWF	HORIZTONAL 6" CFL REFLECTOR, SELF FLANGED PAINTED WHITE, SPECULAR CLEAR FINISH	080083661114	1.1	1	100 • • • • *
	6CV142W1LIWF	VERTICAL 6" CFL WIDE BEAM REFLECTOR, SELF FLANGED PAINTED WHITE, SPECULAR CLEAR FINISH	080083722730	1.2	1	100
	6CV142M1HWF	VERTICAL 6" CFL MEDIUM BEAM REFLECTOR, SELF FLANGED PAINTED WHITE, HAZE FINISH	080083722747	1.2	1	100
1.000	7" Vertical Downlight					
	C7042E	VERTICAL 7" 26/32/42W CFL HOUSING, 120-277V ELECTRONIC BALLAST	662400616023	4.402	1	36 • • • • *
	7" Horizontal Downligh	nt				
	C7218E	HORIZONTAL 7" 2-18W CFL HOUSING, 120-277V ELECTRONIC BALLAST	662400613152	5.4	1	54 • *
	C7226E	HORIZONTAL 7" 2-26W CFL HOUSING, 120-277V ELECTRONIC BALLAST	662400005209	3.129	1	54 • • *
	7" Horizontal Downligh	nt - C7142. C7242				
11	C7142E	HORIZONTAL 7" 26/32/42W CFL HOUSING, 120- 277V ELECTRONIC BALLAST	662400616054	3.366	1	36 • • • *

🖈 Indicates ARRA Eligible Product 🛛 🕼 Indicates EISA Compliant Pulse Start Products 🛛 🐠 Indicates Off the Shelf Product

THE R

	CATALOG NUMBER	DESCRIPTION	UPC CODE	WEIGHT		PALLET QTY NJ IL TX CA GA
	7" Trims					
	7050LI	VERTICAL 7" CFL WIDE BEAM REFLECTOR, POLYMER TRIM RING, SPECULAR CLEAR FINISH	662400313847	1.1	1	100 • • *
	7150LI	HORIZONTAL 7" CFL DOWNLIGHT REFLECTOR, POLYMER TRIM, SPECULAR CLEAR FINISH	662400313946	1.154	1	100
	7151LI	HORIZONTAL 7" CFL DOWNLIGHT REFLECTOR, SELF FLANGED, SPECULAR CLEAR FINISH	662400313977	0.846	1	100 • • • *
	7181LI1	HORIZONTAL 7" CFL PRISMATIC LENS REFLECTOR, SELF FLANGED, SPECULAR CLEAR FINISH	662400313991	2	1	100
	8" Horizontal L	Downlight				
	C8242E	HORIZONTAL 8" 2-26/32/42W CFL HOUSING, 120- 277V ELECTRONIC BALLAST	080083558650	4.131	1	24 • • • • • *
	8" Trims					
	8351LI	HORIZONTAL 8" CFL DOWNLIGHT REFLECTOR, SELF FLANGED, SPECULAR CLEAR FINISH	623961545566	1.268	1	80 • • • *
	8351LIWF	HORIZONTAL 8" CFL DOWNLIGHT REFLECTOR, SELF FLANGED PAINTED WHITE, SPECULAR CLEAR FINISH	080083722914	1.2	1	80 *
CFL Access	ories					
	Accessories					
	C836P	PENDANT KIT, CFL, 36", WHITE	662400602187	3.618	4	300

Incandescent

Recessed

	3" Adjustable					
	HA3MR	ADJUSTABLE 3.5" LOW VOLTAGE MR16 HOUSING	G 662400648857	9.9	2	72 • • • *
	HA3MRDR37	ADJUSTABLE 3.5" LOW VOLTAGE MR16 HOUSING 37W DERATED LABEL	G, 622696245604	9.475	2	72 • *
	HA3MRDR50	ADJUSTABLE 3.5" LOW VOLTAGE MR16 HOUSING 50W DERATED LABEL	G, 622696245598	9.225	2	72 • *
-	6" Downlight					
	HD6	VERTICAL 6" INCANDESCENT HOUSING	662400619024	4.05	1	72 • • • • *
andescer	nt Accessories					
	H836P	PENDANT KIT, 36", INCANDESCENT, WHITE	662400133681	1.879	1	50 • *
	and Incandesc	cent Accessories				
	Accessories					

Accessories											
HB26	BAR HANGER, C-CHANNEL 26" LONG	662400136187	1.3	20	720	•	٠	٠	٠	•	
RMB22	22" LONG WOOD JOIST MOUNTING BARS	662401000821	1.141	4	756				٠	٠	*
DT7DISC	7" FROSTED DISC FOR USE ON 7" CFL, INCANDESCENT AND HID DOWNLIGHTS	662400680512	3.4	1	84					•	*
TRMC6P	6-3/8" WHITE METAL TRIM RING	080083692866	0.1	1	175			٠	٠	٠	
FL Accessories Frosted Disc											
DTC6DISC	6" FROSTED DISC DECORATIVE TRIM RING FO -3/8" CFL	R 6 080083661121	2.45	1	72					٠	
★ Indica	es ARRA Eligible Product 🛛 🕼 Indicates EISA Compliant Pulse Start Products	s 🐠 Indicates Off the Sh	elf Product								

Please reference the Cooper Lighting Stock Guide Terms and Conditions page. Pictures are a representation of product categories and may not illustrate the exact skus listed. Product information is subject to change without notice. Consult factory representative for additional information and inventory details. Visit www.cooperlighting.com for more product information.

CATALOG		CASE PALLET
NUMBER	DESCRIPTION	UPC CODE WEIGHT QTY QTY NJ IL TX CA GA

Iris

Iris Platform

	3" IC Rated LED					
T	P3LED09827E	3" IC LED HOUSING, 900LM, 80CRI, 2700K	080083729647	13.85	1	20
	P3LED09830E	3" IC LED HOUSING, 900LM, 80CRI, 2700K	080083694662	14.2	1	20 •
- <u> </u>	P3LED09927E	3" IC LED HOUSING, 900LM, 90CRI, 2700K	080083729654	14.1	1	
	P3LED09930E	3" IC LED HOUSING, 900LM, 90CRI, 2300K	080083729760	0.12	1	24
	3" Non-IC LED					
1	PN3LED12830E	3" NON-IC LED HOUSING, 1200LM, 80CRI, 3000K	080083729777	15.4	1	16
-						
2						
	3" IC Rated Low Volta	70				
4	P3MR	3" IC RATED LOW VOLTAGE HOUSING	662400609674	10.35	1	48 • • • • • *
	F3MR	3 IC RATED LOW VOLTAGE HOUSING	002400009074	10.55	'	48 • • • • • • *
	3" Non-IC Low Voltage					
-	PN3MR	3" NON-IC LOW VOLTAGE HOUSING	662400609667	5.794	1	126 • • • • • *
101						
N N						
	3" Non-IC Low Voltage	e Remodel				
	RPN3MR	3" NON-IC LOW VOLTAGE REMODEL HOUSING	623961149153	4 685	1	140 • • • • •
		50W	020001140100	4.000		
	4" Square IC Rated					
	P408ICAT	4" IC RATED MODULAR HOUSING	623961387203	6.475	2	40 • •
	P4MRICAT	4" SQUARE IC MR16 HOUSING	623961542787	8.9	2	40
	4" Square Non-IC					
4	P406TAT	4" SQUARE NON-IC MODULAR HOUSING	623961082795	8.9	2	48 • • • •
	P4MRTAT	4" SQUARE NON-IC MR16 HOUSING	623961542770	8.9	2	64
and the second s			023901342110	0.5	2	
-1						
	5" IC Rated					
	P5	5" IC RATED MODULAR HOUSING	662400611356	5.585	1	48 • • • • •
2						
	5" Non-IC					
	PN5	5" NON-IC MODULAR HOUSING	622697326531	3 0/3	1	75
	UIIU		02209/ 02003	5.945	1	
~						



A4MR	W Voltage - MA4MR 4" SQUARE ADJUSTABLE MR16 LOW VOLTAGE MODULE W Voltage - MV4MR 4" SQUARE VERTICAL MR16 LOW VOLTAGE MODULE S" AND 7" LINE VOLTAGE A AND PAR LAMP DOWNLIGHT MODULE 5" PAR30 ADJUSTABLE LINE VOLTAGE MODULE	623961379352 623961677809 662400615415	5.35 1.2 0.34	12	144 • • 400 • • 1920 • • •
A4MR " Square MR16 Lov V4MR " and 7" Line Volta 120 " Line Voltage	4" SQUARE ADJUSTABLE MR16 LOW VOLTAGE MODULE W Voltage - MV4MR 4" SQUARE VERTICAL MR16 LOW VOLTAGE MODULE age Downlight 5" AND 7" LINE VOLTAGE A AND PAR LAMP DOWNLIGHT MODULE	623961677809	1.2	1	400
" Square MR16 Lov V4MR " and 7" Line Volta 120 " Line Voltage	MODULE w Voltage - MV4MR 4" SQUARE VERTICAL MR16 LOW VOLTAGE MODULE age Downlight 5" AND 7" LINE VOLTAGE A AND PAR LAMP DOWNLIGHT MODULE	623961677809	1.2	1	400
V4MR " and 7" Line Volta 120 " Line Voltage	4" SQUARE VERTICAL MR16 LOW VOLTAGE MODULE age Downlight 5" AND 7" LINE VOLTAGE A AND PAR LAMP DOWNLIGHT MODULE				
" and 7" Line Volta ¹²⁰ " Line Voltage	MODULE age Downlight 5" AND 7" LINE VOLTAGE A AND PAR LAMP DOWNLIGHT MODULE				
120 " Line Voltage	5" AND 7" LINE VOLTAGE A AND PAR LAMP DOWNLIGHT MODULE	662400615415	0.34	16	1920 • • • • • • *
" Line Voltage	DOWNLIGHT MODULE	662400615415	0.34	16	1920 • • • • • • *
-					
5P30	5" PAR30 AD IUSTABLE LINE VOLTAGE MODULE				
		662400615422	1.016	6	288
ement					
" Adjustable Accer	nt				
BAAC	3" ADJUSTABLE ACCENT, CLEAR REFLECTOR	662400684831	0.521	6	480
BAAH	3" ADJUSTABLE ACCENT, HAZE REFLECTOR	080083666737	0.501	6	480 • • • • •
BAAMW	3" ADJUSTABLE ACCENT, MATTE WHITE REFLECTOR	080083729579	0.53	6	432 • • •
BOVAL	3" OVAL PINHOLE	662400685920	0.5	6	480
3SLOTH	3" ADJUSTABLE ACCENT SLOT, HAZE REFLECTOR	080083729623	0.5	6	480 • • •
" Downlight Pinhol	le				
		662400635116	0 814	6	8
3A 3A 3A 3C	AC AH AMW SVAL SLOTH Downlight Pinho	AC 3" ADJUSTABLE ACCENT, CLEAR REFLECTOR AH 3" ADJUSTABLE ACCENT, HAZE REFLECTOR AMW 3" ADJUSTABLE ACCENT, MATTE WHITE REFLECTOR OVAL 3" OVAL PINHOLE SLOTH 3" ADJUSTABLE ACCENT SLOT, HAZE REFLECTOR Downlight Pinhole	AC3" ADJUSTABLE ACCENT, CLEAR REFLECTOR662400684831AH3" ADJUSTABLE ACCENT, HAZE REFLECTOR080083666737AMW3" ADJUSTABLE ACCENT, MATTE WHITE080083729579REFLECTOR0VAL3" OVAL PINHOLE662400685920SLOTH3" ADJUSTABLE ACCENT SLOT, HAZE080083729623REFLECTOR80083729623REFLECTOR	AC 3" ADJUSTABLE ACCENT, CLEAR REFLECTOR 662400684831 0.521 AH 3" ADJUSTABLE ACCENT, HAZE REFLECTOR 080083666737 0.501 AMW 3" ADJUSTABLE ACCENT, HAZE REFLECTOR 080083729579 0.53 AMW 3" OVAL PINHOLE 662400685920 0.5 SLOTH 3" ADJUSTABLE ACCENT SLOT, HAZE 080083729623 0.5	AC 3" ADJUSTABLE ACCENT, CLEAR REFLECTOR 662400684831 0.521 6 AH 3" ADJUSTABLE ACCENT, HAZE REFLECTOR 080083666737 0.501 6 AMW 3" ADJUSTABLE ACCENT, MAZE REFLECTOR 080083729579 0.53 6 AMW 3" OVAL PINHOLE 662400685920 0.5 6 SLOTH 3" ADJUSTABLE ACCENT SLOT, HAZE 080083729623 0.5 6 Downlight Pinhole FLECTOR 050083729623 0.5 6

_							
	3" Lensed Wall Wash						
	E3LWWH	3" LENSED WALL WASH, HAZE REFLECTOR	080083729593	0.85	6	432 •	



Please reference the Cooper Lighting Stock Guide Terms and Conditions page. Pictures are a representation of product categories and may not illustrate the exact skus listed. Product information is subject to change without notice. Consult factory representative for additional information and inventory details. Visit www.cooperlighting.com for more product information.

	CATALOG NUMBER	DESCRIPTION	UPC CODE	WEIGHT		PALLET QTY NJ IL TX CA GA
	3" MR16 Downlight					
	E3MRC	3" MR16 DOWNLIGHT, CLEAR REFLECTOR	662400685357	0.557	6	432 • • •
	E3MRH	3" MR16 DOWNLIGHT, HAZE REFLECTOR	662400685364		20	800 •
	E3MRWB E3MRMW	3" MR16 DOWNLIGHT, WHITE BAFFLE	662400685777	0.503 0.4	6 6	480 • *
		3" MR16 DOWNLIGHT, MATTE WHITE REFLECTOR	060063729010	0.4	0	240 • • • •
	3" Pinhole					
	E3PIN E3PINLARGE	3" PINHOLE	662400684183 662400684275	0.719 0.6	6 6	480 • • • * 480 • • • *
	ESPINLARGE	3" PINHOLE LARGE	002400004275	0.0	0	400
	3" Super Adjustable					
	E3SA	3" SUPER ADJUSTABLE	623961149191	1.389	6	252
	4" Lensed Shower Dov	vnlight				
	E4DLSRHSF	4" LENSED SHOWER DOWNLIGHT, HAZE REFLECTOR, SELF FLANGED	623961359590	1.2	6	300 • ★
		NET LEGTON, SELFTERNOLD				
	All Causers Addingto L	1.000mt				
	4" Square Adjustable A E4AAH	4CCENT 4" SQUARE ADJUSTABLE ACCENT, HAZE	623961366369	1	36	288
		REFLECTOR	020001000000	1	50	200
	E4AAHSF	4" SQUARE ADJUSTABLE ACCENT, HAZE REFLECTOR, SELF FLANGED	623961366376	1	36	288
	4" Square Downlight					
	E4DLH	4" SQUARE DOWNLIGHT, HAZE REFLECTOR, LED	623961366321	1	36	288
	E4DLHSF	4" SQUARE DOWNLIGHT, HAZE REFLECTOR, SELF FLANGED	623961366338	1	6	360 • ★
	4" Square Pinhole E4PIN		600061066444	0.661	26	200
	E4PIN E4PINRL	4" SQUARE PINHOLE, WHITE 4" SQUARE PINHOLE, WHITE, RIMLESS	623961366444 623961366451	0.661 1	36 6	288 420
			020001000101	•	Ŭ	
	4" Square Regressed I	Pinhole				
	E4RPIN	4" SQUARE REGRESSED PINHOLE, WHITE	623961366482	0.866	6	420
	E4RPINRL	4" SQUARE REGRESSED PINHOLE, WHITE,	623961366499	0.525	6	420 • •
		RIMLESS				
	4" Square Regressed S					
	E4RPINSR	4" SQUARE REGRESSED SHOWER PINHOLE, WHITE SHOWER	623961366505	1	6	420
	4" Square Shower Pinl	hole				
	E4PINSR	4" SQUARE SHOWER PINHOLE, WHITE	623961366468	1	6	420
	E4PINSRRL	4" SQUARE SHOWER PINHOLE, WHITE, RIMLESS	080083521746	0.85	36	288
100	4" Parabolic Lower Sh	ielding Reflector				
	E4MRH	4" SQUARE DOWNLIGHT, HAZE REFLECTOR	623961520594	0.31	6	240



	~		•			
	CATALOG NUMBER	DESCRIPTION	UPC CODE	WEIGHT		PALLET QTY NJ IL TX CA GA
	5" Adjustable Accent E5AAH	5" ADJUSTABLE ACCENT, HAZE REFLECTOR	662400624271	0.98	6	360 • *
	5" A Lamp Downlight	and Wall Wash				
	E5A19H	5" A LAMP DOWNLIGHT, HAZE REFLECTOR	662400615934	0.681	6	144
	5" PAR30 Downlight					
	E5P30H E5P30WB	5" PAR30 DOWNLIGHT, HAZE REFLECTOR 5" PAR30 DOWNLIGHT, WHITE BAFFLE	662400615996 662400673149	1.37 1.05	6 6	144 144 • *
ris Compor	ients & Accessories					
	Lenses LHEX LSPD	2IN HEX CELL LOUVER 2" SPREAD LENS	662400614845 662400614715	0.041 0.114	50 50	6000 5000
	<i>Mount Collars</i> FMC3	3" FLUSH MOUNT COLLAR	622696870677	0.448	6	600 • • • • *
	LC16KIT	RETROFIT LAMP CAPSULE KIT FOR PN3MR	623961078651	0.17	36	432
	RA4X4	4" SQUARE RIMLESS ADAPTER	080083603169	0.938	12	240 • •
	RA6X6	6" SQUARE RIMLESS ADAPTER	080083594795	0.43	12	216
	RG50FL40	50MM GLASS LED REFLECTOR, 40 DEGREE	080083615261	0.14	10	5400 • • • •
	RG50MH	50MM LED REFLECTOR MEDIA HOLDER	080083617623	0.79	1	1540 • • *
	RG50NFL25	50MM GLASS LED REFLECTOR, 25 DEGREE	080083615278	0.12	10	6240
	RG50NSP10	50MM GLASS LED REFLECTOR, 10 DEGREE	080083615285	0.12	10	6240
	RG50SP15	50MM GLASS LED REFLECTOR, 15 DEGREE	080083628742	0.153	1	10



🖈 Indicates ARRA Eligible Product 🛛 🕼 Indicates EISA Compliant Pulse Start Products 🛛 🐠 Indicates Off the Shelf Product

	ATALOG IUMBER	DESCRIPTION	UPC CODE	WEIGHT	CASE QTY	PALLET QTY NJ IL TX CA GA
Lumiere						
Accent / Flo	00					
Cambria - 203						
	ow Voltage - 203					
	03-50MR16-12-BK	50W MR16 SIDE STEM, BLACK	080083694891	1.146	1	
)3-50MR16-12-BZ)3-50MR16-12-CS	50W MR16 SIDE STEM, BRONZE 50W MR16 SIDE STEM, CITY SILVER	080083694907 080083694914	0.92 1.2	1 1	400 • • • • • • * 400 • • • • • *
	03-50MR16-12-VE	50W MR10 SIDE STEM, CITT SIEVER	783363038476	1.2	1	400
	03-50MR16-12-WT	50W MR16 SIDE STEM, WHITE	783363038469	1.2	1	
	03-CRS-50MR16-12-BZ	50W MR16 CENTER REAR SWIVEL STEM, BRONZE		1.429	1	650
Cambria - 204						
	ow Voltage - 204					
	04-75MR16-12-BK	75W MR16 SIDE STEM, BLACK	783363038865	1.4	1	1728
100	04-75MR16-12-BZ	75W MR16 SIDE STEM, BENORE	783363039305		1	280
Coronado - 80	6					
L	ine Voltage - 806					
80	06-50PAR20-120-BK	50W PAR20, SIDE STEM, BLACK	662400743934	1.6	1	650 • *
80	06-50PAR20-120-BZ	50W PAR20 SIDE STEM, BRONZE	783363040134	1.65	1	650 • *
nground Monaco 3000-I	RDD					
	lackbox					
Monaco - 6000	000-BBR	BACKBOX FOR MONACO 3000, 3001, 3002, BLACK	080083760565	6	1	30
	letal Halide, HPS, Cl					
	летаї напое, нгз, сі 200А-ВВ	BACKBOX FOR MONACO 6000A, BLACK	623961123177	4.417	1	18
		ENOLEON FOR MONTOO 0000A, ELION	020301120111	4.417		
Boca - 613						
1	ow Voltage - 613					
	13-50MR16-12-BK	50W MR16, 4.5" DIAMETER OPEN APERTURE 22	662400742845	3.1	1	486
		DEGREE TILT 360 DEGREE ROTATE, BLACK		0.7	·	
61	13-50MR16-12-NBR	50W MR16, 4.5" DIAMETER OPEN APERTURE 22 DEGREE TILT 360 DEGREE ROTATE, NATURAL	783363038957	3.787	1	486
		BRASS				
Boca - 650						
	Backbox					
64	50-BB	BACKBOX FOR BOCA 650, BLACK	080083760572	0.325	1	100



Please reference the Cooper Lighting Stock Guide Terms and Conditions page. Pictures are a representation of product categories and may not illustrate the exact skus listed. Product information is subject to change without notice. Consult factory representative for additional information and inventory details. Visit www.cooperlighting.com for more product information.

	CATALOG				CASE	PALLET
	NUMBER	DESCRIPTION	UPC CODE	WEIGHT	QTY	QTY NJ IL TX CA GA
oca - 696						
	Backbox					
	600-ВВ	BACKBOX FOR BOCA 696, BLACK	080083760589	2.5	1	196
Vall						
Vestwood	- 903					
	Low Voltage - 903 du	al head				
19	903-2-50MR16-120/12-BZ	50W MR16 DUAL HEAD INTEGRAL TRANSFORMER, BRONZE	783363045313	5.658	1	112
	Low Voltage - 903					
(\mathcal{I})	903-50MR16-120/12-BZ	50W MR16 SINGLE HEAD INTEGRAL TRANSFORMER, BRONZE	783363044798	2.054	1	60 🛛 👘 🔸
Nestwood	- 912					
	Line Voltage - 912 du	ial head				
D	912-2-50PAR20-120-BZ	50W PAR20 DUAL HEAD, BRONZE	783363087474	2.806	1	180
	Line Voltage - 912					
P	912-50PAR20-120-BK	50W PAR20, BLACK	662400753667	1	1	486
Bollards						
Anchor Bol	lt Kit					



7581-01PK BOLLARD ANCHOR BOLT KIT - EON AND SEDONA 622696405985 2.4 1 40



		÷					
	CATALOG NUMBER	DESCRIPTION	UPC CODE	WEIGHT		PALLET QTY NJ	IL TX CA GA
Step							
Zuma - 1201							
	Low Voltage - 1201 1201-LA-35T4-12-BZ	35W T4 HALOGEN LOUVERED ALUMINUM FACEPLATE, BRONZE	783363039602	1.4	1	650	● ● ● ★
Zuma - 1203							
$\overline{\mathbf{O}}$	Low Voltage - 1203 1203-INC13-12-BZ	13W T5 INCANDESCENT EYELID FACEPLATE, BRONZE	662400761105	0.618	1	200	• *
Zuma - 1211							
	Compact Fluorescent	- 1211					
	1211-LP-CF9-120-BK	9W TT LOUVERED POLYCARBONATE FACEPLATE BLACK	, 783363038490	1.581	1	650	•
	1211-LP-CF9-120-WT	9W TT LOUVERED POLYCARBONATE FACEPLATE WHITE	, 783363038483	1.55	1	288	• *

Pathway

Maui - 1502

Low Voltage - 1502									
1502-INC18-12-BK	18W S8 INCANDESCENT, BLACK	783363039411	2	1	360		•	•	*
1502-INC18-12-BZ	18W S8 INCANDESCENT, BRONZE	622697348359	1.65	1	360		•	•	*

Cambria - 206

	Low Voltage - 206								
° (206-50MR16-12-BK	50W MR16, 13.375" SIDE STEM, BLACK	783363038988	1.613	1	360		٠	*
	206-50MR16-12-BZ	50W MR16, 13.375" SIDE STEM, BRONZE	662400743439	1.795	1	360	•	•	*

Underwater Atlantis - 1407



Low Voltage - 1407 1407-75MR16-12-NBZ

75W MR16, NATURAL BRONZE

622697307103 6.268 1 490



	CATALOG				CASE	PALLE	-					
	NUMBER	DESCRIPTION	UPC CODE	WEIGHT		QTY		IL	тх	CA	GA	
cessor	ies											
all the	Lenses, Louvers & Fi	Iters										
	DIF	DIFFUSED LENS FOR MR16 LAMPS	662400756798	0.068	50	7500			•	•	•	*
	QS-DIF-20	DIFFUSED LENS FOR PAR20 LAMPS	783363047560	0.097	1	2000					٠	*
	LSL	LINEAR SPREAD LENS FOR MR16 FIXTURES	662401101856	0.083	20	2160					٠	*
0000	LVR	HEX CELL LOUVER FOR MR16 FIXTURES	662400740308	0.048	1	10500	•	•	•	•	٠	
	OSL	OVERALL SPREAD LENS FOR MR16 FIXTURES	662400741404	0.269	1	800				•	•	*
•	Ground Mounting											
7	GS03-BK	GROUND SPIKE FOR LOW VOLTAGE FIXTURES ACCEPTS 1/2" NPS HUBS, BLACK	783363039008	0.543	1	100					•	*
	GS05	GROUND SPIKE HEIGHT ADJUSTABLE POLYCARBONATE, BLACK	662400740537	0.556	1	600					•	*
1	GS08	GROUND SPIKE W/ SIDE OR BOTTOM WIRE WAY ABS	783363038735	5 0.28	1	500				•		*
1	Optical Accessories											
	FH-203-BK	GLARE SHIELD FOR 203 FIXTURE, BLACK	783363038797	0.235	1	1536					٠	*
	FH-203-BZ	GLARE SHIELD FOR 203 FIXTURE, BRONZE	783363038704	0.468	1	1440		٠		•	•	*
	FH-203-WT	GLARE SHIELD FOR 203 FIXTURE, WHITE	783363044767	0.27	1	1536					•	*
	Surface, Wall & Tree	Mounting										
••	FS1-BK	RECTANGULAR WALL PLATE/BOX COVER SINGLE MOUNT FOR USE WITH MB1, BLACK	783363039534	l 1	1	270				•	•	*
	FS1-BZ	RECTANGULAR WALL PLATE/BOX COVER SINGLE MOUNT FOR USE WITH MB1, BRONZE	783363078960	0.463	66	3300				•	•	*
1	RS1-BK	ROUND WALL PLATE/BOX COVER SINGLE MOUNT FOR USE WITH MBR1, BLACK	783363039282	0.943	1	200			•	•	•	*
	RS1-BZ	ROUND WALL PLATE/BOX COVER SINGLE MOUNT FOR USE WITH MBR1, BRONZE	783363040028	8 0.776	1	5000				•	•	*
	TM01-BZ	ROUND MOUNT SURFACE/TREE, BRONZE	662400743583	0.2	1	2000				•		*
	TM01-WT	ROUND MOUNT SURFACE/TREE, WHITE	662400743644	0.2	1	200				•	•	*
	TM04-BZ	EXPANDING TREE STRAP FOR ONE FIXTURE, BRONZE	662400743576	6 0.368	1	500					•	*
	TM05-BK	RECTANGULAR MOUNT SURFACE/TREE, BLACK	783363039312	2 0.25	1	1000				•		*
	TM05-BZ	RECTANGULAR MOUNT SURFACE/TREE, BRONZE	783363038858	3 0.3	20	2100				•	•	*

Please reference the Cooper Lighting Stock Guide Terms and Conditions page. Pictures are a representation of product categories and may not illustrate the exact skus listed. Product information is subject to change without notice. Consult factory representative for additional information and inventory details. Visit www.cooperlighting.com for more product information.

	★ AR	RA Eligible 🕞 EISA Compliant	🚯 Off The	Shelf		
	CATALOG NUMBER	DESCRIPTION	UPC CODE			PALLET QTY NJ IL TX CA GA
Fail-Sa	fe					
	- – al Vandal Resista	nt				
LED						
	HVSL8					
	HVSL8-4-LD4-2STD-40-UNV-C- EDC1	HARMONY VANDAL RESISTANT LINEAR STEEL LED, 2 LED ROWS, STANDARD OUTPUT, 4000K, CLEAR LENS	080083753505	11	1	30
Downlight						
	FFLD, FLD, FVR					
	FFLD6A10D010TE	LED 6" DOWNLIGHT FLUSH-STYLE PLASTER FRAME, 1000 LUMENS, 0-10V 10% DIMMING	080083754038	1.45	1	125
	FLD6A15D010TE	LED 6" DOWNLIGHT REGRESSED-STYLE PLASTER FRAME, 1500 LUMENS, 0-10V 10% DIMMING	080083754069	1.45	1	30
	FVR6LM1LI-IP66	LED 6" DOWNLIGHT VANDAL RESISTANT REGRESSED STYLE, SPECULAR FINISH, 0.060" DIFFUSE POLYCARBONATE LENS, IP66 RTATED	080083753819	1.45	1	75 • • *
	FVRLD6A15D010TE	LED 6" DOWNLIGHT VANDAL RESISTANT REGRESSED STYLE PLASTER FRAME, 1500 LUMENS, 0-10V 10% DIMMING	080083754076	1.45	1	30 • *
	FERM6A15835	LED 6" DOWNLIGHT POWER MODULE, 1500 LUMENS, 3500K	080083754045	1.95	1	200
	FERM6A15840	LED 6" DOWNLIGHT POWER MODULE, 1500 LUMENS, 4000K	080083754052	1.95	1	200
Surface						
	FPS					9
	FPS-232-UNV-EB81	VANDAL RESISTANT HIGH ABUSE POLYCARBONATE LUMINAIRE, 8.7"X50.3"X4.1"	622696936069	13.538	1	21
Wall						
	FB/IB IB-O-100-120	VANDAL RESISTANT HIGH ABUSE SURFACE LUMINAIRE 100W, 8.5" X 6" X 4.5"	662400712534	4	6	45 ● ★
Linear Fluor	escent					
	FWW FWW-232-UNV-EB81	WALL VANDAL WRAP, 4', TWO 32W T8 LAMP, WET LOCATION	622696471058	22	1	40 • ★

Vapor Tight Fixture

	[P4	1	VRVT							
1			VRVT2-232DR-UNV-EB81-WL- U	VAPOR TIGHT FIXTURE, 4', TWO 32W T8 LAMP, WET LOCATION	662401820276	7.38	1	35	• *	

Confinement Recessed

LED

	FRS			
-	FSR6LM1LI94WF	LED 6" DOWNLIGHT MEDICAL REGRESSED-STYLE 080083753734 1. REFLECTOR, SPECULAR FINISH, WHITE FLANGE, 0.187" CLEAR TEMPERED GLASS LENS	45 1	75 • *
	FSR6LM1W89BV	LED 6" DOWNLIGHT MEDICAL REGRESSED-STYLE 080083753987 1. REFLECTOR, MATTE WHITE FINISH, 0.125" CLEAR ACRYLIC LENS	45 1	75 • *
	★ Indicates ARR	A Eligible Product 👔 Indicates EISA Compliant Pulse Start Products 🛛 🐠 Indicates Off the Shelf Pro	oduct	
144	Please refere	ence the Cooper Lighting Stock Guide Terms and Conditions page. Pictures are a representation of product		

Please reference the Cooper Lighting Stock Guide Terms and Conditions page. Pictures are a representation of product categories and may not illustrate the exact skus listed. Product information is subject to change without notice. Consult factory representative for additional information and inventory details. Visit www.cooperlighting.com for more product information.

Powering Business Worldwide

★ ARRA Eligible 👔 EISA Compliant 👍 Off The Shelf

	CATALOG NUMBER	DESCRIPTION	UPC CODE	WEIGHT		PALLE QTY	Г NJ	IL 1	гх си	GA
Cleanroon	n									
Troffer										
	CFD									
	CFDFA-332A125-UNV-EB81-U	CLEANROOM TROFFER, 2' X 4', THREE 32W T8 LAMP, CLASS 1000 & ABOVE	080083589593	26	1	22				• *
	CFDFA-432A125-UNV-EB81-U	CLEANROOM TROFFER, 2' X 4', FOUR 32W T8 LAMP, CLASS 1000 & ABOVE	080083545599	26.08	1	22		•		• *

Medical

Undercabinet

MAS								
MAS-32-UNV-IK12-EB81	UNDERCABINET, 32W T8 LAMP	080083589616	7.948	1	60		•	*
MAS-32-120-IK12-EB81-RSW	UNDERCABINET, 32W T8 LAMP, WITH ROCKER SWITCH	080083589623	8.2	1	60		•	*

Accessories

Accessories

10

~	Drywall Framing Kit						
	DFCL-1248W-U	DRYWALL FRAMING KIT	080083753994	2.822	1	130 • *	



Please reference the Cooper Lighting Stock Guide Terms and Conditions page. Pictures are a representation of product categories and may not illustrate the exact skus listed. Product information is subject to change without notice. Consult factory representative for additional information and inventory details. Visit www.cooperlighting.com for more product information.

★ ARRA Eligible 👔 ElSA Compliant 🛛 🐠 Off The Shelf

		og On me Snen
CATALOG NUMBER	DESCRIPTION	CASE PALLET UPC CODE WEIGHT QTY QTY NJ IL TX CA GA
MWS		
Starter Fitting		
2777V 275T12/2G	277V 1-HOT, NEUTRAL AND GROUND	622697277604 0.539 60 1440 • • *
Extender Cables		
2777V 27EC12/2G13	277V 1-HOT, NEUTRAL AND GROUND, 13' LENG	STH 622697310158 2.294 6 108 • • *

Splitter



277V 27SP12/4G

277V 3-HOTS, NEUTRAL AND GROUND 63

622697383220 0.9 36 864 • • *



🖈 Indicates ARRA Eligible Product 🛛 🕼 Indicates EISA Compliant Pulse Start Products 🛛 🐠 Indicates Off the Shelf Product

	★ ARRA Eligible 👔 E	ISA Compliant 🛛 🚓 Off Th	e Shelf		
CATALOG NUMBER	DESCRIPTION	UPC CODE		ASE PALLET DTY QTY NJ	IL TX CA GA
HID Accesso	ries				
HID Accessories					
ILMLAA5A	ACRYLIC TYPE 5 LENS, VE	ERTIMARK II 66240011652:	3 3.629	1 16	· · · · *
Industrial Component	Accessory				
PC3-277V	3 FOOT CORD WITH NEM/	A 277V L7-15P PLUG 662401550029	9 1	16 1536	• *
Lumark					
OA/RA1013	SHORTING CAP FOR NEM PHOTOCONTROL RECEP ACCESSORY		1 0.246	1 1120	• • *
PB120V	BUTTON PHOTOCONTRO INSTALLABLE, WARRIOR, PAK, WAL-LITE		6 0.177	6 256	• *
PB277V-BUTT	,		3 0.162	1 12	• *
SR-CARETAKI	,	YLIC REFRACTOR 080083699083	7 0.8	4 240	• • * <
McGraw Edison					
OA1090	ADJUSTABLE SLIPFITTER VERTICAL TENON	FOR 2 3/8" OD 662400117322	2 4.4	1 126	• *

Lumark and McGraw Edison

Lumark Floodlight	and McGraw Edison Galleria Square					
OA/RA1016	NEMA TWISTLOCK PHOTOCELL 105-285V	662400117001	0.23	100	1800	• • • *

Lumark Floodlight an	d McGraw Edison Pole Bracket / Adapter	′S						
TASQ-4-2	2 3/8" OD VERTICAL REMOVABLE TENON FOR 4" SQUARE STRAIGHT STEEL POLE BRONZE	662401692699	7.2	1	200			*
101-A22	TWO AT 180 DEGREE BULLHORN FOR 2 3/8" OD VERTICAL TENON BRONZE	662401675739	22	1	20			*
101-A23	TWO AT 180 DEGREE BULLHORN FOR 3 1/2" OD VERTICAL TENON BRONZE	662400673446	27.6	1	24			*
OA/RA1027	NEMA TWISTLOCK PHOTOCELL 480V	662400117018	0.223	50	1000			• *
RABBZ	RIGHT ANGLE BRACKET WALL MOUNT 8" BRONZE	662401691739	7.513	1	96 •	• •		• *
SAB	SIDE ANGLE BRACKET WALL MOUNT GALVANIZED	662400121107	7.749	1	72			• *
SAB-BZ	SIDE ANGLE BRACKET WALL MOUNT BRONZE	662400971702	6.29	2	60			• *
MA1011-BZ	TWO AT 180 DEGREE TENON ADAPTER FOR 3 1/2" OD VERTICAL TENON BRONZE, GALLERIA SQUARE	662400123897	15.975	1	160			• *
TYS-BZ	TRUNNION YOKE SLIPFITTER FOR 2 3/8", 3" & 3 1/2" OD VERTICAL TENON BRONZE, FLOODLIGHTS ACCESSORY	080083521654	3.022	8	256			•
101-J33	STEEL BRACKET FOR FLOODLIGHTS- 3 ARM ON 180 DEGREE SEPARATION	662401675944	38.8	1	200		•	• *



🖈 Indicates ARRA Eligible Product 🛛 🗊 Indicates EISA Compliant Pulse Start Products 🔹 🐠 Indicates Off the Shelf Product

🖌 ARRA Eligible 👔 EISA Compliant 🛛 🚯 Off The Shelf CASE PALLET UPC CODE WEIGHT QTY QTY CATALOG DESCRIPTION NUMBER QTY NJ IL TX CA GA Poles Poles **Steel Poles** Accessories AB1GF 3/4" X 25" ANCHOR BOLT W/2 NUTS, 2 FLAT 080083587544 3.15 4 200 * • WASHERS, FULLY GALVANIZED 1" X 36" ANCHOR BOLT W/2 NUTS, 2 FLAT AB3 5 6 1 4 100 • 662400115038 4 * WASHERS ANCHOR BOLT TEMPLATE 12 1/2" SSS 4-BOLT 662400119159 TMP2 0.194 500 9000 CIRCLE 1" ANCHOR BOLTS ANCHOR BOLT TEMPLATE 11" RTS 4-BOLT TMP4 662400124917 0.129 1 10000 * CIRCLE 3/4" ANCHOR BOLTS ANCHOR BOLT TEMPLATE 12 1/2" RTS 4-BOLT TMP5 662400124245 0.346 300 10800 CIRCLE 1" ANCHOR BOLTS 3/4" X 25 ANCHOR BOLT W/2 NUTS, 2 FLAT AB1 662400115014 2.787 4 200 • • • • • • * WASHER TMP1 ANCHOR BOLT TEMPLATE 11" SSS 4-BOLT 662400119142 0.04 1200 9600 • • • • • * CIRCLE 3/4" ANCHOR BOLTS 4" 4" SQUARE STRAIGHT STEEL X .120 X 20' M4 1 • • • * SSS4A20SFM4 622697005276 1 1 DRILL BRONZE INCLUDES HARDWARE KIT, MUST

662401143467

216

1

1 • • *

BE ORDERED WITH AB1 AND TMP1

BE ORDERED WITH AB1 AND TMP1

4" SQUARE STRAIGHT STEEL X .120 X 25' M4

DRILL BRONZE INCLUDES HARDWARE KIT, MUST



SSS4A25SFM4



★ ARRA Eligible 👔 ElSA Compliant 🛭 🐠 Off The Shelf

CATALOG		CASE PALLET
NUMBER	DESCRIPTION	UPC CODE WEIGHT QTY QTY NJ IL TX CA GA

Controls

Lighting Control Panels - Stand-Alone

	LiteKeeper 4					
	LK4-277NO	LITEKEEPER 4 STAND ALONE LIGHTING CONTROL PANEL, 277 VAC, NORMALLY OPEN RELAYS	080083594603	10	1	8 • *
4000	LK4-120NO	LITEKEEPER 4 STAND ALONE LIGHTING CONTROL PANEL, 120 VAC, NORMALLY OPEN RELAYS	080083592043	9.4	1	126
	LiteKeeper 8					
F ~	LK8	LITEKEEPER 8 STAND ALONE LIGHTING CONTROL PANEL	080083594573	11.602	1	45 • • • •
F	<i>LiteKeeper 16</i> LK16-120/277-S2-L0-M0-T0- HVB0	LITEKEEPER 16 STAND ALONE LIGHTING CONTROL PANEL	080083594580	26.4	1	32
	LiteKeeper 32					
-	LK32-120/277-S4-L0-M0-T0- HVB0	32 SIZE SA ENC WITH 32 RELAYS	080083598175	42	1	10
	litaKaapar Baarda an	d Accessories				
	LiteKeeper Boards an		000000004500	7.040		20 a a a
	LK-LB	LITEKEEPER LOGIC BOARD	080083594566	7.619	1	32 • • • •

Lighting Controls - Daylighting

Daylight Sensor

Bayngin oo				
0	Indoor Contact Inp	ut Photosensor		
	PPS-4	INDOOR CONTACT INPUT PHOTOCELL	080083626298 0.354	1 24 • • • *
	Outdoor Contact In	put Photosensor		
E.	PPS-5	OUTDOOR CONTACT INPUT PHOTOSENSOR	080083598168 0.447	1 1536 • • • • *

Lighting Controls - Emergency Emergency Power Control

Emergency	Fower Control	
	4201/0#2771/	

CEPC-1-D

• []: • • •	120V OF 277V CEPC-1	EMERGENCY POWER CONTROL 120V / 277V	080083718153	0.45	42	1008 • • • • *
2	0-10V: 120 or 277V					

EMERGENCY POWER CONTROL 0-10V: 120V OR 080083718160 0.5 46 920





★ ARRA Eligible 👔 ElSA Compliant 🛭 🚳 Off The Shelf

	CATALOG	DESCRIPTION				PALLET QTY NJ IL TX CA GA
Room Cor			UPC CODE		QIY	WIT NU IL IA CA GA
Room Contr						
	3 Zone Dimming					
	RC3D	ROOM CONTROLLER - 3 ZONE DIMMING	080083657148	0.3	1	1120
	3 Zone w/ PEM RC3DE	ROOM CONTROLLER - 3 ZONE DIM ENH W/PEM	080083657179	0.3	1	1120
Switchpack						
Wallstation	Room Controller Swite SPRC-R-20-120	chpack CAT5 Receptacle Rated 20A 120 SWITCHPACKCAT5 RECPRATED 20A 120V - BULK10	080083718191	1.15	10	720
Walistation						
	3 Button RC-3TLB-Z1D-W	RC, ZONE 1, RL - WHITE	080083695126	0.3	1	1120
	RC-3TLB-Z2D-W	RC, ZONE 2, RL - WHITE	080083695133	0.3	1	1120
	RC-3TLB-Z3D-W	RC, ZONE 3, RL - WHITE	080083695140	0.3	1	1120
Hand Hand Hand Hand Hand Hand Hand Hand	5 Button RC-5TSB-OS2-W	OFFICE STATION 2 - WHITE	080083657322	0.3	1	1120
	6 Button RC-6TSB-ZAD-W	RC, INDIVIDUAL DIMMERS - WHITE	080083697168	0.3	1	1120
Switchpac						
Receptacle	Rated					
	20A 120V (General Us SP-R-20-120	e / Non-Room Controller) SWITCHPACK RECPRATED 20A 120V - BULK10	080083718184	1.15	10	540
-	Heavy Duty Switchpad	2k				
	SP20-MV	SWITCHPACK, 120/277, 20A	080083503223	0.745	30	1350 • • • • • •
	Dual Relay SPD20-MV-NO	DUAL RELAY SWITCHPACK, 120/277, 20A	080083503841	1.28	64	260

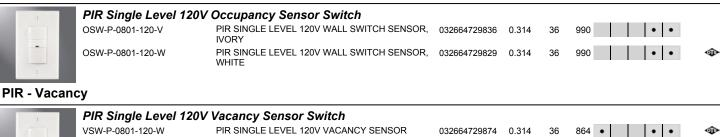


🛨 ARRA Eligible 👔 EISA Compliant 🛛 🚯 Off The Shelf

				. 011011		
	CATALOG NUMBER	DESCRIPTION	UPC CODE	WEIGHT		PALLET QTY NJ IL TX CA GA
Wall Swi	tch No Sensor	- 120V				
Forward P	hase Cut Dimmer					
	Slide Dimmer					
	SAL06P-LA	SLIDE PHASE DIMMER 120V - LIGHT ALMOND	032664730955	0.24	100	2400 •
	SAL06P-V	SLIDE PHASE DIMMER 120V - IVORY	032664730962	0.24	100	2400
	SAL06P-GY	SLIDE PHASE DIMMER 120V - GREY	032664730948	0.24	100	576 •
	SAL06P-BK	SLIDE PHASE DIMMER 120V - BLACK	032664730931	0.24	100	2400 •
8	Decorator Dimm	er				
	WBSD-DEC-C1	DECORATOR DIMMER 120V - W, V, A	080083735402	0.3	10	1050 •
	DAL06P-C5	DECORATOR DIMMER 120V - W, GY, BK	032664731495	0.283	36	576 •
	Toggle Dimmer TAL06P-C5	TOGGLE DIMMER 120V - W, GY, BK	032664731501	0.264	0	1188

Wall Switch Occupancy and Vacancy Sensor - 120V

PIR - Occupancy



032664729874 0.314

032664729881 0.314

36

1

990

PIR SINGLE LEVEL 120V VACANCY SENSOR

PIR SINGLE LEVEL 120V VACANCY SENSOR

SWITCH, WHITE

SWITCH, IVORY



VSW-P-0801-120-W

VSW-P-0801-120-V

Þ

Þ

• •

•

🛨 Indicates ARRA Eligible Product 🛛 📵 Indicates EISA Compliant Pulse Start Products 🛛 🐠 Indicates Off the Shelf Product

CATALOG NUMBER

CASE PALLET UPC CODE WEIGHT QTY QTY NJ IL TX CA GA

DESCRIPTION Wall Switch Occupancy and Vacancy Sensor - 120/277V Tier One

PIR - Occupancy

•						
-	PIR Single Level 12	0/277V Occupancy Sensor Switch				
	OSW-P-0451-MV-W	PIR SINGLE LEVEL 120/277V WALL SWITCH SENSOR, WHITE, 450 SQ FEET COVERAGE	080083503377	0.332	48	384 • •
	OSW-P-1001-MV-LA	PIR SINGLE LEVEL 120/277V WALL SWITCH SENSOR, LIGHT ALMOND	032664729799	0.36	30	990
1	OSW-P-1001-MV-V	PIR SINGLE LEVEL 120/277V WALL SWITCH SENSOR, IVORY, 1000 SQ FEET COVERAGE	032664729782	0.36	40	990
	OSW-P-1001-MV-W	PIR SINGLE LEVEL 120/277V WALL SWITCH SENSOR, WHITE, 1000 SQ FEET COVERAGE	032664729775	0.36	40	990
	OSW-P-0451-MV-V	PIR SINGLE LEVEL 120/277V WALL SWITCH SENSOR, IVORY, 450 SQ FEET COVERAGE	080083503391	0.328	48	48
	OSW-P-0451-MV-N-W	PIR SINGLE LEVEL 120/277V WALL SWITCH SENSOR WITH NEUTRAL, WHITE	080083503407	0.25	0	1920
	PIR Dual Level 120/	277V Occupancy Sensor Switch				
	OSW-P-0451-DMV-V	PIR DUAL LEVEL 120/277V WALL SWITCH SENSOR, IVORY	080083503513	0.383	50	1920
	OSW-P-0451-DMV-W	PIR DUAL LEVEL 120/277V WALL SWITCH SENSOR, WHITE	080083503490	0.401	50	2400

Ultrasonic - Occupancy

Ultrasonic Single Leve	l 120/277V Occupancy Sensor Switch					
OSW-U-0721-MV-V	ULTRASONIC SINGLE LEVEL 120/277V WALL SWITCH SENSOR, IVORY	080083503339	0.308	48	1920	¢
OSW-U-0721-MV-W	ULTRASONIC SINGLE LEVEL 120/277V WALL SWITCH SENSOR, WHITE	080083503315	0.308	48	90	¢

Dual Technology - Occupancy

	Dual Technology Sing	le Level 120/277V Occupancy Sensor S	witch					
	OSW-DT-0601-MV-V	DUAL TECH SINGLE LEVEL 120/277V WALL SWITCH SENSOR, IVORY	080083504466	0.304	10	1680	• • *	I
••	OSW-DT-0601-MV-W	DUAL TECH SINGLE LEVEL 120/277V WALL SWITCH SENSOR, WHITE	080083504473	0.299	10	1680	• *	¢

Wall Switch Occupancy and Vacancy Sensor - 120/277V Tier Two

PIR - Occupancy

-

	PIR Single Level 120	0/277V Occupancy Sensor Switch					
	ONW-P-1001-MV-G	NEOSWITCH PIR SINGLE LEVEL 120/277V WALL SWITCH SENSOR, GRAY	080083523894	0.508	1	8 • •	
(†)	ONW-P-1001-MV-W	NEOSWITCH PIR SINGLE LEVEL 120/277V WALL SWITCH SENSOR, WHITE	080083523863	0.546	10	1200	¢
	ONW-P-1001-MV-V	NEOSWITCH PIR SINGLE LEVEL 120/277V WALL SWITCH SENSOR, IVORY	080083523870	0.538	1	8 • •	¢
	PIR Dual Level 120/2	277V Occupancy Sensor Switch					
	ONW-P-1001-DMV-V	NEOSWITCH PIR DUAL RELAY 120/277V WALL SWITCH SENSOR, IVORY	080083524020	0.618	10	100 • •	¢
*	ONW-P-1001-DMV-W	NEOSWITCH PIR DUAL RELAY 120/277V WALL SWITCH SENSOR, WHITE	080083524013	0.538	10	4	¢
	-						

PIR - Vacancy

PIR Single Level 120/277V Vacancy Sensor Switch

	VNW-P-1001-MV-W VNLW-P-1001-MV-N-W	NEOSWITCH VACANCY PIR - WHITE NEOSWITCH WITH NIGHTLIGHT VACANCY PIR	080083644384 080083626311	0.484 0.486	1 0	2000 700		•	¢
<u>(9)</u>		SINGLE LEVEL, WITH NEUTRAL, 120/277V WALL SWITCH SENSOR, WHITE							



🛨 Indicates ARRA Eligible Product 🛛 📵 Indicates EISA Compliant Pulse Start Products 🛛 🐠 Indicates Off the Shelf Product

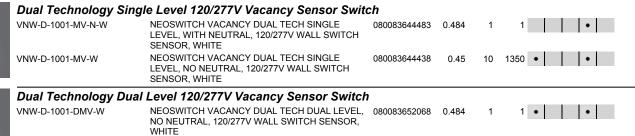
★ ARRA Eligible 👔 EISA Compliant 🛭 🚳 Off The Shelf

CASE PALLET

CATALOG

	NUMBER	DESCRIPTION	UPC CODE	WEIGHT	QTY	QTY		IL T	ТХ СА	GA	
Dual Techn	ology - Occupancy										
	Dual Technology Si	ngle Level 120/277V Occupancy Sensor Sv	vitch								
	ONW-D-1001-MV-B	NEOSWITCH DUAL TECH SINGLE LEVEL, NO NEUTRAL, 120/277V WALL SWITCH SENSOR, BLACK	080083524747	0.464	1	4			•		
t.	ONW-D-1001-MV-G	NEOSWITCH DUAL TECH SINGLE LEVEL, NO NEUTRAL, 120/277V WALL SWITCH SENSOR, GRAY	080083524730	0.522	1	1			•	•	
	ONW-D-1001-MV-LA	NEOSWITCH DUAL TECH SINGLE LEVEL, NO NEUTRAL, 120/277V WALL SWITCH SENSOR, LIGHT ALMOND	080083524723	0.458	1	300			•		
	ONW-D-1001-MV-N-G	NEOSWITCH DUAL TECH SINGLE LEVEL, 120/277V WALL SWITCH SENSOR, GRAY	080083524624	0.508	1	8			•	•	
	ONW-D-1001-MV-N-LA	NEOSWITCH DUAL TECH SINGLE LEVEL, 120/277V WALL SWITCH SENSOR, LIGHT ALMOND	080083524617	0.464	10	10			•	1	
	ONW-D-1001-MV-N-V	NEOSWITCH DUAL TECH SINGLE LEVEL, 120/277V WALL SWITCH SENSOR, IVORY	080083524600	0.531	10	200			•	•	¢
	ONW-D-1001-MV-N-W	NEOSWITCH DUAL TECH SINGLE LEVEL, 120/277V WALL SWITCH SENSOR, WHITE	080083524594	0.514	10	10	•	•	• •	•	¢
	ONW-D-1001-MV-V	NEOSWITCH DUAL TECH SINGLE LEVEL, NO NEUTRAL, 120/277V WALL SWITCH SENSOR, IVORY	080083524716	0.51	10	1350	•		•	•	¢
	ONW-D-1001-MV-W	NEOSWITCH DUAL TECH SINGLE LEVEL, NO NEUTRAL, 120/277V WALL SWITCH SENSOR, WHITE	080083524709	0.517	10	30	•		•	•	¢
	ONW-D-1001-SP-W	NEOSWITCH DUAL TECH LOW VOLTAGE WHITE	080083560929	0.45	10	900			•		¢
	Dual Technology Du	al Level 120/277V Occupancy Sensor Swi	tch								
	ONW-D-1001-DMV-G	NEOSWITCH DUAL TECH DUAL RELAY, NO NEUTRAL, 120/277V WALL SWITCH SENSOR, GRAY	080083524785	0.496	1	20			•		¢
4	ONW-D-1001-DMV-LA	NEOSWITCH DUAL TECH DUAL RELAY, NO NEUTRAL, 120/277V WALL SWITCH SENSOR, LIGHT ALMOND	080083524778	0.494	1	8			•		
	ONW-D-1001-DMV-N-G	NEOSWITCH DUAL TECH DUAL RELAY, 120/277V WALL SWITCH SENSOR, GRAY	080083524686	0.5	1	1			•	1	
	ONW-D-1001-DMV-N-V	NEOSWITCH DUAL TECH DUAL RELAY, 120/277V WALL SWITCH SENSOR, IVORY	080083524662	0.563	1	2			•	•	¢
	ONW-D-1001-DMV-N-W	NEOSWITCH DUAL TECH DUAL RELAY, 120/277V WALL SWITCH SENSOR, WHITE	080083524655	0.531	10	100	•		•	•	¢
	ONW-D-1001-DMV-W	NEOSWITCH DUAL TECH DUAL RELAY, NO NEUTRAL, 120/277V WALL SWITCH SENSOR, WHITE	080083524754	0.546	10	1350	•		•	•	¢
	ONW-D-1001-DMV-V	NEOSWITCH DUAL TECH DUAL RELAY, NO NEUTRAL, 120/277V WALL SWITCH SENSOR, IVORY	080083524761	0.515	1	500			•	•	¢
Dual Techn	ology - Vacancy										
	Dual Technology Si	ngle Level 120/277V Vacancy Sensor Swite	ch								
	VNW-D-1001-MV-N-W	NEOSWITCH VACANCY DUAL TECH SINGLE	080083644483	0.484	1	1			•		

-	
	I
1	



Occupancy and Vacancy Sensors - Ceiling Mount



🛨 Indicates ARRA Eligible Product 🛛 📵 Indicates EISA Compliant Pulse Start Products 🛛 🐠 Indicates Off the Shelf Product

★ ARRA Eligible 👔 ElSA Compliant 🛭 🐠 Off The Shelf

	7	🖌 ARRA Eligible 👔 ElSA Compliant	off Th	e Shelf	F		
	CATALOG NUMBER	DESCRIPTION	UPC CODE	WEIGHT	CASE QTY	PALLET QTY NJ IL TX CA GA	
Line Voltage	e - Occupancy						
	PIR OAC-P-0500-DMV	MICROSET CEILING SENSOR W/ DAYLIGHT SENSOR, PASSIVE INFRARED, DUAL RELAY, 360 DEGREE, 500 SQUARE FEET, 120 TO 347 VAC,	080083579396)	6 0.01	10	0	
	OAC-P-0500-MV	50/60 HZ MICROSET CEILING SENSOR W/DAYLIGHT SENSOR, PASSIVE INFRARED, 360 DEGREE, 500	080083579389	0.01	1	770 •	\$
	OAC-P-1500-DMV	SQUARE FEET, 120 TO 347 VAC, 50/60 HZ MICROSET CEILING SENSOR W/ DAYLIGHT SENSOR, PASSIVE INFRARED, DUAL RELAY, 36(DEGREE, 1500 SQUARE FEET, 120 TO 347 VAC,	080083608607)	0.01	1	770	
	OAC-P-1500-MV	50/60 HZ MICROSET CEILING SENSOR W/DAYLIGHT SENSOR, PASSIVE INFRARED, 360 DEGREE, 150 SQUARE FEET, 120 TO 347 VAC, 50/60 HZ	080083579402 00	2 0.01	1	770	¢
	Dual Technology	/					
	OAC-DT-2000-DMV	MICROSET CEILING SENSOR W/ DAYLIGHT SENSOR, DUAL TECHNOLOGY, DUAL RELAY, 36 DEGREE, 2000 SQUARE FEET, 120 TO 347 VAC, 50/60 HZ	080083579433 0	8 0.01	1	24	¢
	OAC-DT-2000-MV	MICROSET CEILING SENSOR W/DAYLIGHT SENSOR, DUAL TECHNOLOGY, 360 DEGREE, 20 SQUARE FEET, 120 TO 347 VAC, 50/60 HZ	080083579426 00	6 0.6	10	630 • • •	(
	OAC-DT-2000	MICROSET CEILING SENSOR, DUAL TECHNOLOGY (PASSIVE INFRARED AND ULTRASONIC), 32 KHZ, 360 DEGREE, 2000 SQUARE FEET, 10-30 VDC, CLASS 2	080083579266	6 0.619	10	770 • • • •	
Low Voltage	e - Occupancy						
	PIR						
	OAC-P-0500	MICROSET CEILING SENSOR, PASSIVE INFRARED, 360 DEGREE, 500 SQUARE FEET, 10 30 VDC, CLASS 2	080083579129	0.653	10	770	4
	OAC-P-0500-R	MICROSET CEILING SENSOR W/BAS AND DAYLIGHT SENSOR, PASSIVE INFRARED, 360 DEGREE, 500 SQUARE FEET, 10-30 VDC, CLASS	080083702008	3 0.01	10	770	\$
	OAC-P-1500	MICROSET CEILING SENSOR , PASSIVE INFRARED, 360 DEGREE, 1500 SQUARE FEET, 1 30 VDC, CLASS 2	080083579143 0-	8 0.45	10	770	¢
	OAC-P-1500-R	MICROSET CEILING SENSOR W/BAS AND DAYLIGHT SENSOR, PASSIVE INFRARED, 360 DEGREE, 1500 SQUARE FEET, 10-30 VDC, CLAS 2	080083579150 S	0.01	10	770	¢
	Dual Technology	,					
$= \bigcirc$	OAC-DT-0501	MICROSET CEILING SENSOR, DUAL TECHNOLOGY (PASSIVE INFRARED AND ULTRASONIC), 40 KHZ, 180 DEGREE, 500 SQUAF FEET, 10-30 VDC, CLASS 2	080083579228 RE	8 0.45	10	770	4
	OAC-DT-0501-R	MICROSET CEILING SENSOR, W/BAS AND DAYLIGHT SENSOR, DUAL TECHNOLOGY (PASSIVE INFRARED AND ULTRASONIC), 40 KHZ 180 DEGREE, 500 SQUARE FEET, 10-30 VDC, CLASS 2	080083702053 <u>7</u> ,	8 0.01	10	770	\$
	OAC-DT-1000	MICROSET CEILING SENSOR, DUAL TECHNOLOGY (PASSIVE INFRARED AND ULTRASONIC), 32 KHZ, 360 DEGREE, 1000 SQUARE FEET, 10-30 VDC, CLASS 2	080083579242	2 0.55	10	540 • • •	\$
	OAC-DT-1000-R	MICROSET CEILING SENSOR W/BAS AND DAYLIGHT SENSOR, DUAL TECHNOLOGY (PASSIVE INFRARED AND ULTRASONIC), 32 KHZ 360 DEGREE, 1000 SQUARE FEET, 10-30 VDC, CLASS 2	080083702060 <u>7</u> ,	0 0.55	10	630 • • • •	4



Þ

0.6 10 770 • • • •

080083702077

🖈 Indicates ARRA Eligible Product 🛛 🕼 Indicates EISA Compliant Pulse Start Products 🛛 🐠 Indicates Off the Shelf Product

MICROSET CEILING SENSOR W/BAS AND

(PASSIVE INFRARED AND ULTRASONIC), 32 KHZ, 360 DEGREE, 2000 SQUARE FEET, 10-30 VDC,

CLASS 2

OAC-DT-2000-R

★ ARRA Eligible 👔 ElSA Compliant 🛭 🚳 Off The Shelf

	CATALOG NUMBER	DESCRIPTION	UPC CODE	WEIGHT	CASE QTY	PALLE QTY		۱L	тх	СА	GA
Low Voltage	e - Vacancy										
	Ultrasonic										
:	VAC-U-2000-R	MICROSET VACANCY CEILING SENSOR W/BAS AND DAYLIGHT SENSOR, ULTRASONIC, 32 KHZ, 360 DEGREE, 2000 SQUARE FEET, 10-30 VDC, CLASS 2	080083605859	0.01	0	600				•	
	VAC-U-1000-R	CEILING VACANCY US W/BAS - 1000 SQ FT	080083605835	0.01	0	600				•	
	Dual Technology										
-	VAC-DT-0501-R	MICROSET VACANCY CEILING SENSOR, W/BAS AND DAYLIGHT SENSOR, DUAL TECHNOLOGY (PASSIVE INFRARED AND ULTRASONIC), 40 KHZ, 180 DEGREE, 500 SQUARE FEET, 10-30 VDC, CLASS 2	080083702138	0.01	10	0				•	
	VAC-DT-2000-R	MICROSET VACANCY CEILING SENSOR W/BAS AND DAYLIGHT SENSOR, DUAL TECHNOLOGY (PASSIVE INFRARED AND ULTRASONIC), 32 KHZ, 360 DEGREE, 2000 SQUARE FEET, 10-30 VDC, CLASS 2	080083702152	0.01	10	600	•			•	

Occupancy and Vacancy Sensors - Wall/Corner Mount

The second se	PIR							
10.973	OAWC-P-009L-H	PIR WALL/CORNER SENSOR, 90 LINEAR	080083577873	0.79	1	576	•	¢
	OAWC-P-009L-H-R	PIR WALL/CORNER SENSOR, 90 LINEAR, W/BAS RELAY AND DAYLIGHT SENSOR	080083577880	0.814	1	576	•	¢
	OAWC-P-120W	PIR WALL/CORNER SENSOR, WIDE ANGLE 120 DEGREE	080083577668	0.792	1	360	•	¢
	OAWC-P-120W-R	PIR WALL/CORNER SENSOR, WIDE ANGLE 120 DEGREE, W/BAS RELAY AND DAYLIGHT SENSOR	080083626304	0.818	2	360	•	¢
and the second s	Dual Technology							
13	OAWC-DT-120W	DUAL TECH WALL/CORNER SENSOR, WIDE ANGLE 120 DEGREE	080083579563	0.913	10	770	• •	¢
- 111	OAWC-DT-120W-R	DUAL TECH WALL/CORNER SENSOR, WIDE ANGLE 120 DEGREE, W/BAS RELAY AND DAYLIGHT SENSOR	080083579570	0.958	1	80	•	4

Occupancy Sensors - Fixture Mount

OEF-P-2MH0-MV-S



OEF-P, High-Bay Fixture Mount Sensor



Þ

★ Indicates ARRA Eligible Product 🛛 💽 Indicates EISA Compliant Pulse Start Products 🛛 🐠 Indicates Off the Shelf Product

ARRA

Cooper Lighting is uniquely positioned to help customers take advantage of the vast opportunities brought forth by the passing of the American Recovery and Reinvestment Act (ARRA)



The American Recovery and Reinvestment Act

On February 17, 2009 Congress passed the final version of the financial stimulus legislation "American Recovery and Reinvestment Act," also called ARRA. ARRA contains a strong "Buy American" provision to ensure the support of domestic companies and domestic workers.

Elements of the Act

- Revive the renewable energy industry and provide the capital over the next three years to eventually double domestic renewable energy capacity.
- Enact the largest increase in funding of our nation's roads, bridges, and mass transit systems since the creation of the national highway system in the 1950s.
- Invest \$4.5B on Energy Delivery and Reliability, and \$16.8B on Energy Efficiency.

We have added an additional column to the Cooper Lighting stock guide so that you will be able to easily identify products in our inventory that meet ARRA requirements.

Look for the \star

This guide only represents a small portion of the products Cooper Lighting has to offer. If you have any questions or need additional information on these or other products that are to be used on ARRA Stimulus, or government projects please contact one of our customer service experts and they will give you detailed information to ensure the product qualifies for the specific project.

ARRA identified items in this guide are for informational purposes only and represent products that Cooper has initially determined to be eligible under the Buy American provision (section 1605) of the American Recovery and Reinvestment Act (ARRA) for federally-funded ARRA projects. Cooper Lighting will provide an appropriate certification upon request after reviewing eligibility requirements and funding sources of a specific project.

As noted in this guide, the products were produced in the United States, in a Free Trade Agreement (FTA) country, a Least Developed Country (LDC), or in a World Trade Agreement Government Procurements Agreement (WTO GPA) country. If produced in an FTA country, LDC, or WTO GPA country, Cooper Lighting understands that the project must meet the applicable contract thresholds in order for the goods to be eligible for ARRA funding. Cooper Lighting has not sought nor has it received any waiver of the ARRA Buy American provision.

This guide does not provide country of origin or certification that any listed products satisfy the requirements of any applicable free trade agreements.

Remember, The Buy American Indicator \star is for Stock Guide items ONLY. For all other products, please contact your Customer Service Representative.



For additional information on ARRA and Stimulus visit www.cooperindustries.com/stimulusrecovery/index.cfm

9.

10.

Approvative rerms and Conditions
 (a) These terms and conditions of sale establish the rights, obligations, and remedies of Buyer and Seller that apply to any order issued by Buyer for the purchase of Seller's products and/or services ('Products'). No additional or different terms or conditions, whether contained in Buyer's purchase order form or in any other document or communication pertaining to Buyer's order, will be binding on Seller unless accepted in writing by an authorized representative of Seller. Seller expressly objects to and rejects any additional or different terms and conditions, which shall be inteflective.

conditions, which shall be ineffective.
(b) If Seller's order acknowledgement, invoice, other document, or electronic transmittal including or attaching these terms and conditions is found to be an acceptance of an offer, acceptance is expressly made conditional upon Buyer's assent solely to these terms and conditions, and acceptance of any part of Products delivered by Seller shall be deemed to constitute such assent by Buyer. If the order acknowledgement, invoice, other document, or electronic transmittal including or attaching these terms and conditions constitutes an offer, Buyer's acceptance of the offer is hereby limited to the terms of the offer.

3. Price Payment Terms of the offer.
9. Price Payment Terms, and Title
(a) All prices represent those in effect at the time of quotation and are subject to change without notice. Unless prices are bid or quoted as Timm's Selfer reserves the right to invoice at prices in effect at the date of shipment, regardless of any prior bid and whether notice was received by Buyer. Prices are stated in United States dollars unless otherwise indicated, are exclusive of shipping, handing, shipping insurance, dutes, and sates, use, excise or similar taxes. Export packaging or any other special handing requested by Buyer. Will be at Buyer's expense. A service charge of \$25 will be assessed for any order lases than 500.
(b) Buyer acknowledges that the pricing of the Products has been set based on the agreed allocation of risks contained in theyer's terms and conditions. If, notwithstanding the provisions of these terms and conditions, a court of competent jurisdiction determines that buyer's terms and conditions. If, notwithstanding the provisions of these terms and conditions accurately to a order. Item Selfer shall have the right to either (i) modify the prices (including retroactively) according to they or date of invoice, whichever first occurs, in the currency invoiced. Selfer reserves the right to modify or withdraw credit terms at any time determines that the Buyer's terms and conditions accurate the any time after a determination and that they reprive the may define traves devicered on these terms and conditions.
(c) Unless different credit terms have been extended to Buyer in writing by Seller, payment terms are net 30 days after divisou of a devices the type of adust of the Buyer for a site space. Sale reserves the right to modify or withdraw credit terms at any time divisou of the set of the space of the set of th

 <u>Delivery and Risk of Loss</u>

 (a) Unless otherwise agreed in writing, all deliveries of Products will be EXW (Incoterns 2000) Selier's facility. Products will be packed in Seller's standard commercial shipping packages. Charges for shipping may not reflect net transportation costs paid by Selier. Buyer shall reimburse Seller for all costs of storage and handling incurred by Selier after the date that Seller is prepared to make shipment.
 (b) Delivery and shipping dates are approximate and represent Seller's best estimate of the time required to make delivery or shipment. Time is not of the essence with respect to bigation to make all related payments. Seller's obligation to make all related payments. Seller's obligation to make all related payments. Seller's obligation to make all related paires. Seller's ability to obtain necessary raw materials and components. Seller shall have the right to make partial deliveries and to ship up to forty (40) days in advance of shipping the seller shall be made the related to seller's ability to obtain

 shipping date.

4. <u>Acceptance</u> Acceptance shall occur, if not before, when Buyer fails to reject within ten (10) days after delivery of the Products. Buyer may rightfully reject only when a reasonable inspection shows that the Products fail to conform substantially to the specifications for the Products. Buyer waives any right to revoke acceptance. Buyer's remedies for any nonconformity detected after acceptance are limited to those expressly provided in these terms and confidences for warranty.

E. Limited Warranty
 (a) Seller warrants to each original Buyer of Products that Products are, at the time of delivery to the Buyer, in good working
 order and conform to Seller's official published specifications, provided that no warranty is made with respect to any Products, ballasts, lamps,
 component parts, or accessories manufactured by others but supplied by Seller.
 (b) Seller's obligation under this warranty for any Product proved not to be as warranted within the applicable warranty period
 [c] Seller's obligation under this warranty for any Product proved not to be as warranted within the applicable warranty period

(c) Seler sourgenon more ins wanter in wanter in the product of the Product, or using reasonable efforts to repair the Product during normal business hours at any authorized service facility of Seler. All costs of transportation of any Product claimed not to be as warranted and of any repaired or replacement Product to ring such as the requires the return of any Product claimed not to be as warranted to one of its facilities as designated by Seler.

(c) Get in the require the term of any induct denier to due a winning to due by the miner to due by the mi any delays involving warranty service

(d) The warranty period for Products is twelve (12) months from the date of shipment unless otherwise agreed by Seller in writing

(ii) The waitarity period of Products is were (12) infoliars indin the date of simplent dibes products agreed by Selier in writing.
(ii) EXCEPT FOR THE EXPRESS WARRANTY SET FORTH ABOVE, SELLER PROVIDES PRODUCTS AS-IS AND MAKES NO OTHER REPRESENTATIONS OR WARRANTIES, EXPRESS OR IMPLED, STATUTORY OR OTHERWISE, REGARDING THE PRODUCTS, THEIR FITNESS FOR ANY PARTICULAR PURPOSE, THEIR MERCHANTIBILITY, THEIR QUALITY, THEIR NONINFRINGEMENT, OR OTHERWISE, NEGARDING THE ELIABLE FOR THE COST OF PROCUREMENT OR NO EVENT SHALL SELLER BE LIABLE FOR THE COST OF PROCUREMENT OR NONTRIVINGEMENT, OR OTHERWISE, NE ONNIFRINGENEMT, VACT OR OMISSION, MISUGE LIVAINTICIPATED USE, FATGUE, FALLIVE ELIABLE FOR THE COST OF PROCUREMENT OR INTROPARTY ACT OR OMISSION, MISUGE LIVAINTICIPATED USE, FATGUE, FALLIVE ACT OR OMISON, MISUGE LIVAINTICIPATED USE, FATGUE, FALLIVE ACT OR OMISTICH FROM INDUCED VIBRATION, HARMONIC OSCILLATION, OR RESONANCE FROM AIR CURRENT MOVEMENT AROUND THE PRODUCT. THIS WARRANTY SPECIFICALLY EXCLUDES POLES USER SANGE AND AND ANTER SOLUTI THE LUMINAIRES OR WITH UNAPPROVED DEVICES SUCH AS BANNERS, PENNANTS, CAMERAS, OR SIGNS, FOR WHICH THE POLE WAS NOT DESIGNED. USE OF SUCH ACCESSORIES MAY RESULT IN INJURY, DEATH OR PROPERTY DAMAGE. THIS WARRANTY SPECIFICALLY EXCLUDES POLES USING PRE-EXISTING ANCHORAGES, ANCHOR BOLTS, OR SUCH THE POLE WAS NOT DESIGNED. USE OF SUCH ACCESSORIES MAY RESULT IN INJURY, DEATH OR PROPERTY DAMAGE. THIS WARRANTY SPECIFICALLY EXCLUDES POLES USING PRE-EXISTING RELATED TO FOUNDATION OR SOLL CONDITIONS AT THE INSTALLATION SITE.

 ELIMITATION OF LIABILITY
 IN NO EVENT WILL SELLER BE LIABLE FOR ANY SPECIAL DAMAGES, CONSEQUENTIAL DAMAGES, INDIRECT
 DAMAGES, INCIDENTAL DAMAGES, ATATUTORY DAMAGES, EXEMPLARY OR PUNITIVE DAMAGES, COSS OF PROFITS, LOSS OF
 REVENUE, LUQUIDATED DAMAGES, OR LOSS OF USE, EVEN IF INFORMED OF THE POSSIBILITY OF SUCH DAMAGES. SELLERS
 LIABILITY FOR DAMAGES ARISING OUT OF OR RELATED TO A PRODUCT SHALL IN NO CASE EXCEED THE PURCHASE PRICE OF
 THE PRODUCT FROM WHICH THE CLAIM ARISES. TO THE EXTENT PERMITTED BY APPLICABLE LAW, THESE LIMITATIONS AND
 EXCLUSIONS WILL APPLY WHICH THE SLIABILITY ARISES OR RESULTS FROM BREACH OF CONTRACT, BREACH OF
 WARRANTY, TORT (INCLUDING BUT NOT LIMITED TO NEGLIGENCE, GROSS NEGLIGENCE, MALICE, OR INTENTIONAL CONDUCT),
 STRICT LIABILITY BY OPERATION OF LAW OF OTHERWISTE STRICT LIABILITY, BY OPERATION OF LAW, OR OTHERWISE

7. <u>Cancellation and Return of Products</u> Orders shall not be subject to cancellation or modification either in whole or in part without Seller's written consent and then only with terms that will eimburse Seller for all applicable costs incurred by virtue of the sale, including costs of purchased materials, engineering costs and a reasonable allowance for profit. Seller's written consent must be given in advance of Buyer's return of Products for credit. Seller reserves the right to cancel any sale of Products without liability to Buyer (except for refund of monies already paid), if the manufacture or sale of the corder is or theoremore toehendratic recompositivity imprectional the goods is or becomes technically or economically impractica

8. Earce Majeure Selier shall not be liable for any failure to perform or delay in performing its obligations resulting directly or indirectly from or contributed to by any acts of Goud, acts of Buyer or those under Buyer's control, acts of government or other civil or military authorities, priorities, strikes, or other labor disputes, fires, accidents, floods, epidemics, war, riot, embargoes, delays in transportation, lack of or inability to obtain raw materials, components, labor, fuel or supplies, or other circumstances beyond Selier's reasonable control. (Force Majeure Event). If Selier elevat, the time for performance shall be extended by a period of time equal to the time to because of any delays caused by reasons of a Force Majeure Event. Should Selier be requested from completion Bruwer's order or any and thereof here: are of any Erone Majeure Event). Majeure Event. Should Seller be prevented from completing Buyer's order or any part thereof because of any Force Majeure Event, then Buyer agrees promptly upon request and upon receipt of invoice therefor, to pay Seller for any Product or Products then completed.

Work Product

"Work Product" shall include, without limitation, all designs, discoveries, creations, works, devices, masks, models, work in progress, service deliverables: Inventions, products, special tooling, computer programs, procedures, improvements, developents, dravingoments, dravingoment, dravingoments, dravingoments, draving "Work Product" shall include, without limitation, all designs, discoveries, creations, works, devices, masks, models, work in

Confidentiality

10. <u>Confidentiality</u>
(a) Buyer may acquire knowledge of Seller Confidential Information (as defined below) in connection with Products and/or is geromance hereunder and agrees to keep Seller Confidential Information in confidence during and following termination or expiration of this Agreement. "Seller Confidential Information includes but is not limited to all information whether written or oral, in any form, including, without initiation, information relating to the research, development, products, methods of manufacture, trade secrets, business plans, customers, vendors, finances, personnel data, Work Product, and other material or information considered proprietary by Seller relating to the current or anticipated business or affairs of Seller that is disclosed to Buyer in the course of providing Products to Buyer.
(b) Buyer agrees not to copy, alter or directly or indirectly disclose any Seller Confidential Information. Additionally, Buyer agrees to limit is intend isoftinution of Seller Confidential information in Buyer's employees who have a need to know, and to take steps to ensure that the dissemination is so limited. In no event will Buyer use less than the degree of care and means that it uses to protect its own information of take kind, but in any event not less and quives Seller the unauthorized use of Seller Confidential Information. Buyer may disclose Seller Confidential Information in the steps to the disclosed pursuant to a requirement of a government agency or law but only use such Seller Confidential Information in the steps the equivement and quives Seller the unauthorized use of Seller Confidential Information or sub event on the source to Seller of such equivement and quives Seller the opportunity to challenge or limit the socie of the disclosure.
(c) Buyer further agrees not to use Seller Confidential Information except in the course of performing hereunder and will not use such Seller Confidential Information is and shall not sall shore the property of Seller. Uson Selle

11. Patent Indemnity. In the event any Product is made in accordance with drawings, samples or manufacturing specifications designated by Buyer, Buyer agrees to indemnity. defend and hold Seller harmless from any and all damages. costs and expenses (including attorney's fees) relating to any claim arising from or relating to the design, distribution, manufacture, marketing, sale, or use of the Product or arising from or relating to a claim that such Product furnished to Buyer by Seller, or the use thereof, infringes any claim of any patent, foreign or domestic, and Buyer agrees at its own expense to underlate the defense of any suit against Seller brought upon such claim or claims.

12. Changes in Product Design or Manufacture Seller shall have the right to change, discontinue or modify the design and construction of any of its products and to substitute material equal to or superior to that originally specified.

13. Software, If included with a Product, is hereby licensed and not sold. The license is nonexclusive, and is limited to use with the Product with which it is included. No other use is permitted and Seller retains for itself (or, if applicable, its suppliers) all title and ownership to any software delivered hereunder, all of which contains confidential and proprietary information and which ownership includes without limitation all rights in patents, copyrights, trademarks and trade secrets. Buyer shall not attempt any sale, transfer, sublicense, reverse compliation or disassembly (save to the exerter expressly permitted by law) or redistribution of the software. Buyer shall not copy, disclose or display any such software, or otherwise make it available to others.

14. Compliance with Laws Buyer shall comply with all laws and regulations applicable to Products, including but not limited to all applicable import and export laws and regulations. Buyer and Buyer's Agent shall provide all information requested by Seller relating to Seller's voluntary or mandatory compliance with may law or regulation, and Buyer shall indemnify Seller for any losses incurred by Seller arising from Buyer's Agent's failure to provide the information requested by Seller.

16.

15. Waiver No waiver of any provision of these terms and conditions (or any right or default hereunder) shall be effective unless in writing and signed by an authorized representative Seller. Any such waiver shall be effective only for the instance given, and shall not operate as a waiver with respect to any other rights or obligations under these terms and conditions or applicable law in connection with any other instances or circumstances.

Language The parties have expressly required that these terms and conditions be prepared in the English language. Les parties aux ssément exigé que les présents termes et les bons de commandes émis aux termes des présentes soient rédigés en langue présentes ont express Anglaise

17. Choice of Law and Dispute Resolution Except as set forth below, these terms and conditions shall be governed by and construed in accordance with the laws of the State of Texas, without reference to its choice of law rules. If both Seller and Buyer are incorporated under the laws of Canada or a province of Canada, these terms and conditions shall be governed by and construed in accordance with the laws of the Province of Ontario and the federal laws of Canada. If Buyer is incorporated in the United States, any claim or illigation arising out of or relating to Products shall be throught exclusively in a court of competent juriscition in Harris Courty, Texas. If Buyer is incorporated outside of the United States, any dispute will be resolved by arbitration in Houston, Texas, by three arbitrators and under the International Chamber of Commerce Rules of Arbitration. The language of the arbitration will be English. In all cases, Buyer and Seller expressly exclude from application the United Nations Convention on Contracts for the International Sale of Goods.

Assignment Buyer may not assign, transfer or subcontract the performance of its services, or any of its rights and/or obligations hereunder, without Seller's prior written consent.

19. Severability If any provision of these terms and conditions is determined to be illegal, invalid, or unenforceable, the validity and enforceability of the remaining provisions of these terms and conditions will not be affected and, in lieu of such illegal, invalid, or unenforceable provision, there will be added, as part of these terms and conditions, one or more provisions as similar in terms as may be legal, valid and enforceable under applicable law.

CL 022311

Eaton's Cooper Lighting Business

Headquarters 1121 Highway 74 South Peachtree City, GA 30269 P: 770-486-4800 www.cooperlighting.com

Canada Sales 5925 McLaughlin Road Mississauga, Ontario L5R 1B8 P: 905-501-3000 F: 905-501-3172 **Our Lighting Product Brands** Halo Halo Commercial Portfolio IRiS RSA Metalux Corelite Neo-Ray Fail-Safe MWS Ametrix Shaper io Lumark McGraw-Edison Invue Lumière Streetworks AtLite Sure-Lites

Our Controls Product Brands

Greengate iLumin Zero 88 Fifth Light Technology iLight (International Only)



Eaton 1000 Eaton Boulevard Cleveland, OH 44122 United States Eaton.com Eaton's Cooper Lighting Business 1121 Highway 74 South Peachtree City, GA 30269 P: 770-486-4800 www.cooperlighting.com © 2013 Eaton All Rights Reserved Printed in USA Publication No. CA525025EN January 2017

Eaton is a registered trademark.

All other trademarks are property of their respective owners.

ARRA

Cooper Lighting is uniquely positioned to help customers take advantage of the vast opportunities brought forth by the passing of the American Recovery and Reinvestment Act (ARRA)



The American Recovery and Reinvestment Act

On February 17, 2009 Congress passed the final version of the financial stimulus legislation "American Recovery and Reinvestment Act," also called ARRA. ARRA contains a strong "Buy American" provision to ensure the support of domestic companies and domestic workers.

Elements of the Act

- Revive the renewable energy industry and provide the capital over the next three years to eventually double domestic renewable energy capacity.
- Enact the largest increase in funding of our nation's roads, bridges, and mass transit systems since the creation of the national highway system in the 1950s.
- Invest \$4.5B on Energy Delivery and Reliability, and \$16.8B on Energy Efficiency.

We have added an additional column to the Cooper Lighting stock guide so that you will be able to easily identify products in our inventory that meet ARRA requirements.

Look for the \star

This guide only represents a small portion of the products Cooper Lighting has to offer. If you have any questions or need additional information on these or other products that are to be used on ARRA Stimulus, or government projects please contact one of our customer service experts and they will give you detailed information to ensure the product qualifies for the specific project.

ARRA identified items in this guide are for informational purposes only and represent products that Cooper has initially determined to be eligible under the Buy American provision (section 1605) of the American Recovery and Reinvestment Act (ARRA) for federally-funded ARRA projects. Cooper Lighting will provide an appropriate certification upon request after reviewing eligibility requirements and funding sources of a specific project.

As noted in this guide, the products were produced in the United States, in a Free Trade Agreement (FTA) country, a Least Developed Country (LDC), or in a World Trade Agreement Government Procurements Agreement (WTO GPA) country. If produced in an FTA country, LDC, or WTO GPA country, Cooper Lighting understands that the project must meet the applicable contract thresholds in order for the goods to be eligible for ARRA funding. Cooper Lighting has not sought nor has it received any waiver of the ARRA Buy American provision.

This guide does not provide country of origin or certification that any listed products satisfy the requirements of any applicable free trade agreements.

Remember, The Buy American Indicator \star is for Stock Guide items ONLY. For all other products, please contact your Customer Service Representative.



For additional information on ARRA and Stimulus visit www.cooperindustries.com/stimulusrecovery/index.cfm

Eaton's Cooper Lighting Business

Headquarters 1121 Highway 74 South Peachtree City, GA 30269 P: 770-486-4800 www.cooperlighting.com

Canada Sales 5925 McLaughlin Road Mississauga, Ontario L5R 1B8 P: 905-501-3000 F: 905-501-3172 **Our Lighting Product Brands** Halo Halo Commercial Portfolio IRiS RSA Metalux Corelite Neo-Ray Fail-Safe MWS Ametrix Shaper io Lumark McGraw-Edison Invue Lumière Streetworks AtLite Sure-Lites

Our Controls Product Brands

Greengate iLumin Zero 88 Fifth Light Technology iLight (International Only)



Eaton 1000 Eaton Boulevard Cleveland, OH 44122 United States Eaton.com Eaton's Cooper Lighting Business 1121 Highway 74 South Peachtree City, GA 30269 P: 770-486-4800 www.cooperlighting.com © 2013 Eaton All Rights Reserved Printed in USA Publication No. CA525025EN January 2017

Eaton is a registered trademark.

All other trademarks are property of their respective owners.