

# renu<sup>®</sup> in a snap!

Face snaps off/on to change color - Anytime!







Once you install Renu, change is always at your fingertips. The collection, in popular colors, includes switches, dimmers and outlets with faces you can update yourself whenever you're ready for a new look – no rewiring needed. How smart is that? Very. If decorating is your passion, you'll love Renu.







Remove existing switch.

Now you've got a great look you can change anytime.

## Face snaps off/on to change color





Remove Renu wallplate and face.



and face.





wallplate. Now you're done and can enjoy your smart new look.

# renu<sup>®</sup> in a snap!

The smart way to update the look of a room in just a few easy steps.



Renu is a new collection of electrical wiring devices including switches, receptacles, dimmers and wallplates, which feature easily changeable faceplates that are available in 20 popular colors. Refresh the color of any Renu device without any rewiring by snapping off the faceplate on the device and snapping on the new color face. Coordinating screwless wallplates snap on to finish the look. Renu fits any lifestyle and adapts to changing decor.



Praire Sage



Walnut Bark





# The Renu® Palette

Renu complements any décor, whether you want it to blend in with the walls or contrast with the trim. The collection is available in many popular shades.

White on White	Fresh Pink	Sea Spray
(-WW)	Lemonade (-FP)	(-SE)
Onyx Black	Gold Coast White	Toasted Coconut
(-OB)	(-GC)	(-TC)
Navajo Sand	Granny Smith	Walnut Bark
(-NS)	Apple (-GS)	(-WB)
Café Latte	Pebble Gray	Warm Caramel
(-CA)	(-PG)	(-WC)
Corn Silk	Prairie Sage	Whispering
(-CS)	(-PS)	Wheat (-WG)
Dapper Tan	Red Delicious	Wood Smoke
(-DT)	(-RE)	(-WS)
Deep Garnet (-DG)	Rich Navy (-RN)	Stainless Steel Appearance (-STS) (Wallplate Only)



#### Renu Switches

Leviton Renu switches feature a shallow design that easily installs in any wallbox and is self-grounded when installed in a properly grounded metal wallbox. The wiring options include Quickwire, back, or side wiring for quick installation. Switches for every need include single pole, 3-Way, 4-Way and combination devices, all with gently curved edges and sculpted lines.

#### **Features and Benefits**

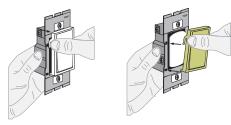
- Shallow depth for easier installation
- Self-grounded when installed in a properly grounded metal wallbox
- Back, side and quick wired for fast, easy installation
- Terminals designed to withstand high torque and resist wire pullout
- 3-Way and 4-Way switches are available for controlling lights from multiple locations
- Innovative tongue and groove design for effortless alignment in multi-gang installations
- No subplate behind the wallplate or visible mounting screws
- Switch face easily snaps OFF and ON to change color
- Once installed, Renu switches can be updated to a new color by ordering the RK15X or RE634 color change kits
- To complete the look, snap on a matching or contrasting Renu screwless wallplate (sold separately)
- Use only with Renu wallplates
- Backed by a Five-Year Limited Warranty



4.57 (116.0)	0.96 (24.3)	(n'n/) c/'7
	1.78 (45.3) RE634	

Description	Rating	Cat. No.	Color
Switch for Single Pole Applications	15A-120/277VAC	RE151	WW, OB, NS, CA, CS,
			DT, DG, FP, GC, GS,
			PG, PS, RE, RN, SE,
			TC, WB, WC, WG, WS
Switch for 3-Way Applications	15A-120/277VAC	RE153	WW, OB, NS, CA, CS,
			DT, DG, FP, GC, GS,
			PG, PS, RE, RN, SE,
			TC, WB, WC, WG, WS
Switch for 4-Way Applications	15A-120/277VAC	RE154	WW, OB, NS, CA, CS,
			DT, DG, FP, GC, GS,
			PG, PS, RE, RN, SE,
			TC, WB, WC, WG, WS
Color Change Kit for Single Pole,	N/A	RK15X	WW, OB, NS, CA, CS,
3-Way and 4-Way Switches			DT, DG, FP, GC, GS,
			PG, PS, RE, RN, SE,
			TC, WB, WC, WG, WS
Single Pole Combination Switch	15A-120/277VAC	RE634	WW, OB, NS, CA, CS,
			DT, DG, FP, GC, GS,
			PG, PS, RE, RN, SE,
			TC, WB, WC, WG, WS
Color Change Kit for	N/A	RK634	WW, OB, NS, CA, CS,
Combination Switch			WW, OB, NS, CA, CS,
			PG, PS, RE, RN, SE,
			TC, WB, WC, WG, WS

How to Change a Switch Color



Push in sides at tabs and pull to release face

Attach new face by inserting the bottom hinge tabs, then pivot and snap on the new face



• UL Listed (File # 7458)

- CSA Certified (File #LR-3413)
- NOM Certified (#057)

#### **MATERIAL CHARACTERISTICS**

Environmental: Flammability, UL-94 V-2 Rating Operating Temperature: -40°C- 65°C

#### ELECTRICAL

Dielectric Voltage: Withstands 1500V for 1 Min. Overload UL 20 Test: 100 Cycles of Overload @ 4.8 times rated current Endurance: UL 20/ 10,000 cycles Resistive Load, 10,000 cycles Inductive Load, 10,000 cycles Tungsten LampLoad; SP, 3-Way, 4-Way, & Combination Switches Temp. Rise: 30°C max at full rated current HORSEPOWER 15A-1/2HP @ 120V, 2HP @ 240V

#### SPECIFICATIONS AND FEATURES

Not for use with Decora® Wallplates Terminal ID: Brass-Hot, Black-Hot, Green-Grounding Terminal Accommodations: up to #12AWG back wired, up to #12AWG side wired, #14AWG-only quick wired (Where Applicable) Product I.D.: Ratings permanently applied to devices Torque Recommendations: 12-14 inch pounds

#### COLOR

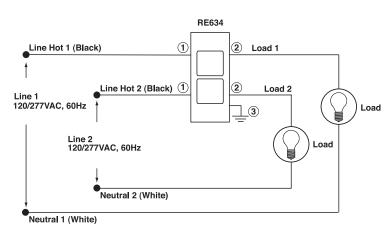
To order colors, add suffix to Cat. No. as follows: White on White (-WW), Onyx Black (-OB), Navajo Sand (-NS), Café Latte (-CA), Corn Silk (-CS), Dapper Tan (-DT), Deep Garnet (-DG), Fresh Pink Lemonade (-FP), Gold Coast White (-GC), Granny Smith Apple (-GS), Pebble Gray (-PG), Prairie Sage (-PS), Red Delicious (-RE), Rich Navy (-RN), Sea Spray (-SE), Toasted Coconut (-TC), Walnut Bark (-WB), Warm Caramel (-WC), Whispering Wheat (-WG), Wood Smoke (-WS), Stainless Steel Appearance (-STS)

#### **WIRING DIAGRAMS**

#### Single Pole Combination Switch - Common Feed RE634 Line Hot (Black) 1 \*1 2 Load 2 Load 2 Load 2 Load 1 Load 1 Load 2 Load 2 Load 2 Load 1 Load 2 Load 1 Load 2 Load 1 Load 2 Load 2 Load 1 Load 1

(1) Black Screw (2) Brass Screw (3) Ground (Green Screw) \* Not Used

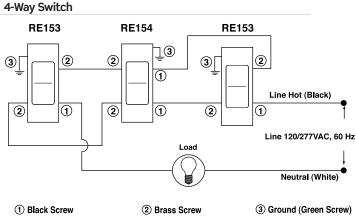




(2) Brass Screw

1 Black Screw

3 Ground (Green Screw)





#### **Renu Receptacles**

Leviton Renu receptacles feature a shallow design that easily installs in any wallbox and is self-grounded when installed in a properly grounded metal wallbox. Back and side wiring options allow for quick and convenient installation. Renu receptacles are Tamper-Resistant with a built-in shutter mechanism that blocks access to the contacts unless a two- or three- prong plug is inserted.

#### **Features and Benefits**

- Shallow depth for easier installation
- Self-grounded when installed in a properly grounded metal wallbox
- Back and side wired for fast, easy installation
- Terminals designed to withstand high torque and resist wire pullout
- Tamper-Resistant to meet the child safety requirements of the National Electrical Code®
- Innovative tongue and groove design for effortless alignment in multi-gang installations
- No subplate behind the wallplate or visible mounting screws
- Receptacle face easily snaps OFF and ON to change color
- Once installed, Renu receptacles can be updated to a new color by ordering the RKR15 or RKR20 color change kits
- To complete the look, snap on a matching or contrasting Renu screwless wallplate (sold separately)
- Use only with Renu wallplates
- Backed by a Five-Year Limited Warranty



RER15



Description Rating Cat. No. Color RER15 Tamper-Resistant Receptacle 15A-125V WW, OB, NS, CA, CS, DT, DG, FP, GC, GS, PG, PS, RE, RN, SE, TC, WB, WC, WG, WS Color Change Kit for N/A RKR15 WW, OB, NS, CA, CS, 15A Tamper-Resistant Receptacle DT. DG. FP. GC. GS. PG, PS, RE, RN, SE, TC, WB, WC, WG, WS Tamper-Resistant Receptacle 20A-125V RER20 WW, OB, NS, CA, CS, DT, DG, FP, GC, GS, PG, PS, RE, RN, SE, TC, WB, WC, WG, WS Color Change Kit for N/A RKR20 WW, OB, NS, CA, CS, 20A Tamper-Resistant Receptacle DT, DG, FP, GC, GS, PG, PS, RE, RN, SE, TC, WB, WC, WG, WS

How to Change a Receptacle Color



Push down tabs per diagram, one at a time and rotate forward to release face



Attach new face by inserting bottom hinge tabs, then pivot and snap on the new face



• UL Listed (File # E-13399)

- CSA Certified (File #LR-406)
- NOM Certified (#057)

#### **MATERIAL CHARACTERISTICS**

Environmental: Flammability, UL-94 V-2 Rating Operating Temperature: -40°C (without impact) - 60°C

#### ELECTRICAL

Dielectric Voltage: Withstands 1250V for 1 Min. Temp. Rise: Max 30C after 100 cycles OL, at 150 percent rated current HORSEPOWER 1/2HP @ 15 A-125V, 1 HP @ 20 A-125V

#### SPECIFICATIONS AND FEATURES

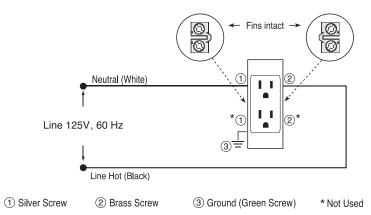
Not for use with Decora Wallplates Terminal ID: Brass-Hot, White-Neutral, Green-Grounding Terminal Accommodations: up to #10AWG back wired, up to #10AWG side wired Double-wipe power contacts for maximum conductivity and plug retention Product I.D.: Ratings permanently applied to devices Torque Recommendations: 12-14 inch pounds

#### COLOR

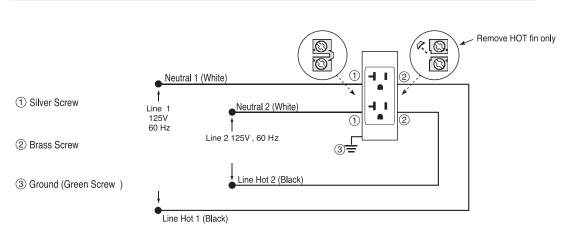
To order colors, add suffix to Cat. No. as follows: White on White (-WW), Onyx Black (-OB), Navajo Sand (-NS), Café Latte (-CA), Corn Silk (-CS), Dapper Tan (-DT), Deep Garnet (-DG), Fresh Pink Lemonade (-FP), Gold Coast White (-GC), Granny Smith Apple (-GS), Pebble Gray (-PG), Prairie Sage (-PS), Red Delicious (-RE), Rich Navy (-RN), Sea Spray (-SE), Toasted Coconut (-TC), Walnut Bark (-WB), Warm Caramel (-WC), Whispering Wheat (-WG), Wood Smoke (-WS), Stainless Steel Appearance (-STS)

#### WIRING DIAGRAMS

#### 15 Amp Receptacle



#### 20 Amp Receptacle






### Renu GFCIs


Leviton Renu GFCI receptacles feature our new shallow design that takes up to 25% less space in the wallbox vs. other GFCIs so it easily installs in most wallboxes, even shallow ones. It also contains Leviton's patented RESET lockout feature which automatically tests the GFCI every time the RESET button is pushed in. Renu GFCI receptacles are self-grounded when installed in a properly grounded metal wallbox. Back and side wiring options allow for quick and convenient installation. They are Tamper-Resistant with a built-in shutter mechanism that blocks access to the contacts unless a two-prong plug is inserted. GFCIs are required by the National Electrical Code® (NEC®) in all new and renovated residential construction in areas in the vicinity of water or which are prone to dampness.

#### **Features and Benefits**

- Shallow depth for easier installation
- Tamper-Resistant to meet NEC child safety requirements for new or renovated residential construction
- Patented lockout feature for added safety prevents RESET if GFCI is not operating properly
- Self-grounded when installed in a properly grounded metal wallbox
- Back and side wired for fast, easy installation
- Terminals designed to withstand high torque and resist wire pullout
- Innovative tongue and groove design for effortless alignment in multi-gang installations
- No subplate behind the wallplate or visible mounting screws
- GFCI face easily snaps OFF and ON to change color
- Once installed, Renu GFCI receptacles can be updated to a new color by ordering an RKG15 or RKG20 color change kit
- To complete the look, snap on a matching or contrasting Renu screwless wallplate (sold separately)
- Use only with Renu wallplates
- Backed by a Five-Year Limited Warranty



REG15



REG20

Description	Rating	Cat. No.	Color
Tamper-Resistant GFCI Receptacle	15A-125V @	REG15	WW, OB, NS, CA, CS,
	Receptacle		DT, DG, FP, GC, GS,
	20A-125V		PG, PS, RE, RN, SE,
	Feed-Through		TC, WB, WC, WG, WS
Color Change Kit for 15A	N/A	RKG15	WW, OB, NS, CA, CS,
Tamper-Resistant GFCI Receptacle			DT, DG, FP, GC, GS,
			PG, PS, RE, RN, SE,
			TC, WB, WC, WG, WS
Tamper-Resistant GFCI Receptacle	20A-125V @	REG20	WW, OB, NS, CA, CS,
	Receptacle		DT, DG, FP, GC, GS,
	20A-125V		PG, PS, RE, RN, SE,
	Feed-Through		TC, WB, WC, WG, WS
Color Change Kit for 20A	N/A	RKG20	WW, OB, NS, CA, CS,
Tamper-Resistant GFCI Receptacle			DT, DG, FP, GC, GS,
			PG, PS, RE, RN, SE,
			TC, WB, WC, WG, WS

#### How to Change a GFCI Color



Push down tabs per diagram, one at a time and rotate forward to release face



Pull out Test

and Reset

buttons

Insert new Test and Reset buttons



Attach new face by inserting bottom hinge tabs, then pivot and snap on the new face



- Meets or exceeds all new UL requirement
- UL Standard 943 Class A (GFCI) and 498 (Receptacles)
- UL Listed (File # E-48380)
- CSA Certified (File #LR-57811)
- NOM Certified (File #057)
- Meets Federal Specification W-C-596G

#### **MATERIAL CHARACTERISTICS**

Environmental: Flammability UL-94 V2 Rating Operating Temperature: -35°C - 65°C Material: Face, Thermoplastic; Body, Polycarbonate

#### ELECTRICAL

Dielectric Voltage: Withstands 2000V for UL 498 Current Interr.: Full rated current Temp. Rise: Max 30°C at full rated current after 250 cycles overload at 200% of rated current Meets 10kA supplemental short circuit current test

#### **MECHANICAL**

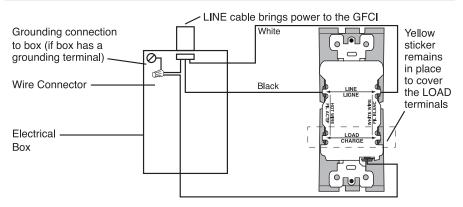
Terminal I.D.: Brass-Hot, White-Neutral, Green-Grounding Terminal Accomm.: #14-#10 AWG Product I.D.: Ratings are permanently stamped on device

#### COLOR

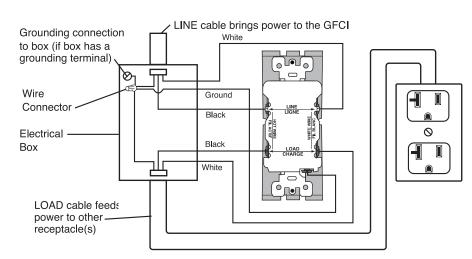
To order colors, add suffix to Cat. No. as follows: White on White (-WW), Onyx Black (-OB), Navajo Sand (-NS), Café Latte (-CA), Corn Silk (-CS), Dapper Tan (-DT), Deep Garnet (-DG), Fresh Pink Lemonade (-FP), Gold Coast White (-GC), Granny Smith Apple (-GS), Pebble Gray (-PG), Prairie Sage (-PS), Red Delicious (-RE), Rich Navy (-RN), Sea Spray (-SE), Toasted Coconut (-TC), Walnut Bark (-WB), Warm Caramel (-WC), Whispering Wheat (-WG), Wood Smoke (-WS), Stainless Steel Appearance (-STS)

#### WIRING DIAGRAMS

#### 15 Amp GFCI Receptacle



#### 20 Amp GFCI Receptacle





#### **Renu Dimmers**

Leviton Renu dimmers feature a shallow design that easily installs in any wallbox and is self-grounded when installed in a properly grounded metal wallbox. The terminals are designed to withstand high torque and resist wire pullout. The Renu dimmer can be used for single pole, 3-Way and more applications when used with the coordinating remote dimmer. Along with providing convenient control, dimmers can help lower electric bills and extend the life of light bulbs.

#### **Features and Benefits**

- Shallow depth for easier installation
- Digital circuitry provides single pole, 3-Way or more applications when used with the REOOR remote dimmer
- Soothing white LED and brightness display
- Advanced programming is available for energy save mode, minimum brightness level, preset ON, fade rates, almost OFF and LED options
- REL06 dimmer is designed for use with dimmable LED and CFL as well as magnetic low voltage and incandescent bulbs
- Back and side wired for fast, easy installation
- Innovative tongue and groove design for effortless alignment in multi-gang installations
- No subplate behind the wallplate or visible mounting screws

- Dimmer face easily snaps OFF and ON to change color
- Once installed. Renu dimmers can be updated to a new color by ordering the RKDMD or RKDCD color change kits
- To complete the look, snap on a matching or contrasting Renu screwless wallplate (sold separately)
- Use only with Renu wallplates
- Backed by a Five-Year Limited Warranty



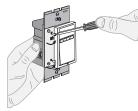
REI06



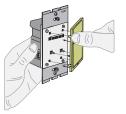
REOOR

Description	Rating	Cat. No.	Color
LED/CFL/MLV/Incandescent Dimmer with LED Locator and brightness display	300W LED/CFL-120VAC 600VA Magnetic Low Voltage	REL06	WW, OB, NS, CA, CS, DT, DG, FP, GC, GS, PG, PS, RE, RN, SE, TC, WB, WC, WG, WS
Incandescent Dimmer with LED Locator and brightness display	600W Incandescent-120VAC	REI06	WW, OB, NS, CA, CS, DT, DG, FP, GC, GS, PG, PS, RE, RN, SE, TC, WB, WC, WG, WS
Dimmer Color Change Kit	N/A	RKDMD	WW, OB, NS, CA, CS, DT, DG, FP, GC, GS, PG, PS, RE, RN, SE, TC, WB, WC, WG, WS
Coordinating Dimmer Remote for 3-Way or Multi-Location Control, for use with REI06	No Load Rating 120VAC	REOOR	WW, OB, NS, CA, CS, DT, DG, FP, GC, GS, PG, PS, RE, RN, SE, TC, WB, WC, WG, WS
Coordinating Remote Dimmer Color Change Kit	N/A	RKDCD	WW, OB, NS, CA, CS, DT, DG, FP, GC, GS, PG, PS, RE, RN, SE, TC, WB, WC, WG, WS

How to Change a Dimmer Color



Using a flat screwdriver, push in upper and lower tabs on left side of frame, then rotate right to release face



Line up and insert right side tabs, then rotate left to attach new face



• UL Listed (File #E31373)

CSA Certified (File #LR-3413)

#### **MATERIAL CHARACTERISTICS**

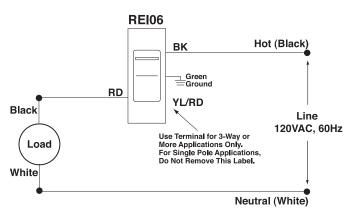
Environmental: Flammability UL-94, V2 Rating Operating Temperature: -40°C- 65°C

#### SPECIFICATIONS AND FEATURES

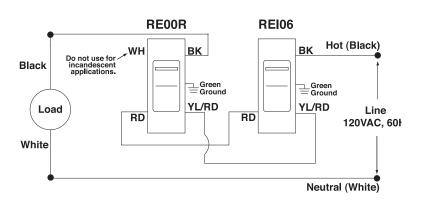
- Universal design provides crisp actuation and minimal travel
- Push pad always returns to neutral position regardless of load status
- Air-gap switch completely disconnects power to unit for bulb changing or removal from service
- Digital circuitry provides soft ON/fade OFF switching that extends bulb life
- Protected memory and voltage compensation maintain light levels after power outages and during minor power fluctuations

### WIRING DIAGRAMS

#### Single Pole Dimmer



3-Way Dimmer



#### COLOR

To order colors, add suffix to Cat. No. as follows: White on White (-WW), Onyx Black (-OB), Navajo Sand (-NS), Café Latte (-CA), Corn Silk (-CS), Dapper Tan (-DT), Deep Garnet (-DG), Fresh Pink Lemonade (-FP), Gold Coast White (-GC), Granny Smith Apple (-GS), Pebble Gray (-PG), Prairie Sage (-PS), Red Delicious (-RE), Rich Navy (-RN), Sea Spray (-SE), Toasted Coconut (-TC), Walnut Bark (-WB), Warm Caramel (-WC), Whispering Wheat (-WG), Wood Smoke (-WS), Stainless Steel Appearance (-STS)




#### **Renu Wallplates**

Renu Wallplates snap directly onto the Renu devices for seamless style. If you decide to change color schemes, you can easily snap off the wallplate and snap on a new one. Choose from 20 designer color wallplates to find the perfect combination. The large selection makes it easy to find the right color so the device can blend in or contrast against the existing decor. These wallplates are slightly larger than standard size to help cover imperfections on the walls and are available in two-, three-, and four-gang models.



#### **RENU COLORS**

NOTE: Only wallplates are available in the stainless steel appearance finish. To order colors, add suffix to Cat. No.



#### **Features and Benefits**

- Exclusive for all Renu devices
- Screwless, snap-on wallpate
- Does not contain a subplate, simply snap onto Renu device
- Available in 20 popular colors and stainless steel appearance finish to match any décor
- Snaps directly onto Renu device (sold separately) for fast installation, no screws or subplate needed
- Slightly larger than standard wallplates to help cover wall imperfections
- 1-, 2-, 3- and 4-gang wallplates available
- Renu adaptor ring REA00\* (sold separately) allows any Decora device to fit into a Renu wallplate
- Backed by a Five-Year Limited Warranty



Description	Cat. No.	Color
1-Gang Screwless Snap-On Wallplate	REWP1	WW, OB, NS, CA, CS, DT, DG, FP, GC, GS, PG, PS, RE, RN, SE, TC, WB, WC, WG, WS
1-Gang Screwless Snap-On Wallplate, in Stainless Steel Appearance	REWM1	STS
2-Gang Screwless Snap-On Wallplate	REWP2	WW, OB, NS, CA, CS, DT, DG, FP, GC, GS, PG, PS, RE, RN, SE, TC, WB, WC, WG, WS
2-Gang Screwless Snap-On Wallplate, in Stainless Steel Appearance	REWM2	STS
3-Gang Screwless Snap-On Wallplate	REWP3	WW, OB, NS, CA, CS, DT, DG, FP, GC, GS, PG, PS, RE, RN, SE, TC, WB, WC, WG, WS
4-Gang Screwless Snap-On Wallplate	REWP4	WW, OB, NS, CA, CS, DT, DG, FP, GC, GS, PG, PS, RE, RN, SE, TC, WB, WC, WG, WS

- UL Listed
- CSA Certified
- NOM Certified (#057)

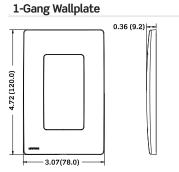
#### SPECIFICATIONS AND FEATURES

Not for use with standard Decora devices, without the "Renu" Adapter Frame.

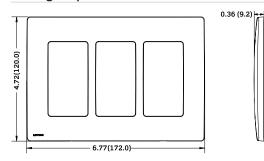
#### COLOR

To order colors, add suffix to Cat. No. as follows: White on White (-WW), Onyx Black (-OB), Navajo Sand (-NS), Café Latte (-CA), Corn Silk (-CS), Dapper Tan (-DT), Deep Garnet (-DG), Fresh Pink Lemonade (-FP), Gold Coast White (-GC), Granny Smith Apple (-GS), Pebble Gray (-PG), Prairie Sage (-PS), Red Delicious (-RE), Rich Navy (-RN), Sea Spray (-SE), Toasted Coconut (-TC), Walnut Bark (-WB), Warm Caramel (-WC), Whispering Wheat (-WG), Wood Smoke (-WS), Stainless Steel Appearance (-STS)

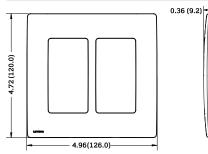
#### DIMENSIONS



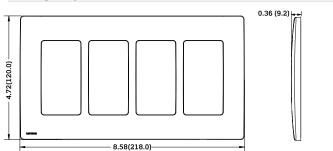
#### 3-Gang Wallplate



2-Gang Wallplate



4-Gang Wallplate





Renu Color Change Kits Leviton Renu color change kits are ideal for a quick and easy color change for the entire line of Renu devices. Simply snap off the device face, and snap on a new one - no need to rewire. Interchangeable faceplates and wallplates are available in 20 popular colors to blend in or contrast with any color scheme.

Description

#### **Features and Benefits**

- Update any Renu device in a snap
- Faces easily snap off to change color
- Available in 20 designer colors
- Turns the electrical device into a decorative, easily updated accessory - Limited Five-Year Warranty



RK15X-CA



RK634-RE



RKR15-GS






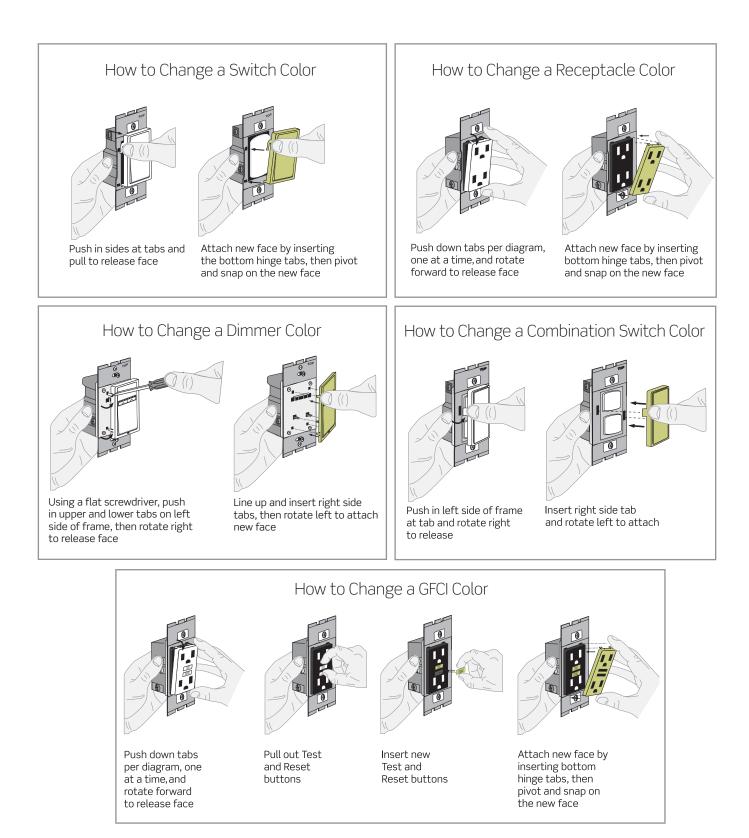
RKDMD-WB

Description	Cat. No.
Color Change Kit for single pole, 3-Way and 4-Way switches	RK15X
Color Change Kit for Combination Switch	RK634
Color Change Kit for 15A Tamper-Resistant Receptacle	RKR15
Color Change Kit for 20A Tamper-Resistant Receptacle	RKR20
Color Change Kit for 15A Tamper-Resistant GFCI Receptacle	RKG15
Color Change Kit for 20A Tamper-Resistant GFCI Receptacle	RKG20
Dimmer Color Change Kit	RKDMD
Coordinating Remote Dimmer Color Change Kit	RKDCD

#### To order colors, add suffix to Cat. No. as follows:



## 





### Renu Datacom Insert and Adapter Ring

The Renu adapter ring makes it easy to retrofit any Decora® device to fit into a Renu wallplate. Renu Color two-port inserts with snap-in QuickPort® modules fit Renu wallplates and provide audio/video connections for Renu installations.

#### **Adapter Ring Features and Benefits**

- Allows any Decora device to fit into a Renu wallplate
- Renu screwless wallplates (sold separately) snap directly onto adaptor ring
- Adaptor ring available in White on White (Decora White), Navajo Sand (Decora Light Almond) and Onyx Black (Decora Black)
- Easy to install

#### **Datacom Features and Benefits**

- Available in 1,2,3,4 and 6 ports
- Compatible with all QuickPort connectors and adapters
- Inserts can be customized in a snap with any Leviton QuickPort audio/video, phone or data connector in standard QuickPort colors
- Quick and easy to install
- Available in Renu White on White, Navajo Sand or Onyx Black only
- Use only with Renu wallplates

- cULus Listed



(0911) (0911) (1) (1) (1) (45.3) RE640-\*\*1

Description	Cat. No.	Color
Leviton Renu Adapter Ring	REA00	WW, OB, NS
Leviton Renu 1-port Insert	RE640-**1	WW, OB, NS
Leviton Renu 2-port Insert	RE640-**2	WW, OB, NS
Leviton Renu 3-port Insert	RE640-**3	WW, OB, NS
Leviton Renu 4-port Insert	RE640-**4	WW, OB, NS
Leviton Renu 6-port Insert	RE640-**6	WW, OB, NS
Snap-In Black Module	RE640-B**	WW, OB, NS

#### TESTING AND CODE COMPLIANCE

- UL Listed
- CSA Certified
- NOM Certified (#057)

#### SPECIFICATIONS AND FEATURES

Not for use with standard Decora devices without the "Renu" Adapter Frame

#### COLOR

To order colors, add suffix to Cat. No. as follows: White on White (-WW), Onyx Black (-OB), Navajo Sand (-NS), Café Latte (-CA), Corn Silk (-CS), Dapper Tan (-DT), Deep Garnet (-DG), Fresh Pink Lemonade (-FP), Gold Coast White (-GC), Granny Smith Apple (-GS), Pebble Gray (-PG), Prairie Sage (-PS), Red Delicious (-RE), Rich Navy (-RN), Sea Spray (-SE), Toasted Coconut (-TC), Walnut Bark (-WB), Warm Caramel (-WC), Whispering Wheat (-WG), Wood Smoke (-WS), Stainless Steel Appearance (-STS)



Colors shown may not reflect actual product colors. Perceived colors may vary due to printing and other variables. Product colors are subject to change.



#### Leviton Manufacturing Co., Inc.

201 North Service Road, Melville, NY 11747-3138 Telephone: 1-800-323-8920 • FAX: 1-800-832-9538 Tech Line (8:30AM-7:00PM E.T. Monday-Friday): 1-800-824-3005

#### Leviton Manufacturing of Canada, Ltd.

165 Hymus Boulevard, Pointe Claire, Quebec H9R 1E9 Telephone: 1-800-469-7890 • FAX: 1-800-563-1853



Visit our Website at: www.leviton.com/renu
© 2014 Leviton Manufacturing Co., Inc. All rights reserved. All trademarks are the property of their respective owners.
Image: State S



This mailer was produced as a Certified Carbon Neutral publication by measuring, reducing and offsetting its Carbon footprint, which was 1 ton

