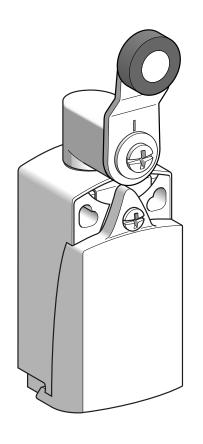

Product Environmental Profile

XCKP2118G11 Plastic Limit Switch







Product Environmental Profile - PEP

Product overview

The main purpose of XCKP2118G11 and more generally of any plastic limit switch, installed in automated installations, is to transmit to the information system the information of presence or absence, flow, positioning or end of travel.

This range consists in plastic limit switches with different mechanical actuators, and electrical contact blocks including two to four contacts.

The representative product used for the analysis is XCKP2118G11.

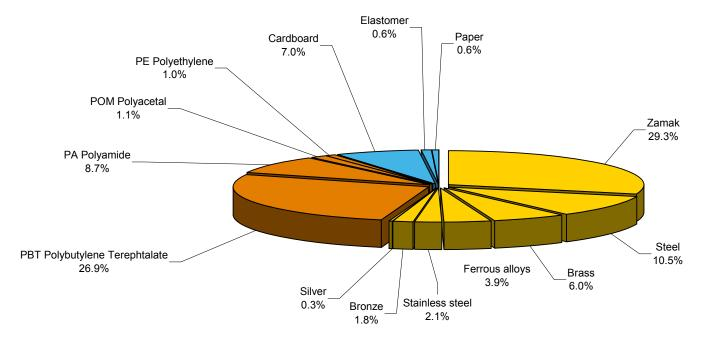
The environmental impacts of this referenced product are representative of the impacts of the other products of the range which are developed with a similar technology.

The environmental analysis was performed in conformity with ISO 14040.

For more information please contact us at: global-green-sensors@schneider-electric.com.

Constituent materials

The mass of the product range "plastic limit switch" is from 65 g to 165 g including packaging. It is 115 g for XCKP2118G11. The constituent materials are distributed as follows for XCKP2118G11:



Substance assessment

The representative product of this range XCKP2118G11 is designed in conformity with the requirements of the RoHS directive (European Directive 2002/95/EC of 27 Jan uary 2003) and does not contain, or only contains in the author ised proportions, lead, mercury, cadmium, hexavalent chromium or flame retardants (polybrominated biphenyls - PBB, polybrominated diphenyl ethers - PBDE) as mentioned in the Directive.

Manufacturing

XCKP2118G11 product is manufactured at a Sc hneider Electric production site on w hich an ISO14001 certified environmental manage ment system has been established.

Distribution

The weight and volume of the packaging have been optimized, based on the European Union's packaging directive. XCKP2118G11 packaging weight is 9.2 g. It consists of cardboard and paper.

The product distribution flows have been optimised by setting up local distribution centres close to the market areas.



Product Environmental Profile - PEP

Use

The plastic limit switches range does not generate environmental pollution (noise, em issions) requiring special precautionary measures in standard use and does not need special maintenance operation.

End of life

At end of life, the plastic limit switches have been optimized to decrease the amount of waste and allow recovery of the product components and materials.

This product range contains a bod y and a cover that should be separated fr om the stream of waste so as to optimize end-of-life treatment by special treatments. The location of these components and other recommendations are given in the End of Life Instruction document which is available for this product range.

The recyclability potential of the products has been evaluated using the "ECO DEEE recyclability and recoverability calculation method" (version V1, 20 Sep. 2008 presented to the French Agency for Environment and Energy Management: ADEME).

According to this method, the potential recyclability ratio is: 40%.

As described in the recyclability calculation method this ratio includes only metals and plastics which have proven industrial recycling processes.

Environmental impacts

Life cycle assessment has been performed on the following life cycle phases: Materials and Manufacturing (M), Distribution (D), Installation (I) Use (U), and End of life (E).

Modeling hypothesis and method:

- the calculation was performed on XCKP2118G11
- product packaging: is included
- installation components: no special components included.
- scenario for the Use phase: this product range is included in the category 3: (assumed service life is 20 y ears and no energy consumption in use scenario).

End of life impacts are based on a worst case transport distance to the recycling plant (1,000km).

Presentation of the product environmental impacts

Environmental indicators	Unit	For XCKP2118G11					
		S = M + D + I + U + E	М	D	1	U	E
Raw Material Depletion	Y-1	1.74E-14	1.74E-14	4.48E-19	0.00E+00	0.00E+00	2.46E-19
Energy Depletion	MJ	1.50E+01	1.45E+01	3.28E-01	0.00E+00	0.00E+00	1.80E-01
Water depletion	dm ³	3.75E+00	3.70E+00	3.12E-02	0.00E+00	0.00E+00	1.71E-02
Global Warming	g≈CO ₂	9.98E+02	9.50E+02	3.35E+01	0.00E+00	0.00E+00	1.43E+01
Ozone Depletion	g≈CFC-11	5.27E-04	4.98E-04	1.84E-05	0.00E+00	0.00E+00	1.01E-05
Air Toxicity	m ³	3.94E+05	3.78E+05	1.32E+04	0.00E+00	0.00E+00	2.69E+03
Photochemical Ozone Creation	g≈C ₂ H ₄	5.23E-01	4.89E-01	2.23E-02	0.00E+00	0.00E+00	1.22E-02
Air acidification	g≈H ⁺	3.12E-01	3.01E-01	9.97E-03	0.00E+00	0.00E+00	1.82E-03
Water Toxicity	dm ³	2.90E+02	2.85E+02	3.25E+00	0.00E+00	0.00E+00	1.79E+00
Water Eutrophication	g≈PO ₄	7.26E-02	7.20E-02	4.31E-04	0.00E+00	0.00E+00	2.37E-04
Hazardous waste production	kg	4.81E-02	4.81E-02	9.77E-06	0.00E+00	0.00E+00	5.31E-06

Life cycle assessment has been performed with the EIME software (Environmental Impact and Management Explorer), version V4.1, and with its database version 10.

The manufacturing phase is the life cycle phase which has the greatest impact on the environmental indicators.

System approach

As almost all products of the ran ge and particularly XCKP2118G11 are designed in accordance with the RoHS Directive (European Directive 2002/95/EC of 27 January 2003), they can be incorporated without any restriction in an assembly or an installation subject to this Directive. Please note that the values given above are only valid within the context specified and cannot be used directly to draw up the environmental assessment of an installation.



Product Environmental Profile - PEP

Glossary

Raw Material Depletion (RMD)	This indicator quantifies the consumption of raw materials during the life cycle of the product. It is expressed as the fraction of natural resources that disappear each year, with respect to all the annual reserves of the material.
Energy Depletion (ED)	This indicator gives the quantity of energy consumed, whether it be from fossil, hydroelectric, nuclear or other sources. This indicator takes into account the energy from the material produced during combustion. It is expressed in MJ.
Water Depletion (WD)	This indicator calculates the volume of water consumed, including drinking water and water from industrial sources. It is expressed in dm³.
Global Warming (GW)	The global warming of the planet is the result of the increase in the greenhouse effect due to the sunlight reflected by the earth's surface being absorbed by certain gases known as "greenhouse-effect" gases. The effect is quantified in gram equivalent of CO ₂ .
Ozone Depletion (OD)	This indicator defines the contribution to the phenomenon of the disappearance of the stratospheric ozone layer due to the emission of certain specific gases. The effect is expressed in gram equivalent of CFC-11.
Air Toxicity (AT)	This indicator represents the air toxicity in a human environment. It takes into account the usually accepted concentrations for several gases in the air and the quantity of gas released over the life cycle. The indication given corresponds to the air volume needed to dilute these gases down to acceptable concentrations.
Photochemical Ozone Creation (POC)	This indicator quantifies the contribution to the "smog" phenomenon (the photochemical oxidation of certain gases which generates ozone) and is expressed in gram equivalent of ethylene (C_2H_4).
Air Acidification (AA)	The acid substances present in the atmosphere are carried by rain. A high level of acidity in the rain can cause damage to forests. The contribution of acidification is calculated using the acidification potentials of the substances concerned and is expressed in mode equivalent of H ⁺ .
Water Toxicity (WT)	This indicator represents the water toxicity. It takes into account the usually accepted concentrations for several substances in water and the quantity of substances released over the life cycle. The indication given corresponds to the water volume needed to dilute these substances down to acceptable concentrations.
Hazardous Waste Production (HWP)	This indicator calculates the quantity of specially treated waste created during all the life cycle phases (manufacturing, distribution and utilization). For example, special industrial waste in the manufacturing phase, waste associated with the production of electrical power, etc. It is expressed in kg.

Date of issue Period of validity Independent verification of the declaration and data, according to ISO 14025:2010 Internal	2015/8/26 4 years
Compliant with ISO 14025:2010 Type III environmental declarations	
The content of this PEP cannot be compared with content based on another program	

Schneider Electric Industries SAS 35, rue Joseph Monier CS 30323 F- 92506 Rueil Malmaison Cedex RCS Nanterre 954 503 439 Capital social 896 313 776 €

Published by: Schneider Electric

www.schneider-electric.com