SECTION P



Table of Contents















Product	Page
Products at a Glance	P-2
Hubbell SystemOne Recessed Systems	
Features and Benefits	P-4
8 Inch Kits	P-7
8 Inch FRPT, Covers and Accessories	P-8
8 Inch Sub-Plates	P-9
6 Inch Kits	P-11
6 Inch FRPT, Covers and Accessories	P-12
6 Inch Sub-Plates	P-13
4 Inch Kits, FRPT and Covers	P-15
Sub-Plates and Accessories	P-16
Hubbell SystemOne Flush Systems	
Features and Benefits	P-17
4 Inch One-Piece Units	P-18
4 Inch Three-Piece Units	P-19
Sub-Plates	P-20
Configuration Chart	P-21

Product	Page
2X2 Flush FRPT 3 Inch Core Hole Units	
One and Two-Piece Units	P-22
Service Fittings and Accessories	P-22
Flush Duplex FRPT 3 Inch Core Hole Units	
One and Two-Piece Units	P-23
Service Fittings and Accessories	P-23
Flush Furniture Feed FRPT 3 Inch Core Hole Units	
Large Capacity, One and Two-Piece Units	P-24
Service Fittings	P-24
Painted Pedestal FRPT 2 & 3 Inch Core Hole Units	
Large Capacity, Two-Piece Units	P-25
Pedestal Service Fittings and Face Plates	P-25
Brushed Aluminum Pedestal FRPT	
3 Inch Core Hole Two-Piece Units	P-26
Pedestal Plates and Accessories	P-26
Technical Information	P-27



Hubbell SystemOne Recessed FRPTs

Hubbell's SystemOne Recessed Fire-Rated Poke-Throughs (FRPT) enhances functionality providing increased power, data and audio visual capacity. Safety is improved with recessed connectivity, a low profile flange, and egress doors that hinge inwards. Building value is enhanced with plated finishes to match and blend with modern building décor.

8 Inch Concrete Core Hole Applications...




High Capacity Multimedia ApplicationsSub-plate layout for the center three gangs of the eight inch FRPT allows for maximum audio visual capacity. The NEMA spacing allows the product flexibility to easily accept 3rd party products.



Sub-Plates Offer Application Flexibility
Perimeter sub-plates for the eight inch FRPT
help compliment the audio visual or data in
the center three gangs. Additionally these
plates can be exchange for other low voltage
compatible plates.

8 Inch Recessed Access



Center Sub-Plates with Perimeter Sub-plates

6 Inch Concrete Core Hole Applications...



60/40 6 Inch Sub-Plate SplitAn Industry first, the 60/40 sub-plate layout allows for unmatched capacity with up to 12 keystone jacks and one 20A duplex.



50/50 6 Inch Sub-Plate SplitTwo duplexes with ample audio/video and data are achieved by using the 50/50 sub-plate layout. Additionally this layout will accommodate two Style Line® devices for GFCI, surge, etc. applications.

6 Inch Recessed Access



60/40 split 50/50 split Sub-Plates Sub-Plates

4 Inch Concrete Core Hole Applications...



4 Inch Quad Sub-PlateThe quad sub-plate can be wired on one circuit or two and includes 12 inch of stranded 14 AWG wire.



4 Inch 2X2 Sub-Plate
The 2x2 sub-plates are available with
Style Line® or traditional duplex openings
and can accommodate up to two
keystone jacks.

4 Inch Recessed Access



Quad Sub-Plate


Multi & Single Service Sub-Plates



Products at a Glance

Featuring the innovative SystemOne product line, Hubbell's offering of Fire-Rated Poke-Throughs (FRPT) products provide installers with a broad range of options to support a wide array of connections. Hubbell SystemOne flush FRPTs install in a 4 inch core hole and provide users the flexibility to create personal solutions for their most demanding applications.

Hubbell SystemOne Flush FRPTs for 4 Inch Concrete Core Hole Applications...



Multi-Service Applications

This Hubbell SystemOne sub-plate incorporates two Style Line® rectangular openings. These can be used for a variety of power and/or data applications. It will accommodate 15 or 20 amp, standard, isolated ground, GFCI or surge protected receptacles. Using communication frames it can provide up to a 6-port multi-service or a 12-port all communication solution.



Multimedia Applications

Other Hubbell SystemOne sub-plates are designed to meet the growing needs of the audio and video markets. Some sub-plates provide power outlets with Hubbell's audio/video products including 15-pin SVGA, RCA, S-Video, 3.5mm stereo, and XLR microphone jacks. Other sub-plates can accommodate Extron® Electronics MAAP and AAP series audio/video modules.



4X4 Applications

Provides maximum power capacity for flush, multi-service applications. This sub-plate features a pre-wired four outlet 20A, 125V receptacle and four openings for Hubbell's Snap Fit, flush mount modular jacks and audio/video connectors.

Traditional Hubbell FRPTs for 3 Inch and 2 Inch Concrete Core Hole Applications...




Flush Applications

Hubbell offers a variety of single and multi-service flush fire-rated poke-through products. It incorporates a Hubbell Style Line®, 20 amp, duplex receptacle and two Hubbell Category 5e data jacks. The jacks mount flush to the cover for an unobtrusive appearance. Various colors and all brass versions are available.



Pedestal Applications

Hubbell offers single and multi-service pedestal style FRPTs for those applications requiring above-the-floor connections. Available in 2, 4 or 6-gang sizes, pedestal FRPTs provide more power and low voltage connections to the desktop than most flush configurations in a 3 Inch core hole.



Furniture Feed Applications

Hubbell offers single and multiple service flush and pedestal style FRPTs that deliver power and voice/data cabling to feed furniture systems. Various models can feed up to 2 inch conduit and can accommodate up to 36 Category 5e data cables.

Extron® is a registered trademark of Extron Electronics.







Features and Benefits

Hubbell SystemOne Recessed 4, 6 and 8 Inch System

Functionality

- Cables and connections are protected by recessed installation
- Open architecture sub-plate design
- Dirt ingress reduced by egress door brushes
- Exceeds UL 514A Scrub Requirements with ScrubShield® technology
- Easy selection with common flange for all floor types
- For use in concrete floors

Value

- Enhance building décor with numerous finishes
- Increase durability and longevity with cast aluminum covers

Online Resources

• BIM models, customer drawings and technical specifications are available on www.hubbell-wiring.com



S1R8PTFIT2



- Low profile flange, 0.15 inch exceeds ADA requirements
- Hide-away egress doors fold under cover while in use
- 180° opening of main door



6 Inch Sub-Plate Features 60/40 Device Plate Combinations

- Allows for a wide array of data and audio visual connectivity with a 20A duplex receptacle
- The two plates can be independently



8 Inch Sub-Plate Features Center Plate Configurations

- Allows for three duplex receptacles or up to 18 data and or audio visual jacks
- Open architecture sub-plate design accommodates Extron®, Crestron®, FSR®, etc.
- NEMA spacing between devices
- All plates can be independently wired



6 Inch Sub-Plate Features 50/50 Device Plate Combinations

- Accommodates up to two 20A duplex receptacles with eight data or audio visual connections
- The two plates can be independently wired



8 Inch Sub-Plate Features **Perimiter Plate Configurations**

- Available in pre-wired 20A duplex receptacles or data/AV plates
- Multiple 20A duplex receptacles can be wired to a common circuit or independently



4 Inch Sub-Plate Features **Plate Configurations**

- Quad receptacle sub-plate, single or dual circuit wiring
- 2x2 sub-plate for decorator or traditional receptacles plus two keystone jacks
- Since service decorator or traditional sub-plates

Extron® is a registered trademark of Extron Electronics. Crestron® is a registered trademark of Crestron Electronics, Inc. FSR® is a registered trademark of FSR Inc.



How to Order 4, 6 and 8 Inch SystenOne Products

STEP 1: Select Poke-Through





6 Inch Recessed Access



6 Inch Furniture Feed



4 Inch Recessed Access



STEP 2: Select Sub-Plates

8 Inch Recessed Access



Center Sub-Plates with Perimiter Sub-plates

6 Inch Recessed Access



60/40 split Sub-Plates



50/50 split Quad Sub-Plates Sub-Plates



4 Inch Recessed Access



2X2 Sub-Plates

Note: Furniture feed model does not use sub-plates.

STEP 3: Select Cover Finishes



Black Powder Coat



Bronze Plated Finish



Brushed Brass Plated



Nickel Plated



Brushed Aluminum

Recommended Fire-Rated Poke-Through Size Chart

To avoid over or under utilizing the capacity of the fire-rated poke-through, first determine how many gangs of power, data and AV are required for the application. The matrix below will guide you to the correct poke-through size.

		Recommended Fire-Rated Poke-Through Size					
()	5	8"		Exceeds capacity of Hubbell recessed			
POWER GANGS	4	8"	8"				
GA	3	6"	8" poke-throughs				
ÆR	2	6"	6"	8"	8"		
NO.	1	4"	6"	6"	8"	8"	
-	0	_	4"	6"	8"	8"	8"
		0	1	2	3	4	5
		DATA AND AV GANGS					

Example: 2-gangs of power, 1-gang of AV and 1-gang of data is required. Find the intersection for 2 power gangs with 2 data/AV gangs. The highlighted intersection defines the recommended FRPT.





Features and Benefits

SystemOne Recessed 8 Inch Fire-Rated Poke-Through Fittings

- Perfect for high capacity multimedia applications where power and low voltage are required
- Maintains concrete floor fire rating up to two hours
- Fitting box standard
- For use in the City of Chicago applications, fitting box is NOT included
- Features ScrubShield® technology that exceeds UL514A scrub water exclusion requirements





FRPT Design

- Step down installation
- Flexible single or dual service
- Recessed connections



Covers

- Durable die-cast aluminum cover
- 1,000 lbs, static load rated cover
- Available in six architectural finishes



Chamber

- Recessed 3.5 inch connectivity chamber
- Large wiring compartments
- Fixed wiring chambers
- On-site exchangeable center compartment fitting
- Standard ¾-inch EMT



Easy Mount Device Plates

- Multiple, open architecture mounting plates for power, data and AV
- 3 center gangs
- 2 independent perimeter gangs



Safety

- Low profile flange, 0.15 inch exceeds ADA requirements
- Hide-away egress doors fold under cover while in use
- 180° opening of main door



8 Inch Sub-Plate Features

- Center and perimeter plate configurations
- Available in pre-wired 20A duplex receptacles or data/AV plates
- Multiple 20A duplex receptacles can be wired to a common circuit or independently
- NEMA spacing between devices



SystemOne Recessed 8 Inch Core Hole Kits, for Use In Concrete Floors


Pre-Wired 8 Inch Fire-Rated Poke-Through Kits

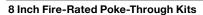
Assembled unit includes:

- (1) Hubbell SystemOne 8 inch floor fitting (S1R8PTFIT1)
- (4) 20A, pre-wired receptacles, 18 inch wire lead, two pieces (S1R8PSPZ)
- (1) Fitting connection box with 1 inch and 1½ inch EMT stubs (S1R8JNC1)
- (1) 8 inch flange and universal cover assembly (S1R8CVRxx)

Receptacles feature single circuit wiring

Finish	Catalog Number
Brushed Aluminum	S1R8PTZZ1ALU
Black Powder Coat	S1R8PTZZ1BLK
Brass Plated	S1R8PTZZ1BRS
Antique Bronze Plated	S1R8PTZZ1BRZ
Nickel Plated	S1R8PTZZ1NKL





Assembled unit includes:

- (1) Hubbell SystemOne 8 inch floor fitting (S1R8PTFIT1)
- (1) Fitting connection box with 1 inch and 11/2 inch EMT stubs (S1R8JNC1)
- (1) 8 inch flange and universal cover assembly (S1R8CVRxx)

Finish	Catalog Number
Brushed Aluminum	S1R8PT1ALU
Black Powder Coat	S1R8PT1BLK
Brass Plated	S1R8PT1BRS
Antique Bronze Plated	S1R8PT1BRZ
Nickel Plated	S1R8PT1NKL

Catalog Number



Pre-Wired 8 Inch Fire-Rated Poke-Through Kits


Assembled unit includes:

- (1) Hubbell SystemOne 8 inch floor fitting (S1R8PTFIT2)
- (4) 20A, pre-wired receptacles, 18 inch wire lead, two pieces (S1R8PSPZ
- (1) Fitting connection box with (2) 1 inch EMT stubs (S1R8JNC
- (1) 8 inch flange and universal cover assembly (S1R8CVRxx)

Receptacles feature single circuit wiring

Brushed Aluminum S1F Black Powder Coat S1F (S1B8PSP7) Brass Plated S1F

Finish



8 Inch Fire-Rated Poke-Through Kits

Assembled unit includes:

- (1) Hubbell SystemOne 8 inch floor fitting (S1R8PTFIT2)
- (1) Fitting connection box with (2) 1 inch EMT stubs (S1R8JNC2)
- (1) 8 inch flange and universal cover assembly (S1R8CVRxx)

Finish	Catalog Number
Brushed Aluminum	S1R8PT2ALU
Black Powder Coat	S1R8PT2BLK
Brass Plated	S1R8PT2BRS
Antique Bronze Plated	S1R8PT2BRZ
Nickel Plated	S1R8PT2NKL



Pre-Wired 8 Inch Fire-Rated Poke-Through for Data AV Kits

Assembled unit includes:

- (1) Hubbell SystemOne 8 inch floor fitting (S1R8PTFIT3)
- (4) 20A, pre-wired receptacles, 18 inch wire lead, two pieces (S1R8PSPZ)
- (1) Fitting connection box with one 2 inch EMT stubs (S1R8JNC3)
- (1) 8 inch flange and universal cover assembly (S1R8CVRxx)

Receptacles feature single circuit wiring

Finish	Catalog Number
Brushed Aluminum Black Powder Coat Brass Plated Antique Bronze Plated Nickel Plated	S1R8PTZZ3ALU S1R8PTZZ3BLK S1R8PTZZ3BRS S1R8PTZZ3BRZ S1R8PTZZ3NKL




8 Inch Fire-Rated Poke-Through Kits

Assembled unit includes:

- (1) Hubbell SystemOne 8 inch floor fitting (S1R8PTFIT3)
- (1) Fitting connection box with (1) 2 inch EMT stubs (S1R8JNC3)
- (1) 8 inch flange and universal cover assembly (S1R8CVRxx)

Finish	Catalog Number
Brushed Aluminum Black Powder Coat Brass Plated Antique Bronze Plated Nickel Plated	S1R8PT3ALU S1R8PT3BLK S1R8PT3BRS S1R8PT3BRZ S1R8PT3NKL











SystemOne Recessed 8 Inch FRPT and Covers, for Use In Concrete Floors

8 Inch Fire-Rated Poke-Through



S1R8PTFIT1



S1R8PTFIT2CHI



Recessed 8 Inch Cover

Catalog Number 8 Inch Fire-Rated Poke-Through. No fitting box. S1R8PTFIT 8 Inch Fire-Rated Poke-Through includes: (1) ¾ inch power EMT plus (1) S1R8JNC1 S1R8PTFIT1 with (1) 1 inch EMT and (1) 11/2 inch EMT. 8 Inch Fire-Rated Poke-Through includes: (1) 3/4 inch power EMT plus (1) S1R8JNC2 S1R8PTFIT2 with (2) 1 inch EMT. 8 Inch Fire-Rated Poke-Through includes: (1) ¾ inch power EMT plus (1) S1R8JNC3 S1R8PTFIT3 with (1) 2 inch EMT. 8 Inch Fire-Rated Poke-Through includes: (1) ¾ inch power EMT plus (1) S1R8JNC1 S1R8PTFIT1CHI with (2) 1inch EMTand (1) 11/2 inch EMT. No fitting box or flexible metal conduit. 8 Inch Fire-Rated Poke-Through includes: (1) ¾ inch power EMT plus (1) S1R8JNC2 S1R8PTFIT2CHI with (2) 1 inch EMT. No fitting box or flexible metal conduit. 8 Inch Fire-Rated Poke-Through includes: (1) ¾ inch power EMT plus (1) S1R8JNC3 S1R8PTFIT3CHI with (1) 2 inch EMT. No fitting box or flexible metal conduit. Note: See page P-27 for technical information.

8 Inch FRPT Cover Assembly unit includes solid cast aluminum construction, carpet gasket and mounting hardware.












Finish	Catalog Number
Brushed Aluminum	S1R8CVRALU
Black Powder Coat	S1R8CVRBLK
Brushed Brass Plated	S1R8CVRBRS
Antique Bronze Plated	S1R8CVRBRZ
Satin Nickel Plated	S1R8CVRNKL

Note: COVER LOAD RATING: 1,000 lbs with 2x safety factor. Load applied through a 3" (76mm) mandrel in center of the cover. Static loads only.



S1FRPTJB


S1R8DIV



S1R8JNC1




S1R8JNC2



S1R8JNC3 S1R8JNC10



S1R8JNC4 S1R8JNC11



8 Inch Accessories

- HIGH 7 (0000001100	
Description	Catalog Number
Pre-pour tube, includes hardware.	S1R8PPT*
Abandonment plate, black finish.	S1R8ADMTBK
Low voltage replacement divider.	S1R8DIV
Power junction box, 27.0 cubic inches; (1) % inch and (1) 1 inch EMT connector.	S1FRPTJB

Note: *Not UL Listed.

Replacement Fitting Box

Description	Catalog Number
(1) 1½ inch & (1) 1 inch EMT.	S1R8JNC1
(2) 1 inch EMTs.	S1R8JNC2
(1) 2 inch EMT.	S1R8JNC3
(3) 1 inch EMTs.	S1R8JNC4
(1) 1½ inch & (1) 1¼ inch EMT.	S1R8JNC5
(2) 11/4 inch EMTs.	S1R8JNC6
(1) ¾ inch & (2) 1 inch EMTs.	S1R8JNC7
(1) ¾ inch & (1) 1¼ inch EMT.	S1R8JNC8
(1) ¾ inch & (2) 1¼ inch EMTs.	S1R8JNC9
(1) 11/4 inch & (1) 2 inch EMT.	S1R8JNC10
(1) 1½ inch & (1) 2 inch EMT.	S1R8JNC11
(3) 11/4 inch EMTs.	S1R8JNC12



SystemOne Recessed 8 Inch Sub-Plates

Center Plate Configurations

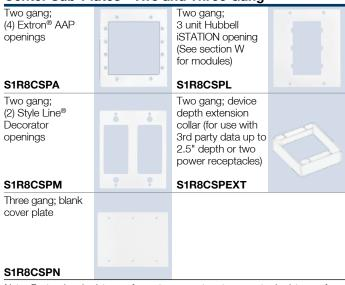
- Allows for 3 duplexes or up to 18 data/ AV jacks. Other combinations possible
- Accepts third party AV devices (i.e. Extron[®], Crestron[®], FSR[®])
- Standard NEMA spacing between devices



Center Sub-Plates - Single Gang

Center Sub-Flates - Single Gang			
Description/Cat. No.	Sub-plate	Description/Cat. No.	Sub-plate
Blank cover plate	•	(2) Extron [®] MAAP openings	
S1R8CSPB	•	S1R8CSPC	•
(1) 1 unit Hubbell iSTATION opening		(1) 1.5 unit Hubbell iSTATION opening (See section W for modules)	
S1R8CSPD	2	S1R8CSPE	
(1) 1.60" opening for 20A & 30A Twist-Lock®	ė	(1) Duplex opening	ė
S1R8CSPG		S1R8CSPI	
(1) 1.40" opening for simplex or 15A Twist-Lock®	ė	(1) Style Line® Decorator opening	ò
S1R8CSPJ		S1R8CSPK	9

Center Sub-Plates - Two and Three Gang



Note: Rectangle sub-plates are for center compartment, crescent sub-plates are for perimeter compartments and are not inter-changeable See page P-8 for Covers and Accessories.

Extron® is a registered trademark of Extron Electronics. Crestron® is a registered trademark of Crestron Electronics, Inc. FSR® is a registered trademark of FSR Inc.

Perimeter Plate Configurations

- Available in pre-wired duplexes or openings to accommodate third party AV Devices
- Multiple duplexes can be wired in the supplied junction box or independently



Perimeter Sub-Plates

Description/Cat. No.	Sub-plate	Description/Cat. No.	Sub-plate
Blank cover plate		Single Extron® AAP opening	i
S1R8PSPU	•	S1R8PSPV	•
Pull through with 1" bushing opening	0	Single Extron® AAP opening	
S1R8PSPW		S1R8PSPX	
(1) 1 unit Hubbell iSTATION opening (See section W for modules)		Dual 20A pre-wired power cubes; one circuit (Supplied with isolated ground sticker)	
S1R8PSPY		S1R8PSPZ	
Dual 20A pre-wired power cubes; one circuit (Supplied with isolated ground sticker); Marked with "© Controlled"		S1R8PSPZ25 (25 Inch leads)	
S1R8PSPZC			



Features and Benefits

SystemOne Recessed 6 Inch Fire-Rated Poke-Through Fittings

- Maintains concrete floor fire rating up to two hours
- Junction box standard
- Includes (1) 2 inch data/AV EMT and (1) ¾ inch power EMT
- For use in the City of Chicago applications, junction box is NOT included
- Features ScrubShield® technology that exceeds UL514A scrub water exclusion requirements





FRPT Design

- Step down installation
- Flexible single or dual service
- Recessed connections



Covers

- Durable die-cast aluminum cover
- 1,000 lbs, static load rated cover
- Available in six architectural finishes



Chamber

- Recessed 3.5 inch connectivity chamber
- Large wiring compartments divides up to 2.9 inch (73mm) deep
- Adaptable low voltage divider
- 2-inch EMT bottom feed
- ¾-inch EMT bottom feed



Easy Mount Device Plates

 Multiple, open architecture mounting plates for power, data and AV



Safety

- Low profile flange, 0.15 inch exceeds ADA requirements
- Hide-away egress doors fold under cover while in use
- 180° opening of main door



6 Inch Sub-Plate Features 60/40 or 50/50 Device Plate Combinations

- Allows for a wide array of data and audio visual connectivity with a 20A duplex receptacle
- The two plates can be independently wired.



Catalog Number

Catalog Number

S1R6PTDEHALU

S1R6PTDEHBLK

S1R6PTDEHBRS

S1R6PTDEHBRZ

S1R6PTDEHNKL

Catalog Number

S1R6PTACEHALU

S1R6PTACEHBLK

S1R6PTACEHBRS

S1R6PTACEHBRZ

S1R6PTACEHNKL

SystemOne Recessed 6 Inch Core Hole Kits, for Use In Concrete Floors

Pre-Wired 60/40 Split 6 Inch Fire-Rated Poke-Through for Data AV Kits

Assembled unit includes:

- (1) Hubbell SystemOne 6 inch floor fitting (S1R6PTFIT)
- (2) Decorator opening sub-plate (S1R6SPW)
- (2) 20A, pre-wired receptacle with 18 inch wire leads (S1R6SPZ)
- (1) 6 inch flange and universal cover assembly (S1R6CVRxx)

Receptacles feature single circuit wiring.

1 11 11311	Odialog Humber
Brushed Aluminum Black Powder Coat Brass Plated Antique Bronze Plat Nickel Plated	S1R6PTWZALU S1R6PTWZBLK S1R6PTWZBRS

Brushed Aluminum

Black Powder Coat

Brushed Aluminum

Black Powder Coat

Antique Bronze Plated

Brass Plated

Nickel Plated

Antique Bronze Plated

Brass Plated

Nickel Plated



Pre-Wired 50/50 Split 6 Inch Fire-Rated Poke-Through for Hubbell Data AV Kits

Assembled unit includes:

- (1) Hubbell SystemOne 6 inch floor fitting (S1R6PTFIT)
- (4) 1 Unit Hubbell iSTATION openings (S1R6SPD)
- (1) Decorator opening and (2) keystone openings (S1R6SPE)
- (4) 20A, pre-wired receptacles (S1R6SPH)
- (1) 6 inch flange and universal cover assembly (S1R6CVRxx)

Opening architecture Keystone openings accept Hubbell modular jacks and many others.

Receptacles feature single or two circuit wiring and isolated ground capability.



Pre-Wired 50/50 Split 6 Inch Fire-Rated Poke-Through for Hubbell or Third Party Devices Kits

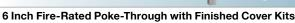
Assembled unit includes:

- (1) Hubbell SystemOne 6 inch floor fitting (S1R6PTFIT)
- (3) Extron® AAP openings (S1R6SPA)
- (5) Extron® MAPP openings (S1R6SPC)
- (1) Decorator opening and (2) Hubbell keystone openings (S1R6SPE)
- (4) 20A, pre-wired receptacles (S1R6SPH)
- (1) 6 inch flange and universal cover assembly (S1R6CVRxx)

Opening architecture Keystone openings accept Hubbell modular jacks and many others.

Receptacles feature single or two circuit wiring and isolated ground capability.





- Assembled unit includes:

 (1) Hubbell SystemOne 6 inch floor fitting (S1R6PTFIT)
 - (1) 6 inch flange and universal cover assembly (S1R6CVRxx)

Finish	Catalog Number
Brushed Aluminum	S1R6PTALU
Black Powder Coat	S1R6PTBLK
Brass Plated	S1R6PTBRS
Antique Bronze Plated	S1R6PTBRZ
Nickel Plated	S1R6PTNKL





6 Inch Fire-Rated Poke-Through for Furniture Feed Applications Kits

Assembled unit includes:

- (1) Hubbell SystemOne 6 inch floor fitting (S1R6PTFIT)
- (1) 6 inch furniture feed flange and cover assembly (S1R6FFCVRxx)
- (1) 2 inch conduit fitting
- (1) ¾ inch conduit fitting

Catalog Number
S1R6PTFFALU
S1R6PTFFBLK
S1R6PTFFBRS
S1R6PTFFBRZ
S1R6PTFFNKL





Note: xx indicates finish options.

Extron® is a registered trademark of Extron Electronics.







SystemOne Recessed 6 Inch FRPT and Covers, for Use In Concrete Floors





Description	Catalog Number
6 Inch Fire-Rated Poke-Through.	S1R6PTFIT
6 Inch Fire-Rated Poke-Through; for use in the City of Chicago.	S1R6PTFITCHI

Note: See page P-28 for technical information.

Recessed 6 Inch Cover

6 Inch Fire-Rated Poke-Through cover assembled unit includes solid cast aluminum construction, carpet gasket and mounting hardware.













Catalog Number Furniture Feed Option Brushed Aluminum S1R6CVRALU S1R6FFCVRALU Black Powder Coat S1R6CVRBLK S1R6FFCVRBLK Brushed Brass Plated S1R6CVRBRS S1R6FFCVRBRS Antique Bronze Plated S1R6CVRBRZ S1R6FFCVRBRZ Satin Nickel Plated S1R6CVRNKL S1R6FFCVRNKL

Note: COVER LOAD RATING: 1,000 lbs with 2x safety factor. Load applied through a 3" (76mm) mandrel in center of the cover. Static loads only.







S1R6DIV



6 Inch Accessories

Description	Catalog Number
Pre-pour tube, includes hardware.	S1R6PPT*
Abandonment plate, black finish.	S1R6ADMTBK
Low voltage replacement divider.	S1R6DIV
Power junction box, 27.0 cubic inches; (1) ¾ inch and (1) 1 inch EMT connector.	S1FRPTJB
1½ inch extension kit.	S1R6SPEXT

Note: *Not III Listed



Replacement Furniture Feed Fitting

Description	Catalog Number
2 inch furniture feed fitting.	S1RFFFIT2



|--|

Finish	2 Inch	¾ Inch
Aluminum	S1RPLUG2ALU	S1RPLUG075ALU
Black	S1RPLUG2BLK	S1RPLUG075BLK
Brass	S1RPLUG2BRS	S1RPLUG075BRS
Bronze	S1RPLUG2BRZ	S1RPLUG075BRZ
Nickel	S1RPLUG2NKL	S1RPLUG075NKL



SystemOne Recessed 6 Inch Sub-Plates, for Use In Concrete Floors

60/40 Device Plate Combination

- Allows for up to twelve data/AV jacks plus a 20A duplex receptacle
- Two plates which can be wired independently



Left 60% Sub-Plates

Description/Cat. No.	Sub-plate	Description/Cat. No.	Sub-plate
(2) Style Line® Decorator openings, left side only		(1) Style Line® Decorator and (2) 1.5 unit Hubbell iSTATION openings, left side only	
S1R6SPT		S1R6SPU	
(1) Style Line® Decorator and (2) Extron® MAAP openings, left side only		(2) Style Line® Decorator openings, left side only	
S1R6SPV		S1R6SPW	
(1) Style Line® Decorator and (2) Extron® AAP openings, left side only		(1) Style Line® Decorator and (2) 1.5 unit Hubbell iSTATION openings, left side only (See section W for modules)	
S1R6SPX		S1R6SPY	

Right 40% Sub-Plates

Hight to /0 Out	J-Fiates		
(2) 20A pre-wired receptacles; 16 inch lead; one circuit, right side only (Supplied with isolated ground sticker)		(2) 20A pre-wired receptacles; 25 foot lead; one circuit, right side only (Supplied with isolated ground sticker)	•
S1R6SPZ		S1R6SPZ25	
(2) 20A pre-wired receptacles; 16 inch lead; one circuit, right side only (Supplied with isolated ground sticker); Marked with "O Controlled"	100		
S1R6SPZC			

Note: Sub-plates can not be rotated to create additional layouts. When assembled, sub-plates can not overlap. Custom Plates available upon request and may be subject to minimum order quantity.

See page P-12 for Covers and Accessories.

50/50 Device Plate Combination

- Allows for up to eight Hubbell data jacks plus two 20A duplex receptacles
- Two plates which can be wired independently



Left 50% Sub-Plates

Description/Cat. No.	Sub-plate	Description/Cat. No.	Sub-plate
(3) Extron® AAP plate openings, left side only		Blank cover plate, left side only	
S1R6SPA		S1R6SPB	
(5) Extron® MAAP plate openings, left side only		(4) 1 unit Hubbell iSTATION openings, left side only (See section W for modules)	
S1R6SPC		S1R6SPD	
(1) Style Line® Decorator and (2) Hubbell keystone openings, left side only		(2) 1.5 unit Hubbell iSTATION openings, left side only (See section W for modules)	
S1R6SPE		S1R6SPF	
(3) Extron® MAAP openings and (2) Hubbell keystone jack openings, left side only		(1) Style Line® Decorator opening, left side only	
S1R6SPL		S1R6SPM	
(1) Decorator opening and (2) Ortronics® TracJack® openings, left side only			
S1R6SPN			

Right 50% Sub-Plates

(1) Duplex		(1) Style Line®	
device opening,		Decorator device	
right side only		opening, right	
		side only	
S1R6SPI		S1R6SPK	
(1)1.60 inch opening		(1) 1.40 inch	
for 20A and 30A		opening for simplex	
Twist-Lock®,		or 15A Twist-Lock®,	
right side only		right side only	
S1R6SPG		S1R6SPJ	
(4) 20A pre-wired		(4) 20A pre-wired	
receptacles; one or		receptacles; 16 Inch	
two circuits, right		leads; one or two	
side only (Supplied	40.	circuits, right side	49.
with isolated ground	-	only; Marked with	-
sticker)	À	"Oontrolled"	À
S1R6SPH	AFF	S1R6SPHC4	49
(16 Inch leads)		(4 Controlled)	
S1R6SPH25		S1R6SPHC2	
(25 Inch leads)		(2 Controlled)	

Extron® is a registered trademark of Extron Electronics.

TracJack®, Series II® and Ortronics® are registered trademarks of Ortronics/Legrand.



Features and Benefits

SystemOne Recessed 4 Inch Fire-Rated Poke-Through Fittings

- Maintains concrete floor fire rating up to two hours
- Junction box standard, 27 cubic inches
- (1) ¾ inch conduit for power and (2) ½ inch conduits for low voltage
- For use in the City of Chicago applications, junction box is NOT included





FRPT Design

- Step down installation
- Flexible single or dual service
- Recessed connections



Covers

- Durable die-cast aluminum cover
- 1,000 lbs, static load rated cover
- Available in six architectural finishes



Chamber

- 3-inch deep user access chamber
- Deep wiring chamber for GFCI and USB devices
- Low voltage dividers
- Perimeter chamber:
 (2) ½ inch EMTs bottom feed
- Center chamber:
 (1) ¾ inch EMT bottom feed



Easy Mount Device Plates

- Field configurable device plates
- Multiple, open architecture mounting plates for power, data and AV



Safety

- Low profile flange, 0.15 inch exceeds ADA requirements
- Hide-away egress door folds under cover while in use
- 180° opening of main door



4 Inch Sub-Plate Features

- Sub-plates accept Hubbell keystone jacks
- Third party sub-plates accept Ortronics® TracJack®

TracJack®, Series II® and Ortronics® are registered trademarks of Ortronics/Legrand.

SystemOne Recessed 4 Inch Core Hole Kits, for Use In Concrete Floors

One-Piece Pre-Wired, Quad Receptacle, Recessed Connectivity, Fire-Rated Poke-Through for Power Only

Assembled unit includes:

- (1) Hubbell SystemOne 4 inch recessed floor fitting (S1R4PTFIT)
- (1) Hubbell SystemOne 4 inch recessed activation cover (S1R4CVRxx)
- (1) Hubbell pre-wired quad receptacle with mounting plate (S1R4SPQUAD)
- (1) Hubbell Junction box (S1FRPTJB)

Finish	Catalog Number
Brushed Aluminum	S1R4PTQUADALU
Brushed Brass Plated	S1R4PTQUADBRS
Antique Bronze Plated	S1R4PTQUADBRZ
Satin Nickel Plated	S1R4PTQUADNKL
Black Powder Coat	S1R4PTQUADBLK
Gray Powder Coat	S1R4PTQUADGRY





One-Piece, Fire-Rated Poke-Through, Recessed Connectivity

Assembled unit includes:

- (1) Hubbell SystemOne 4 inch recessed floor fitting (S1R4PTFIT)
- (1) Hubbell SystemOne 4 inch recessed activation cover (S1R4CVRxx)
- (1) Hubbell Junction box (S1FRPTJB)

Finish	Catalog Number
Brushed Aluminum	S1R4PTALU
Brushed Brass Plated	S1R4PTBRS
Antique Bronze Plated	S1R4PTBRZ
Satin Nickel Plated	S1R4PTNKL
Black Powder Coat	S1R4PTBLK
Gray Powder Coat	S1R4PTGRY









Note: xx indicates finish options.

SystemOne Recessed 4 Inch FRPT and Covers, for Use In Concrete Floors

4 Inch Fire-Rated Poke-Through

- months of the control of the contr	
Description	Catalog Number
4 Inch FRPT includes: Junction box and low voltage dividers.	S1R4PTFIT
4 Inch FRPT includes: Low voltage dividers, junction box NOT included.	S1R4PTFITCHI
4 Inch FRPT includes: Quad sub-plate and junction box.	S1R4PTQUAD

Note: See page P-16 for sub-plates and accessories. See page P-29 for technical information.



Recessed 4 Inch Cover

Single fold under cable egress door. Unit includes solid cast aluminum construction, carpet gasket and mounting hardware.













4
S1R4PTFITCHI

Brushed Aluminum Black Powder Coat Brushed Brass Plated Antique Bronze Plated Grav Powder Coat Satin Nickel Plated

Catalog Number S1R4CVRALU S1R4CVRBLK S1R4CVRBRS S1R4CVRBRZ S1R4CVRGRY S1R4CVRNKL

Note: COVER LOAD RATING: 1,000 lbs with 2x safety factor. Load applied through a 3" (76mm) mandrel in center of the cover. Static loads only.







SystemOne Recessed 4 Inch Sub-Plates and Accessories

The 4 Inch recessed cover is available in a number of durable, yet beautiful finishes to match any décor. The flange height of 0.15 inch exceeds ADA compliant and suitable for use on any floor finish. All covers are UL514A, scrubwater compliant.



Device Mounting Plates

Description / Catalog Number	Sub-plate	Description / Catalog Number	Sub-plate	Description / Catalog Number	Sub-plate
2X2 Sub-plate with (1) Style Line® decorator device opening and (2) keystone jack openings		(1) Style Line® decorator device opening for power or datacom applications		2X2 Sub-plate with (1) decorator device opening and (2) Ortronics® TracJack® openings	
S1R4SP2X2STYLE	en	S1R4SPSTYLE		S1R4SP2X2STYLETJ	en
2X2 Sub-plate with (1) duplex device opening and (2) keystone jack openings		(1) Duplex device opening for power or datacom applications		2X2 Sub-plate with (1) duplex device opening and (2) Ortronics® TracJack® openings	
S1R4SP2X2DUPLEX	en	S1R4SPDUPLEX	en	S1R4SP2X2DUPLEXTJ	en
(4) Single 20A receptacles. Can be wired as single or two circuit with isolated ground capability, 12 inch wire leads	44	(1) 1.60 inch opening for 20 or 30A Twist-Lock [®] receptacle		(1) 1.40 inch opening for simplex receptacle	(6)
S1R4SPQUAD		S1R4SPTWIST	er	S1R4SPSIMPLEX	en

Note: See section W for data jacks and frames.



For low light applications (i.e. under tables or podiums) consider using Hubbell's LED illuminated receptacles: HBL8200ILW 15A, LED or HBL8300ILW 20A, LED.

HBL8300ILW





4 Inch Accessories

Description	Catalog Number
Pre-pour tube, includes hardware.	S1R4PPT*
Abandonment plate, black finish.	S1R4FRPTADMTBK
Low voltage replacement divider.	S1R4DIV

Note: *Not UL Listed.

Design Solutions for:

Retail, Cafeterias, Commercial Office Space, Mass Transit Hubs, Education.



Carpet Terrazzo

For Technical files, including BIM models, CAD files and Customer drawings, please visit www.hubbell-wiring.com under the Technical tab.

TracJack®, Series II® and Ortronics® are registered trademarks of Ortronics/Legrand.



Features and Benefits

SystemOne Flush 4 Inch Core Through Floor Fittings



- Step down installation clips allow the fitting to be installed or removed from the floor above
- Fire barrier expands during fire conditions to maintain the floor's fire rating
- Adjustable lower fire barrier accommodates concrete floor thicknesses from 2¼ to 7 inch
- Oversized EMT conduit tubes for increased cable capacity

Features



- Accepts all Hubbell SystemOne universal covers and flush sub-plates
- Excellent solution for retrofit and new construction
- Delivers power, voice, data and multimedia
- UL listed for use in 1 4 hour fire rated floors at 100% rated fill
- Available with integral power junction box
- SystemOne Fire-Rated Poke-Throughs are approved for use in the City of Chicago
- UL installation spacing minimum 2 feet on center, not more than one per 65 square feet of floor area in each span

Universal Flange and Cover Assembly





- Hinged doors open 180 degrees flush to the carpet flange or tile
- Locking studs allow each door to be secured independently
- The universal carpet or tile flange can be used for Hubbell SystemOne Fire-Rated Poke-Throughs and Floor Boxes
- Finishes and colors available:



Finish









Hubbell SystemOne Flush Sub-Plates

Hubbell's modular sub-plate design allows users to economically upgrade Hubbell SystemOne FRPT and Floor Boxes to accommodate future moves, additions and changes. See page P-20 for additional information.



4x4 Sub-Plate



Datacom and Power Sub-Plate



Extron® APP/MAPP and Power Sub-Plate



Dual Style Line® Decorator Sub-Plate



Twist-Lock® Sub-Plate



Furniture Feed Cover, Carpet

Extron® is a registered trademark of Extron Electronics. Siemon™ is a trademark of The Siemon Company. Panduit® is a registered trademark of Panduit Corp. SYSTIMAX® is a registered trademark of CommScope, Inc. Ortronics® is a registered trademark of Ortronics/Legrand.

Features

- Durable cast aluminum construction available in black, gray, brass, aluminum and ivory powder coat finishes
- Features ScrubShield® technology that exceeds UL514A scrub water exclusion requirements
- Provides consistent look and maximum functionality throughout the installed life
- Meets ADA standards for accessible design

Features

- Durable cast aluminum construction, powder coat finish
- Hubbell 4X4: four 20A, 125V receptacles, four keystone openings for voice/data jacks and flush multimedia connectors
- Hubbell X-END and Hubbell iSTATION modular connectivity
- Accommodates Extron® Electronics Architectural Series audio/video system integration products
- Accommodates GFCI, surge and standard Style Line® Decorator receptacles
- Twist-Lock® receptacle with two flush keystone openings
- Large capacity and multi-service furniture feed applications
- Open system sub-plates permit maximum data flexibility



SystemOne Flush Systems 4 Inch Core Hole, One-Piece Units For Use In Concrete Floors

Hubbell SystemOne 4 Inch Core Hole, One-Piece Units

All Hubbell SystemOne 4 Inch core, one-piece units include the sub-plate and cover to simplify your order and reduce installation time. Units are also available with a power junction box installed. The junction box is also available for purchase separately.



Description

One-Piece 4X4 Poke-Through

Assembled-unit includes:

- Hubbell SystemOne 4X4 floor fitting (S1PT4X4FIT)
- 4x4 sub-plate (S1SP4X4)
- Finish flange and universal carpet cover assembly (S1CFCxx)
- 4-hour fire classification

Keystone openings accept Hubbell modular jacks, X-END connectors and flush multimedia snap fit connectors. Receptacles feature single or two circuit wiring and isolated ground capability.



Aluminum Finish Brass Finish Black/Brass Finish Black Grav

Catalog Number without Junction Box

S1PT4X4AL S1PT4X4BRS S1PT4X4BRS3 S1PT4X4BL S1PT4X4GY

Catalog Number with Junction Box*

S1PT4X4ALJ S1PT4X4BRSJ S1PT4X4BRS3J S1PT4X4BLJ S1PT4X4GYJ



One-Piece Dual Style Line® Decorator Poke-Through Assembled-unit includes:

- Hubbell SystemOne dual channel floor fitting (S1PTFIT)
- Dual Style Line® decorator opening sub-plate (S1SP)
- Finish flange and universal carpet cover assembly (S1CFCxx)
- 4-hour fire classification

Style Line® decorator openings accept two Style Line® decorators or one surge or GFCI receptacle and one Style Line® decorator receptacle. Outlet frames can be used to convert the application to a 6-port multi-service or a 12-port all communication solution. Fitting is 4-hr rated at 100% fill to accommodate (12) Cat. 6A cables (0.330" diameter).

Aluminum Finish Brass Finish Black Grav

S1PTAL S1PTBRS S1PTBL S1PTGY

S1PTALJ S1PTBRSJ S1PTBLJ S1PTGYJ





S1PT3IMAL

One-Piece Modular AV Poke-Through

Assembled-unit includes:

- Hubbell SystemOne AV floor fitting (S1PTAVFIT)
- 20A, 125V power and 3-unit Hubbell iSTATION sub-plate (S1SP3IM)
- Finish flange and universal carpet cover assembly (S1CFCxx)
- 4-hour fire classification

The Hubbell iSTATION's recessed opening can accommodate data/voice/audio and video solutions including15-pin VGA, RCA, S-Video, 3.5mm stereo, X-END, HDMI and XLR microphone iacks.

Aluminum Finish Brass Finish Black Grav



S1PT3IMAL S1PT3IMBRS S1PT3IMBL S1PT3IMGY

S1PT3IMALJ S1PT3IMBRSJ S1PT3IMBLJ S1PT3IMGYJ

One-Piece Furniture Feed Poke-Through

Assembled-unit includes:

- Hubbell SystemOne AV floor fitting (S1PTAVFIT)
- Hubbell SystemOne furniture feed cover plate (S1SPFFxx)
- 4-hour fire classification

This solution provides one 34 in. conduit for power and one 1½ in. conduit for low-voltage. Furnished with two screw-in flexible metal conduit connectors.

Aluminum Finish Brass Finish Black Grav



S1PTFFAL S1PTFFBRS S1PTFFBL S1PTFFGY

S1PTFFALJ S1PTFFBRSJ S1PTFFBLJ S1PTFFGYJ



Note: *Junction box factory installed on through floor fitting. See pages P-30 and P-31 for technical information.



SystemOne Flush Systems 4 Inch Core Hole, Three-Piece Units For Use In Concrete Floors

Hubbell SystemOne 4 Inch Core, Three-Piece Units



Catalog Number with Junction Box* S1PT4X4FITJ

Description 4X4 Through Floor Fitting

Through floor fitting with two ¾ in. EMT for communications and one 34 in. EMT for power. For use with Hubbell SystemOne universal covers and S1SP4X4 and S1SPTL series sub-plates only. Universal cover and sub-plate

ordered separately. 4-hour fire classification.

Dual Channel Through Floor Fitting

Through floor fitting with two 1 in. EMT conduit stems to feed power and/or communication services. For use with Hubbell SystemOne universal covers and all Hubbell sub-plates except S1SP4X4 and S1SPTL series. Universal cover and sub-plate ordered separately. 4-hour fire classification.

S1PTFIT

S1PTAVFIT

Catalog Number

S1PT4X4FIT

without Junction Box

S1PTFITJ

S1PTAVFITJ



S1PT4X4FITJ

S1PTFIT

AV Through Floor Fitting

Through floor fitting with one ¾ in. EMT conduit stem for power and one 1½ in. EMT conduit stem for communication services. Ideal for demanding, high capacity audio/video and data requirements. For use with Hubbell SystemOne universal covers and all Hubbell sub-plates except S1SP4X4 and S1SPTL series. Universal cover and sub-plate ordered separately. 4-hour fire classification.

Note: *Junction box factory installed on through floor fitting. See pages P-30 and P-31 for technical information.

S1PTAVFIT

Hubbell SystemOne Universal Cover

- Cast aluminum construction
- Durable powder coat finish





Color	Carpet	Tile
Aluminum Finish	S1CFCAL	S1TFCAL
Brass Finish	S1CFCBRS	S1TFCBRS
Black	S1CFCBL	S1TFCBL
Gray	S1CFCGY	S1TFCGY
lvory	S1CFCI	S1TFCI



Finish

Brass Finish







Poke Through Accessories

Description	Color	Catalog Number	
Abandonment Plates Used to cover abandoned SystemOne Fire-Rated Poke-Throughs or Floor Boxes.			
	Black	S1AP4BL	

Fire-Rated Closure Plug

Used to seal a 4 Inch core hole when the FRPT is no longer required and the through-floor fitting is removed. Maintains the floor's 1-4 hour fire rating.



S1AP4GY

Black Gray

Gray

S1FRP4BL S1FRP4GY

Power Junction Box

For use with SystemOne Fire-Rated Poke-Throughs. Provides 27.0 cubic inches. (1) 3/4 and (1) 1" EMT connector supplied.

Trade size knockouts: Top (1) 1 inch

Bottom (1) ¾ inch Sides (2) ½ inch (1) ¾ inch



S1FRPTJB

4 Inch Dia., Pre-Pour Tube Includes hardware.



S1R4PPT





SystemOne Flush St	ub-Plates				
Description	Catalog Number	Description	Catalog Number	Description	Catalog Number
Style Line® Decorator/GFCI (2) Style Line® decorator openings for power and/or datacom applications.	S1SP	Duplex/Duplex (2) Duplex openings for power and/or datacom applications.	S1SPDU	Duplex/Style Line® Decorator (1) Duplex and (1) Style Line® decorator opening for power and/or datacom applications.	S1SPDUSL
Hubbell 4 X 4 (4) 20A, 125V receptacles. (4) Keystone openings for Hubbell jacks or flush AV connectors. Powe can be wired as single or two circuit with isolated ground capability.		Carpet Furniture Feed Cover/Flange* (1) %" and (1) 1½" NPT access holes for power and/or datacom applications. Universal Cover not required. Includes carpet flange.		Tile Furniture Feed Cover/Flange* (1) ¾" and (1) 1½" NPT access holes for power and/or datacom applications. Universal Cover not required. Includes tile flange.	
Includes 🖱 stickers.	S1SP4X4C				
Provided with 15 ft. wire leads Provided with 30 ft. wire leads	S1SP4X415 S1SP4X430	Aluminum F Brass Finish Black Grav		Aluminum Fin. Brass Finish Black Grav	S1SPFFTAL S1SPFFTBRS S1SPFFTBL S1SPFFTGY
Single Receptacle + Data Opening for 20 or 30A Twist-Lock® receptacle (1.56" OD) and (2) Keystone openings for Hubbell jacks or flush AV connectors.	S1SPTL	Hubbell DataCom + Power (1) 20A, 125V receptacle and 3-unit recessed Hubbell iSTATION opening for data, voice, and AV applications	ng 📜 📗	Hubbell DataCom + Duplex (1) Duplex opening, (2) flush Keystone openings and 1.5 unit recessed Hubbell iSTATION opening for data, voice and AV applications.	S1SPDU2IM
		Marked with "U Controlled"	S1SP3IMC		
Hubbell DataCom + Style Line® Decorator (1) Style Line® decorator opening (2) flush Keystone openings and 1.5 unit recessed Hubbell ISTATION opening for data, voice and AV applications.	S1SPSL2IM	Hubbell DataCom 1 unit flush Hubbell iSTATION opening and 3-unit recessed Hubbell iSTATION opening for data, voice, and AV applications.	S1SP4IM	Active Multimedia + Power Single 20A, 125V receptacle; (2) flush Keystone openings; (1) rectangular Style Line® decorator opening to accommodate active multimedia modules or low voltage outlet frames.	S1SPAMM20
				Marked with " Controlled"	S1SPAMM20C
Extron® or FSR + Power (1) 20A, 125V receptacle. Recessed opening for (3) single Extron® MAAP series adapter plates or FSR IPS plates.	S1SPEXT1	Extron® or FSR + Power (1) 20A, 125V receptacle. Recessed opening for (1) single Extron® MAAP and (2) single AAP series adapter plates or FSR IPS plates.	st S1SPEXT2	Extron® or FSR Single-Service Recessed opening for (2) single Extron® MAAP and (2) single AAP series adapter plates or FSR IPS plates.	S1SPEXT3
Marked with " Controlled"	S1SPEXT1C	Marked with "Oontrolled"	S1SPEXT2C		
Extron® AAP + Power (1) 20A, 125V receptacle. (2) flush Keystone & recessed opening for (2) single Extron® AAP Series adapter plates.	S1SPEXT4	Ortronics Series II® + Power (1) 20A, 125V receptacle. Recessed opening for (3) 1 unit Ortronics Series II® modules.	S1SPORT	Ortronics TracJack® + Power (1) 20A, 125V receptacle. Recessed bezel for (6) Ortronics TracJack® modules.	S1SPTRAC

S1SPTRACC

Marked with " Controlled"

Panduit Mini Com® 4 X 4 (4) 20A, 125V receptacles. (4) Openings for Panduit Mini-Com Connectivity.

Includes (1) stickers.

S1SP4X4PA S1SP4X4PAC Includes (1) stickers.

S1SPEXT4C

SYSTIMAX® 4 X 4 (4) 20A, 125V receptacles. (4) Openings for SYSTIMAX® Connectivity.

Marked with "Ocontrolled"

S1SP4X4SYS **S1SP4X4SYSC** Marked with "Ocontrolled"

S1SPORTC

Siemon MAX® + Power (1) 20A, 125V receptacle. Recessed bezel for (6) Siemon MAX® modules.

Marked with "U Controlled"

S1SPMAX

S1SPMAXC

Note: *Furnished with two screw-in flexible metal conduit connectors. See Network Wiring section for complete offering of Hubbell jacks, frames and datacom accessories. See page P-21 for FRPT Configuration Chart.

Sub-Plate Accessories

Description			Description	Catalog Number
Replacement Threaded Conduit Plugs Used with S1SPFFx and S1SPFFTx only. Sub-plate is supplied with plugs.			Replacement for S1SPMAX. Sub-plate is supplied with data frame. Works with Siemon MAX®.	S1DFMAX
Color	1½" Plug	¾" Plug	Replacement for S1SPTRAC sub-plate. Sub-plate is supplied with data frame. Works with Ortronics TracJack [®] .	S1DFTRAC
Aluminum Finish Brass Finish Black Gray	S1FP15AL S1FP15BRS S1FP15BL S1FP15GY	S1FP34AL S1FP34BRS S1FP34BL S1FP34GY	Blank Style Line [®] decorator frame, Black. 2-Port Style Line [®] decorator frame, Black. 4-Port Style Line [®] decorator frame, Black. 6-Port Style Line [®] decorator frame, Black.	NS620BK ISF2BK ISF4BK ISF6BK

Extron® is a registered trademark of Extron Electronics. MAX® is a registered trademark of The Siemon Company. Mini-Com® and Panduit® are registered trademarks of Panduit Corp. SYSTIMAX® is a registered trademark of CommScope, Inc. TracJack®, Series II® and Ortronics® are registered trademarks of Ortronics/Legrand.



			agric					Compile	es with UL	.514A 💗 🐷	
SystemOne Configurat			Non-		Floor	Boxes* Metal			Fire-Ra	4" Core Hol ted Poke-T	e nrouahs
			Metallic			Wetai			old to	nou i ono i	ii ougiio
(except S1PFI	use in the City of Chicag B)	.	S1PFB	S1CFB	S1SFB	SISFBCR	SISFBAV	S1SFBAVCR	Ť.	FIT	P CAPTAVEIT
S1SP	Style Line® Decorator/GFCI	A							S1PTFIT	S1PT4X4FIT	SIPIAVFII
		W	3	3.5	3.5	3.5	3.5	3.5	/ +	X	
S1SPDU	Duplex/Duplex	0	3	3.5	3.5	3.5	3.5	3.5	/ +	X	1
S1SPDUSL	Duplex/Style Line® Decorator	(1)	3	3.5	3.5	3.5	3.5	3.5	/ +	X	1
S1SP4X4 S1SP4X4PA S1SP4X4SYS	Hubbell 4 X 4 Panduit Mini-Com® 4 X 4 SYSTIMAX® 4 X 4	<u>a</u>	4	4	4	4	4	4	X	/ +	X
S1SP4X4C S1SP4X4PAC S1SP4X4SYSC		•							^	V +	
S1SPTL	Twist-Lock® Receptacle + Data	0	4	4	4	4	4	4	X	/ +	X
S1SP3IM	Hubbell DataCom + Power	0	5	5	5	5	5	5	1	X	/ +
S1SP4IM	Hubbell DataCom	0	3.5	3.5	3.5	3.5	3.5	3.5	1	X	/ +
S1SPDU2IM	Hubbell DataCom + Duplex	(B)	5	5	5	5	5	5	1	X	/ +
S1SPSL2IM	Hubbell DataCom + Style Line® Decorator	Ŏ	5	5	5	5	5	5	1	X	/ +
S1SPFFxx (Carpet) S1SPFFTxx	Furniture Feed Cover/Flange (Replace "xx" with BRS (Brass finish), AL (Aluminum finish), BL (Black) or GY (Gray).		3	3.5	3.5	3.5	3.5	3.5	/	X	/ +
(Tile)	F										
S1SPEXT1 S1SPEXT1C	Extron® or FSR + Power Marked with " Controlled"		4	4	4	4	4	4	1	X	/ +
S1SPEXT10	Extron® or FSR + Power										
S1SPEXT2C	Marked with "O Controlled"	U	4	4	4	4	4	4		X	√ +
S1SPEXT3	Extron® or FSR Single-Service	O	4.5	4.5	4.5	4.5	4.5	4.5	1	X	/ +
S1SPEXT4	Extron® or FSR + Power									V	
S1SPEXT4C	Marked with "O Controlled"	U	4	4	4	4	4	4		X	/ +
S1SPORT	Ortronics Series II® + Power		5	5	5	5	5	(5)	1	X	/ +
S1SPORTC	Marked with "O Controlled"	U							•	^	v +
S1SPTRAC	Ortronics TracJack® + Power		5	5	(5)	(5)	5	(5)	1	X	1+
S1SPTRACC S1SPMAX	Marked with "O Controlled" Siemon MAX® + Power	7									
			5	5	5	5	5	5	1	X	/ +
S1SPMAXC S1SPAMM20	Marked with "O Controlled" Active Multimedia + Flush Keystone + Power	4	5	5	5	5	5	5	J	X	<i>.</i> /_
S1SPAMM20C	Marked with "Ocontrolled"	9									* *
S1CFCxx (Carpet)	SystemOne Floor Boxes and FRPTs use SystemOne Universal Covers (Replace			Signifies mi Hubbell Sys			e pour in inc	hes for	+ Recommended		X Not Compatible
S1TFCxx (Tile)	"xx" with BRS (Brass finish), AL (Aluminum finish), BL (Black) or GY (Gray).		Mini-Com® a	and Panduit®	are registere	ed trademarks	s of Panduit C	a registered t Corp. SYSTIM/ red trademark	rademark of AX® is a regis	The Siemon (stered tradem	Company.



Traditional Flush 2X2 FRPT 3 Inch Core Hole Units, for Use In Concrete Floors

2X2 Flush FRPT. One-Piece Units (PT2X2FIT)

Description	Color	Catalog Number	Description	Color/Material	Catalog Number
2X2 Poke-Through Non-metallic Cover	Black Gray Black Gray	PT2X2BL PT2X2GY PT2X2IGBL* PT2X2IGGY*	2X2 Poke-Through	Black/Brass Brass Finish/Brass Black/Brass Brass Finish/Brass	PT2X2BRS3 PT2X2BRS PT2X2IGBRS3* PT2X2IGBRS*
 Pre-wired 20A Style L receptacle and (2) Cat Painted aluminum flan Approved for use in th 	egory 5e data jacks ge	-	 Pre-wired 20A Style Li receptacle and (2) Cat Solid brass flange Approved for use in th 	egory 5e data jacks	

Note: *Includes pre-wired 20A isolated ground duplex Style Line® receptacle.

Description	Catalog Number	
Multi-Channel Through-Floor Fitting with (1) % in. EMT stem with junction box for power and (2) ½ in. EMT stems for low voltage.	PT2X2FIT	 Specifications: 1 - 4 hour fire rating (1 - 3 hour for steel floor units and concrete topping, D900 Series Design) For 2¼ in. to 7 in. floor thickness UL installation spacing - minimum 2 ft. on center and not more than one per 65 sq. ft. of floor area Approved for use in the City of Chicago

Service Fittings

Description	Color	Catalog Number	Description	Color/Material	Catalog Number
2X2 Service Fitting Non-metallic Cover/ Aluminum Flange	Black Gray	PT2X2SFBL PT2X2SFGY	2X2 Service Fitting Non-metallic Cover/ Brass Flange	Black/Brass Brass Finish/Brass	PT2X2SFBRS3 PT2X2SFBRS
 Pre-wired 20A Style Line receptacle and (2) Categor Painted aluminum flange 	ory 5e data jacks		Pre-wired 20A Style Line® receptacle and (2) Categor Solid brass flange		

Accessories

Description	Color/Material	Catalog Number	Description	Color/Material	Catalog Number
Non-metallic Replacement Covers	Brass Finish Black Gray	PT2X2CBRS PT2X2CBL PT2X2CGY	Closure Plug Textured aluminum plug seals 3 in. core hole when FRPT is no longer required and is removed. Maintains the floor's 1 – 4 hour fire rating. UL Listed and CSA Certified.	Gray	FRP250

Note: See page P-33 for technical information.



Traditional Flush Duplex FRPT 3 Inch Core Hole Units, for Use In Concrete Floors

Flush Duplex FRPT, One-Piece Units

Description	Color	Catalog Number	Description	Color/Material	Catalog Number
Flush Poke-Through	Black Brown Gray Ivory Gray Ivory	PT7FSDBLA PT7FSDBRA PT7FSDGYA PT7FSDIA PT7IGFSDGYA* PT7IGFSDIA*	Flush Brass Poke-Through	All Brass Black/Brass All Brass	PT7FSDBRS2A PT7FSDBRS3A PT7IGFSDBRSA*
Ivory Complete assembled unit includes: Pre-wired 20A duplex receptacle Non-metallic flip lid cover with (2) ½ in. diameter low voltage feed-through holes Painted aluminum flange			Complete assembled unit ind Pre-wired 20A duplex rece All brass or black non-met Flip lid cover with (2) ½ in. low voltage feed-through t Solid brass flange	eptacle tallic cover option diameter	

Note: *Includes pre-wired 20A isolated ground duplex receptacle.

Flush FRPT, Two-Piece Units

Description	
Multi-Channel T	hrough-Floor Fitting with
(1) 34 in. EMT ste	em for power and
(2) ½ in. low volt	age feed-through holes.

Catalog Number

PT7FSD (with Junction Box)
PT73SD (without Junction Box)



Specifications

- 1 4 hour fire rating (1 3 hour for steel floor units and concrete topping, D900 Series Design)
- For 21/4 in. to 7 in. floor thickness
- UL installation spacing minimum 2 ft. on center and not more than one per 65 sq. ft. of floor area

Service Fittings

Description	Color	Catalog Number	Description	Color/Material	Catalog Number
Flush Aluminum Service Fitting	Black Brown Gray Ivory	FRFBLA FRFBRA FRFGYA FRFIA	Flush Brass Service Fitting	Solid Brass	FRFBRS2A
Complete assembled un Pre-wired 20A duplex Non-metallic flip lid co (2) ½ in. diameter low feed-through holes Painted aluminum flan	receptacle ver with voltage		 Complete assembled u Pre-wired 20A duple Solid brass flip lid co (2) ½ in. diameter lov feed-through holes Solid brass flange 	ex receptacle over with	

Accessories

Description	Color	Catalog Number	Description	Color/Material	Catalog Number
Non-metallic Replacement Covers	Black Brown Gray Ivory	PFBRCBLA PFBRCBRA PFBRCGYA PFBRCIA	All Brass Replacement Covers	Solid Brass	BRS2RCA

Note: See page P-26 for 3 Inch FRPT accessories. See page P-33 for technical information.





Traditional Flush Furniture Feed FRPT 3 Inch Core Hole Units, for Use In Concrete Floors

Large Capacity, Single-Service Flush Furniture Feed FRPT, Two-Piece Units

Description	Catalog Number	Description	Color/Material	Catalog Number
Large Capacity, Single-Service Through Floor Fitting with (1) 2 in. EMT stem. Will accommodate up to 36 Category 5e cables.	PT2FIT	Large Capacity Cover/Flange	Brass Finish Black Gray	FF2BRS FF2BK FF2GY
Specifications:		Specifications:		
1- to 2-hour fire rating		Cover/flange with 13		
Single-Service, Power or Data		trade size combinati	on knockout	
• For 21/4 to 7 in. floor thickness	100	Painted aluminum of	over and flange	
UL installation spacing – minimum 1, on center and not more than		Approved for use in	the City of Chicago	

Note: *Includes pre-wired 20A isolated ground duplex Style Line® receptacle. See page P-34 for technical information.

Flush Furniture Feed FRPT, One-Piece Units

Description	Color	Catalog Number	Description	Color	Catalog Number
3-Service Furniture Feed Poke-Through	Black Gray Ivory	PT73FFSDBK PT73FFSDGY PT73FFSDI	Single-Service Furniture Feed Poke-Through	Black Gray Ivory	PT7FFSDBK PT7FFSDGY PT7FFSDI
Complete assembled unit inc PT73SD floor fitting Aluminum cover with (2) ½ threaded hubs for low volta (1) ¾ in. threaded hub for p Painted aluminum flange	₂ in. age and		Complete assembled unit incl PT71SD floor fitting Aluminum cover with (1) KC to accept a ¾ in. connector Painted aluminum flange)	

Note: See page P-34 for technical information.

1 per 65 sq. ft. of floor areaApproved for use in the City of Chicago

Flush Furniture Feed FRPT, Two-Piece Units

Description	Catalog Number	Description	Catalog Number
3-Service Furniture Feed Through- Floor Fitting with (1) ¾ in. EMT stem for power and (2) ½ in. low voltage conduit holes.	PT73SD	Single-Service Furniture Feed Through-Floor Fitting with (1) ¾ in. EMT stem for power or low voltage applications.	PT71SD
 Specifications: 1 – 4 hour fire rating (1 – 3 hour for steel floor units and concrete topping, D900 Series Design) 		 Specifications: For 2¼ to 7 in. floor thickness UL installation spacing – minimum 2 ft. on center and not more than 1 per 65 sq. ft. of floor area 	

Service Fittings

Description	Color	Catalog Number	Description	Color	Catalog Number
3-Service Furniture Feed Service Fitting	Black Gray Ivory	FRF3BK FRF3GY FRF3I	Single-Service Furniture Feed Service Fitting	Brass Finish Black Gray	FRF1BRS FRF1BK FRF1GY
threaded hubs for low voltage and		Complete assembled unit inci Aluminum cover with (1) K0 to accept a ¾ in. connecto Painted aluminum flange)		

Note: See page P-26 for 3 Inch FRPT accessories. See page P-34 for technical information.



Painted Pedestal FRPT 2 and 3 Inch Core Hole Units, for Use In Concrete Floors

3 Inch Core Hole, Two-Piece Unit

2 Inch Core Hole, Two-Piece Unit

Description	Catalog Number	Description	Catalog Number
Large Capacity Multi-Service Pedestal Through-Floor Fitting with (1) 11/4 in. EMT stem for low voltage and (1) 1/2 in. EMT stem for power applications.	PT7XC	Multi-Service Pedestal Through-Floor Fitting with (1) ¾ in. EMT stem for low voltage and (1) ½ in. EMT stem for power applications.	PT27A
 Specifications: 1 - 4 hour fire rating (1 - 3 hour for steel floor units and concrete topping, D900 Series Design) For 2½ in. to 7 in. floor thickness Approved for use in the City of Chicago 		 Specifications: 1 – 4 hour fire rating (1 – 3 hour for steel floor units and concrete topping, D900 Series Design) For 21/4 in. to 7 in. floor thickness Approved for use in the City of Chicago 	

Note: *Includes pre-wired 20A isolated ground duplex receptacle. See page P-35 for technical information.

Pedestal Service Fittings (Order 1 plate per gang)

Description	Color/Material	Catalog Number	Description	Color	Catalog Number	Description	Color	Catalog Number
2-Gang	Alum. Finish Black Gray	FR280ALA FR280BKA FR280GYA	4-Gang	Black Gray	FR480BKA FR480GYA	6-Gang	Black Gray	FR680BKA FR680GYA
Use with PT2	27A only.		Use with P	T27A or PT	7XC.	Use with PT	27A or PT7	XC.
	, 5885,		1	[X X]	-	[.0	B D, .	8, ,5555,
	FR280BKA			FR4	80GYA		FR68	0BKA

- Painted aluminum housing with low voltage barrier(s); plates and devices sold separately
- For additional barriers, use FRBR1, see page P-21.
- UL Listed and CSA Certified

Note: See page P-35 for technical information.

Pedestal Face Plates (Order 1 plate per gang)

Description	Color/Material	Catalog Number		Description	Color/Material	Catalog Number	
Duplex	Black Gray	SS2309DBKA SS2309DGYA	.00,	Furniture feed (¾ in. KO)	Alum. Finish Black Gray	SS2309FALA SS2309FBKA SS2309FGYA	.0.
Style Line®/ GFCl	Black Gray	SS2309SLBKA SS2309SLGYA		Furniture feed (1 in. KO)	Black Gray	SS2309F1BKA SS2309F1GYA	.0.
Single receptacle (1.39 in. OD)	Black Gray	SS2309SBKA SS2309SGYA	.⁺••.	Bushed data opening (1 in. ID)	Black Gray	SS2309TBKA SS2309TGYA	
Blank	Alum. Finish Black Gray	SS2309BALA SS2309BBKA SS2309BGYA		Painted alum UL Listed and			



Brushed Aluminum Pedestal FRPT 3 Inch Core Hole Two-Piece Units, for Use In Concrete Floors

Through-Floor Fitting

Pedestal Service Fitting

		. ouociai coi vico i ii	9	
Description	Catalog Number	Description	Color/Material	Catalog Number
Large Capacity Multi-Service Pedestal Through-Floor Fitting with (1) 1¼ in. EMT stem for low voltage and (1) ½ in. EMT stem for power applications.	PT7XC	2-Gang Pedestal Service Fitting For use with PT7XC only.	Brushed Aluminum	FR80AL
 Specifications: 1 – 4 hour fire rating (1 – 3 hour for steel floor units and concrete topping, D900 Series Design). For 2½ in. to 7 in. floor thickness. Approved for use in the City of Chicago. 		Specifications: • Brushed aluminum housin with low voltage barrier. P and devices sold separate	lates	

Note: See pages P-35 and P-36 for technical information.

Plates

Description	Catalog Number	·	Description	Catalog Number	·
Duplex	SS309D	,00,	Furniture feed (% in. KO)	SS309SF*	, 0,
Style Line®/GFCI	SS309DS	•	Furniture feed, blank	SS309BF*	,
Single receptacle (1.39 in. OD)	SS309S	300	Bushed data opening (1 in. ID)	SS309T	
Blank	SS309B	5 3	302/304 stainless steel p (SS309SF & SS309BF ar UL Listed and CSA Certification	e aluminum).	

Note: *For furniture feed applications using \$\$309\$F, a \$\$309\$F blank must be used for second plate.

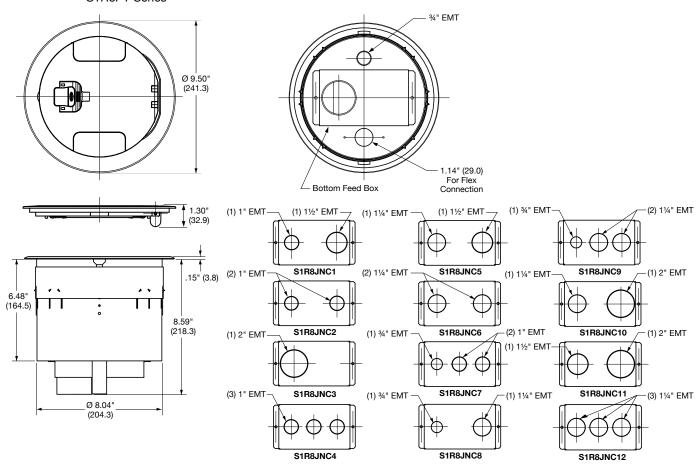
3 Inch Core Hole FRPT Accessories

Description	Color	Catalog Number	Description	Color/Gang	Catalog Number
Flush FRPT Abandonment Plate Use with PT7FSD, PT73SD or PT71SD only. Covers the opening when FRPT is abandoned. Service fitting is removed and through-floor fitting remains.	Gray Ivory	AP2GY AP2I	PT7XC Extension Kit Extends PT7XC FRPT to accommodate between 7 in. and 13 in. floor thickness.	-	EXT13
Multi-Service Furniture Feed Replacement Inserts Use as a replacement cover for PT73FFSD series, or to convert installed PT7FSD series into furniture feed FRPTs. Includes (2) ½ in. threaded hubs for low voltage and (1) % in.	Gray Ivory	FF3GY FF3I	Pedestal FRPT Abandonment Plate Use with PT27A or PT7XC only. Covers the opening when FRPT is abandoned. Service fitting is removed and through-	Gray/ 2-gang Gray/ 4-gang	AP22 AP42
threaded hub for power. (UL Listed only.) Replacement Low Voltage Barrier Use with FR280, FR480, and FR680 pedestal service fittings only when additional power/low voltage separation is required.		FRBR1	floor fitting remains.		



Hubbell SystemOne Recessed 8 Inch Series

S1R8PT Series



Product Information

- Plated cast aluminum covers available in brass, nickel or bronze finishes. Additionally available in brushed aluminum or black powder coat.
- S1R8SPZ sub-plate supplied with pre-wired dual 20A receptacle. Wired with three #12 AWG solid conductors.
- Meets ADA standards for accessible design, "changes in level."
- Meets UL 514A scrub water exclusion requirements.
- COVER LOAD RATING: 1,000 lbs with 2x safety factor. Load applied through a 3" (76mm) mandrel in center of the cover. **Static loads only.**

Application Data

- Mounted in 8 in. (203.2) cored concrete diameter through hole.
- Minimum floor thickness: 21/4 in. (57.2).
- UL Listed for fire resistance in 1 2 hour rated D900 series floors.
- Approved for use in the City of Chicago.
- Not intended to be used in high traffic installations and not intended to support furniture.

Wire Size (AWG)	Copper Cross Sectional Area for Solid or Stranded Conductors
#24	.00032 sq. in. (.206mm²)
#23	.00040 sq. in. (.258mm²)
#22	.00050 sq. in. (.322mm²)
#14	.00323 sq. in. (2.083mm²)
#12	.00512 sq. in. (3.303mm²)
#10	.00815 sq. in. (5.258mm²)
# 8	.01296 sq. in. (8.361mm²)

UL Listed Wiring Capacity

	S1R8PT Series		
Fire Resistance Rating	2-Hrs. (D900)		
Max. Copper Cross Section	Perimeter Chambers (each) .0154 sq. in.	Center Chamber .0633 sq. in.	

UL Characteristics

Listing	UL File Number	ULC File Number
Outlet Box	E31999	CEYYC
Fire Resistance	R8429	R8429

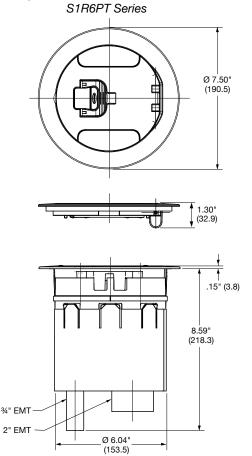
For use in 1, 1½ or 2 hour rated unprotected reinforced floors or in 1 or 2 hour rated floors employing steel floor units and concrete topping (D900 Series designs). UL Spacing Restrictions - Minimum of 2 ft. on center and not more than one unit per each 65 square feet of floor area in each span.

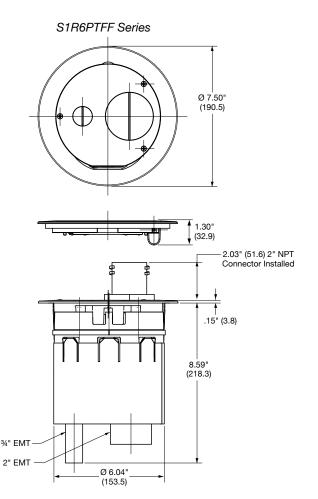
Note: The above product data pertains to both kited units, three-piece units and through-floor fittings.

When connection conduit sweeps to through-floor fittings, ensure compliance with NEC fill tables.



Hubbell SystemOne Recessed 6 Inch Series





Product Information

- Plated cast aluminum covers available in brass, nickel or bronze finishes. Additionally available in brushed aluminum or black powder coat.
- S1R6SPZ sub-plate supplied with pre-wired dual 20A receptacle. Wired with three #12 AWG solid conductors.
- S1R6SPH sub-plate supplied with pre-wired quad 20A receptacle. Wired with six #12 AWG solid conductors.
 Receptacle can be wired as dual circuit and isolated ground.
- S1R6PTFF series furnished with one (1) ¾ in. and one (1) 2 in. screw-in flexible metal conduit connectors.
- Meets ADA standards for accessible design, "changes in level."
- Meets UL 514A scrub water exclusion requirements.
- COVER LOAD RATING: 1,000 lbs with 2x safety factor. Load applied through a 3" (76mm) mandrel in center of the cover. Static loads only.

Application Data

- Mounted in 6 in. (152.4) cored concrete diameter through hole.
- Minimum floor thickness: 2¼ in. (57.2).
- UL Listed for fire resistance in 1 2 hour rated D900 series floors.
- Approved for use in the City of Chicago.
- Not intended to be used in high traffic installations and not intended to support furniture.

Wire Size (AWG)	Copper Cross Sectional Area for Solid or Stranded Conductors
#24	.00032 sq. in. (.206mm²)
#23	.00040 sq. in. (.258mm²)
#22	.00050 sq. in. (.322mm ²)
#14	.00323 sq. in. (2.083mm²)
#12	.00512 sq. in. (3.303mm ²)
#10	.00815 sq. in. (5.258mm²)
# 8	.01296 sq. in. (8.361mm ²)

UL Listed Wiring Capacity

<u> </u>				
	S1R6PT Series		S1R6PTFF Series	
Fire Resistance Rating	2-Hrs. (D900)		2-Hrs. (D900)	
Max. Copper Cross Section	34 in. Power EMT .0307 sq. in.	2 in. Low Voltage EMT .0348 sq. in.	¾ in. Power EMT .0815 sq. in.	2 in. Low Voltage EMT .0962 sq. in.

UL Characteristics

<u> </u>				
Listing	UL File Number	ULC File Number		
Outlet Box	E31999	CEYYC		
Fire Resistance	R8429	B8429		

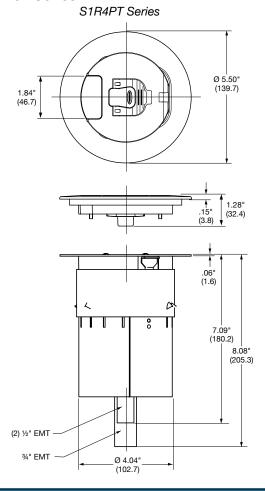
For use in 1, 1½ or 2 hour rated unprotected reinforced floors or in 1 or 2 hour rated floors employing steel floor units and concrete topping (D900 Series designs). UL Spacing Restrictions - Minimum of 2 ft. on center and not more than one unit per each 65 square feet of floor area in each span.

Note: The above product data pertains to both kited units, three-piece units and through-floor fittings.

When connection conduit sweeps to through-floor fittings, ensure compliance with NEC fill tables.



Hubbell SystemOne Recessed 4 Inch Series



Product Information

- Plated cast aluminum covers available in brass, nickel or bronze finishes. Additionally available in brushed aluminum, black or gray powder coat.
- S1R4SPQUAD sub-plate supplied with pre-wired quad 20A receptacle. Wired with six #12 AWG solid conductors.
 Receptacle can be wired as dual circuit and isolated ground.
- Meets ADA standards for accessible design, "changes in level."
- Meets UL 514A scrub water exclusion requirements.
- COVER LOAD RATING: 1,000 lbs with 2x safety factor. Load applied through a 3" (76mm) mandrel in center of the cover. **Static loads only.**

Application Data

- Mounted in 4 in. (139.7) cored concrete diameter through hole.
- Minimum floor thickness: 21/4 in. (57.2).
- UL Listed for fire resistance in 1 2 hour rated D900 series floors.
- Approved for use in the City of Chicago.
- Not intended to be used in high traffic installations and not intended to support furniture.

Wire Size	Copper Cross Sectional Area for Solid or Stranded	
(AWG)	Conductors	
#24	.00032 sq. in. (.206mm²)	
#23	.00040 sq. in. (.258mm²)	
#22	.00050 sq. in. (.322mm²)	
#14	.00323 sq. in. (2.083mm²)	
#12	.00512 sq. in. (3.303mm²)	
#10	.00815 sq. in. (5.258mm²)	
# 8	.01296 sq. in. (8.361mm ²)	

UL Listed Wiring Capacity

	S1R4PT Series	
Fire Resistance Rating	2-Hrs. (D900)	
Max. Copper Cross Section	¾ in. Power EMT	½ in. Low Voltage EMT
	.0408 sq. in.	.008 sq. in.

UL Characteristics

Listing	UL File Number	ULC File Number
Outlet Box	E31999	CEYYC
Fire Resistance	R8429	R8429

For use in 1, 1½ or 2 hour rated unprotected reinforced floors or in 1 or 2 hour rated floors employing steel floor units and concrete topping (D900 Series designs). UL Spacing Restrictions - Minimum of 2 ft. on center and not more than one unit per each 65 square feet of floor area in each span.

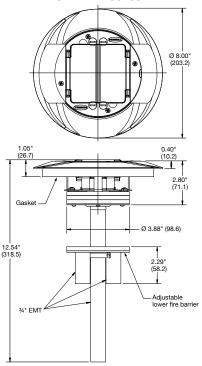
Note: The above product data pertains to both one-piece units, three-piece units and through-floor fittings.

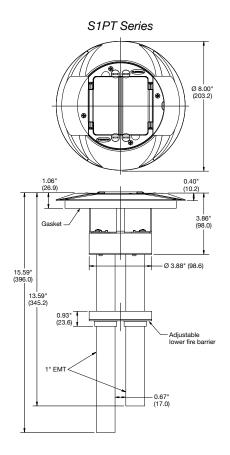
When connection conduit sweeps to through-floor fittings, ensure compliance with NEC fill tables.



Hubbell SystemOne Flush 4 Inch Series

S1PT4X4 Series





Product Information

- Powder coat cast aluminum cover and flange (color finish options: aluminum, brass, black, gray and ivory).
- Hubbell SystemOne universal cover meets ADA standards for accessible design, "changes in level."
- S1SP4X4 sub-plate supplied with pre-wired, molded, four position 20A, 125V, black receptacle, NEMA 5-20R.
- S1SP4X4 wired with six thermally protected #14 AWG THHN stranded copper conductors, receptacle can be wired as dual-circuit and isolated ground.
- S1SP4X4 accepts four (4) Hubbell HXJ6, HXJ5E, HXJU; category 6A, 6, 5e, and USOC, and flush series
 jacks.
- S1SP sub-plate accepts two (2) 15A or 20A Style Line® decorator receptacles, Style Line® data frames, and/or one (1) GFCI or surge receptacle.

Application Data

- Mounted in 4 in. (101.6) cored concrete diameter through hole.
- Minimum floor thickness: 2¼ in. (57.2).
- UL Listed for fire resistance in 1 4 hour rated D900 series floors.
- Approved for use in the City of Chicago.
- Not intended to be used in high traffic installations and not intended to support furniture.

Wire Size (AWG)	Copper Cross Sectional Area for Solid or Stranded Conductors
#24	.00032 sq. in. (.206mm²)
#23	.00040 sq. in. (.258mm²)
#22	.00050 sq. in. (.322mm²)
#14	.00323 sq. in. (2.083mm²)
#12	.00512 sq. in. (3.303mm²)
#10	.00815 sq. in. (5.258mm ²)
# 8	.01296 sq. in. (8.361mm²)

UL Listed Wiring Capacity

	S1PT4X4 Series	S1PT Series
Fire Resistance Rating	4-Hrs. (D900)	4-Hrs. (D900)
Max. Copper Cross Section	¾ in. Power EMT	1 in. Power EMT
	.0307 sq. in.	.0307 sq. in.
	3/4 in. Low Voltage EMT	1 in. Low Voltage EMT
	.016 sq. in.	.024 sq. in.

UL Characteristics

Listing	UL File Number	ULC File Number
Outlet Box	E31999	CEYYC
Fire Resistance	R8429	R8429

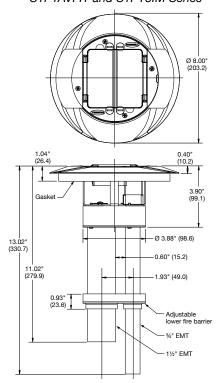
For use in 1, $1\frac{1}{2}$, 2, 3, or 4 hour rated unprotected reinforced concrete floors or in 1, $1\frac{1}{2}$, 2, or 3 hour rated floors employing steel form units and concrete topping (D900 Series designs), or concrete floors with suspended ceilings.

Note: The above product data pertains to both one-piece units, three-piece units and through-floor fittings. When connection conduit sweeps to through-floor fittings, ensure compliance with NEC fill tables.

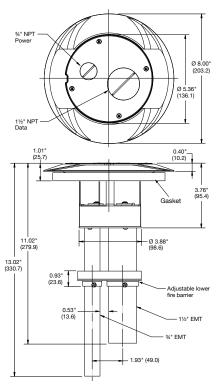


Hubbell SystemOne Flush 4 Inch Series

S1PTAVFIT and S1PT3IM Series



S1PTFF Series



Product Information

- Powder coat cast aluminum cover and flange (color finish options: aluminum, brass, black, gray and ivory).
- Hubbell SystemOne universal cover meets ADA standards for accessible design, "changes in level."
- S1PTFF series aluminum conduit insert cover with one (1) ¾ in. and one (1) 1½ in. die-cast threaded plugs.
- S1PTFF series furnished with one (1) ¾ in. and one (1) 1½ in. screw-in flexible metal conduit connectors.
- S1PT3IM series sub-plate supplied with pre-wired single 20A 125V black receptacle, NEMA 5-20R.
- S1PT3IM wired with three #12 AWG THHN stranded copper conductors.
- S1PT3IM sub-plate also accepts three unit recessed Hubbell iSTATION; 15-Pin VGA, RCA, S-Video, 3.5 mm stereo and XLR microphone jacks.
- Meets UL 514A scrub water exclusion requirements.

Application Data

- Mounted in 4 in. (101.6) cored concrete diameter through hole.
- Minimum floor thickness: 21/4 in. (57.2).
- UL Listed for fire resistance in 1 4 hour rated D900 series floors.
- Approved for use in the City of Chicago.
- Not intended to be used in high traffic installations and not intended to support furniture.

Wire Size (AWG)	Copper Cross Sectional Area for Solid or Stranded Conductors
#24	.00032 sq. in. (.206mm²)
#23	.00040 sq. in. (.258mm²)
#22	.00050 sq. in. (.322mm²)
#14	.00323 sq. in. (2.083mm²)
#12	.00512 sq. in. (3.303mm²)
#10	.00815 sq. in. (5.258mm²)
# 8	.01296 sq. in. (8.361mm ²)

UL Listed Wiring Capacity

	S1PTAVFIT and S1PT3IM Series	S1PTFF Series	
Fire Resistance Rating	4-Hrs. (D900)	4-Hrs. (D900)	
Max. Copper Cross Section	¾ in. Power EMT	¾ in. Power EMT	1½ in. Low Voltage EMT
	.0307 sq. in.	.072 sq. in.	.100 sq. in.
	1½ in. Low Voltage EMT		
	.048 sq. in.		

UL Characteristics

Listing	UL File Number	ULC File Number
Outlet Box	E31999	CEYYC
Fire Resistance	R8429	R8429

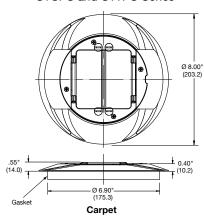
For use in 1, 1½, 2, 3, or 4 hour rated unprotected reinforced concrete floors or in 1, 1½, 2, or 3 hour rated floors employing steel form units and concrete topping (D900 Series designs), or concrete floors with suspended ceilings.

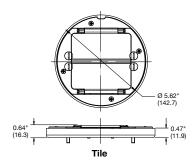
Note: The above product data pertains to both one-piece units, three-piece units and through-floor fittings. When connection conduit sweeps to through-floor fittings, ensure compliance with NEC fill tables.



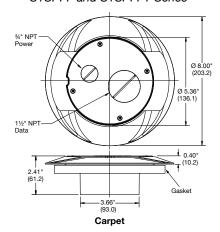
Hubbell SystemOne Flush 4 Inch Series

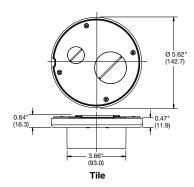
S1CFC and S1TFC Series





S1SPFF and S1SPFFT Series



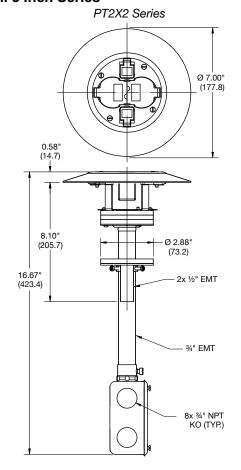


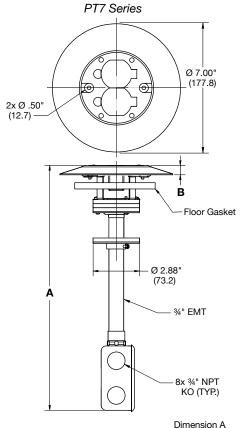
Product Information

- Powder coat cast aluminum cover and flange (color finish options: aluminum, brass, black, gray and ivory).
- Hubbell SystemOne universal cover meets ADA standards for accessible design, "changes in level."
- S1SPFF and S1SPFFT series aluminum conduit insert cover with one (1) ¾ in. and one (1) 1½ in. die-cast threaded plugs.
- S1SPFF and S1SPFFT series furnished with one (1) 1/2 in. screw-in flexible metal conduit connectors.
- Meets UL 514A scrub water exclusion requirements.



Hubbell 3 Inch Series





Series	Dimension A	Dimension B
Thermoplastic cover with aluminum flange.	13.24 in. [336.2]	.51 in. [13.0]
Brass cover and flange.	13.20 in. [335.2]	.49 in. [12.4]

Product Information

- PT7 series supplied with flush thermoplastic cover with matching painted aluminum flange (black, brown, gray, ivory) or solid brass cover and flange.
- PT2X2 series supplied with Hubbell pre-wired HBL2162BK; black Stye Line® or IG2162 (isolated ground) receptacle, NEMA 5-20R, 20A, 125V.
- PT2X2 series supplied with two (2) Hubbell HXJ5EBK black jacks; category 5e, UL Listed, 110 type contacts.
- PT7 series supplied with Hubbell pre-wired HBL5352 or IG5362 (isolated ground) series receptacle, NEMA 5-20R, 20A, 125V.
- PT7 series supplied with two (2) ½ in. low voltage feed through holes. Two (2) feed through bushings supplied (cover will not accept data jacks).
- Wired with three (3) #12 AWG THHN stranded copper conductors.
- Supplied with 13.0 cu. in. junction box having eight (8) ¾ in. knockouts.

Application Data

- Mounted in 3 in. (76.2) cored concrete diameter through hole.
- Floor thickness range: 21/4 to 7 in. (57.2 to 177.8).
- UL Listed for fire resistance in 1 4 hour rated floors.
- Approved for use in the City of Chicago (PT2X2 series).
- Not intended to be used in high traffic installations and not intended to support furniture.

Size (AWG)	Area for Solid or Stranded Conductors
#24	.00032 sq. in. (.206mm²)
#23	.00040 sq. in. (.258mm²)
#22	.00050 sq. in. (.322mm²)
#14	.00323 sq. in. (2.083mm²)
#12	.00512 sq. in. (3.303mm²)
#10	.00815 sq. in. (5.258mm²)
# 8	.01296 sq. in. (8.361mm ²)

UL Listed Wiring Capacity

	PT2X2 Series		PT7 Series	
Fire Resistance Rating	4-Hrs. (D900)		4-Hrs. (D900)	
Max. Copper Cross Section	¾ in. Power EMT .0155 sq. in.	½ in. Data EMT .0026 sq. in.	% in. Power EMT .0155 sq. in.	Low Voltage EMT .0250 sq. in.

UL Characteristics

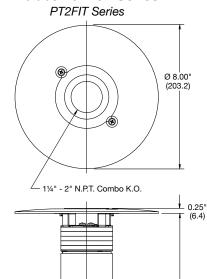
Listing	UL File Number	ULC File Number
Outlet Box	E31999	CEYYC
Fire Resistance	R8429	R8429

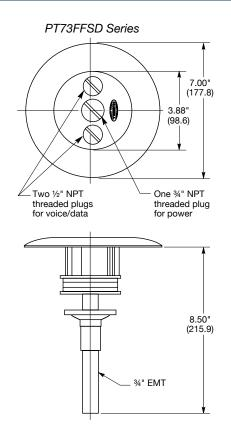
For use in 1, 1½, 2, 3 or 4 hour rated unprotected reinforced floors or in 1, 2, or 3 hour rated floors employing steel floor units and concrete topping (D900 Series designs). UL Spacing Restrictions - Minimum of 2 ft. on center and not more than one unit per each 65 square feet of floor area in each span.

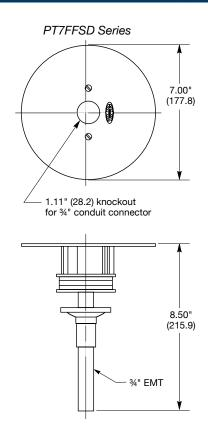
Note: When connecting conduit sweeps to through-floor fittings, ensure compliance with NEC fill tables.

The above product data pertains to both one-piece units and through-floor fittings.

Hubbell 3 Inch Series







Wire

Size

(AWG)

#24

Copper Cross Sectional

Conductors

Area for Solid or Stranded

.00032 sq. in. (.206mm²)

Product Information

PT2FIT series

• Flush aluminum service fitting with epoxy paint finish (gray, black and brass finish).

11.81" (300.0)

Ø 2.881 (73.2)

2" E.M.T.

• Aluminum conduit cover with 2.47 in. (62.7) and 1.74 in. (44.2) combination knockouts to accept a 2 in. or 11/4 in. NPT flexible metal conduit connector.

- Flush painted aluminum service fitting and carpet flange (color finish options: black, gray and ivory).
- Aluminum conduit insert cover with one (1) ¾ in. and two (2) ½ in. die-cast threaded plugs.
- Supplied with one (1) ¾ in. and two (2) ½ in. screw-in flexible metal conduit connectors.

PT73FFSD series

- Flush aluminum service fitting with epoxy paint finish (color finish options; gray, ivory and brass finish).
- Aluminum conduit cover with 1.11 in. (28.2) knockout to accept a ¾ in. NPT flexible metal conduit connector.

Application Data

- Not intended to be used in high traffic installations and not intended to support furniture.

#23 .00040 sq. in. (.258mm²) Mounted in 3 in. (76.2) cored concrete diameter through hole. #22 .00050 sq. in. (.322mm²) Floor thickness range: 21/4 in. to 7 in. (57.2 to 177.8). #14 .00323 sq. in. (2.083mm²) PT2FIT series has single-service, power or data. • UL Listed for fire resistance in 1 – 2 hour (PT2FIT series) rated floors. #12 .00512 sq. in. (3.303mm²) • UL Listed for fire resistance in 1 – 4 hour (PT73FFSD and PT7FFSD series) rated floors. .00815 sq. in. (5.258mm²) #10 Approved for use in the City of Chicago (PT2FIT series). #8 .01296 sq. in. (8.361mm²)

UL Listed Wiring Capacity

	PT2FIT Series	PT73FFSD Series	PT7FFSD Series	
Fire Resistance Rating	2-Hrs. (D900)	4-Hrs. (D900)	4-Hrs. (D900)	
Max. Copper Cross Section	2 in. EMT	¾ in. EMT ½ in. Feed Through	¾ in. EMT	
	.0922 sq. in.	.0470 sq. in. .0250 sq. in.	.0500 sq. in.	

UL Characteristics

Listing	UL File Number	ULC File Number
Outlet Box	E31999	CEYYC
Fire Resistance	R8429	R8429

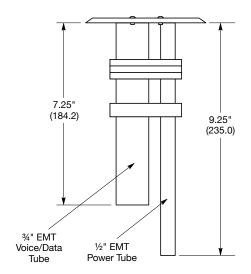
For use in 1, 11/2, or 2 hour rated unprotected reinforced floors or in 1 or 2 hour rated floors employing steel floor units and concrete topping (D900 Series designs). UL Spacing Restrictions - Minimum of 2 ft. on center and not more than one unit per each 65 square feet of floor area in each span. Note: The above product data pertains to both one-piece units and through-floor fittings.

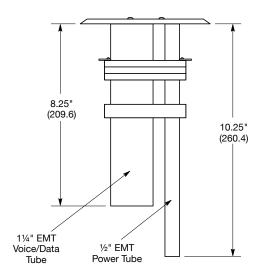
When connection conduit sweeps to through-floor fittings, ensure compliance with NEC fill tables.



Pedestal FRPT Series

Pedestal Fitting Series





Applications	PT27A	PT7XC	
Mounting	2 in. (50.8) diameter hole.	3 in. (76.2) diameter hole.	
Floor Thickness Range	2¼ in. to 7 in. (57.2 to 177.8)	21/4 in. to 7 in. (57.2 to 177.8)	
Fire Rating	For use in 1, 1½, 2, 3 or 4 hour rated unprotected reinforced concrete floors or in 1, 2 or 3 hour rated employing steel floor units and concrete topping (D900 series design).	For use in 1, 1½, 2, 3 or 4 hour rated unprotected reinforced concrete floors or in 1, 2 or 3 hour rated floors employing steel floor units and concrete topping (D900 series design).	
Service Pedestal Options	FR280, FR480, FR680 Series.	FR480 and FR680 Series.	

Note: Not intended to be used in high traffic installations and not intended to support furniture.

UL Listed Wiring Capacity

Power Wiring Capacity	½ in. inch EMT pov	ver tube	½ in. inch EMT power tube		
	Handles:		Handles:		
	Up to ten #12 AWG	G type THHN wires, or	Up to ten #12 AWG	type THHN wires, or	
	Up to six #12 AWG	Up to six #12 AWG and two #10 AWG type THHN wires.		and two #10 AWG type THHN wires.	
Voice/Data Wiring Capacity	3/4 in. inch EMT low-voltage tube		11/4 in. inch EMT low	v-voltage tube	
	Handles:	_	Handles:		
	Up to two 25 pair to	Up to two 25 pair tel./data cables		Up to four 25 pair tel./data cables	
	Up to two IBM Type 2 data cables.		(200 #22 AWG tel./data conductors), or Up to five IBM Type 2 data cables and		
			four 8-conductor tel	I./data cables.	
Total Allowable	½" Power EMT	3/4" Low Voltage EMT	½" Power EMT	1½" Low Voltage EMT	
Copper Cross-Sectional Area	.0461 sq. in.	.0500 sq. in.	.0461 sq. in.	.1000 sq. in.	
14/1 1 1 11 110	2000		1 1 1 1 1	1.0	

When conductors larger than #22 AWG are used, the total cross-sectional area of the copper conductors shall not exceed the total cross-sectional area of the #22 AWG conductors permitted in the low voltage compartment.

Note: When connecting conduit sweeps to through-floor fittings, ensure compliance with NEC fill tables.

UL Characteristics

Listing	UL File Number	UL File Number
Outlet Box	E31999	E31999
Fire Resistance	R8429	R8429

For use in 1, 1½, 2, 3, or 4 hour rated unprotected reinforced concrete floors or in 1, 2 or 3 hour rated floors employing steel floor units and concrete topping (D900 Series designs).

UL Spacing Restrictions - Minimum of 2 ft. O.C. and not more than one unit per each 65 sq. ft. of floor area in each span.

Chicago Approved

Catalog Number	City of Chicago File Number
PT27A, PT7XC	5587E

These through-floor fittings are approved for the City of Chicago. Installation requires a plenum-rated 1900 series box or a handy box with gasketed cover. These boxes are to be affixed with compression gland-type connectors.

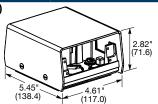


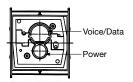
Pedestal FRPT Series

Painted and Brushed Aluminum Series

Dimensions

2-Gang - FR280 Series (Use with PT27A Only)

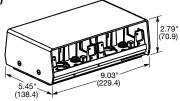


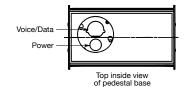


Top inside view of pedestal base

Total Cubic Inch Capacity (Single-Service)	39.00 in. (638	3.8cm ³)
Cubic Inch Capacity	Power	19.5 in. (319.4cm³)
(when divided for multi-service)	Voice/Data	19.5 in. (319.4cm³)
Service Pedestal Construction	Heavy gauge	galvanized steel frame with aluminum housing and face plates.
Pedestal Finish	Textured blad	ck or gray epoxy paint.

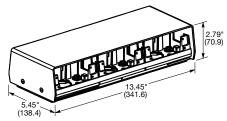
4-Gang - FR480 (Use with PT27A or PT7XC)

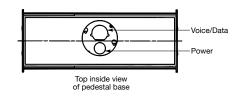




Total Cubic Inch Capacity (Single-Service)	78.00 in. (1277.6cm³)		
Cubic Inch Capacity	Power	39.00 in. (638.8cm³)	
(when divided for multi-service)	Voice/Data	39.00 in. (638.8cm³)	
Service Pedestal Construction	Heavy gauge	galvanized steel frame with aluminum housing and face plates.	
Pedestal Finish	Textured blad	ck or gray epoxy paint.	

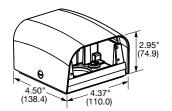
6-Gang - FR680 (Use with PT27A or PT7XC)

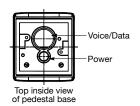




Total Cubic Inch Capacity (Single-Service)	117.00 in. (1916.4cm³)		
Cubic Inch Capacity	Power	58.5 in. (958.2cm³)	
(when divided for multi-service)	Voice/Data	58.5 in. (958.2cm³)	
Service Pedestal Construction	Heavy gauge	galvanized steel frame with aluminum housing and face plates.	
Pedestal Finish	Textured blac	k or gray epoxy paint.	

2-Gang - FR80AL (Use with PT7XC Only)





Total Cubic Inch Capacity (single service)	33.00 in. (540.9 cu cm³)	
Cubic Inch Capacity	Power	8.80 in. (144.2cm³)
(when divided for multi-service)	Voice/Data	26.70 in. (437.6cm ³)
Service Pedestal Construction	Heavy gauge aluminum frame with satin anodized aluminum housing with 302/304 stainless steel face plates.	
Pedestal Finish	Brushed.	