
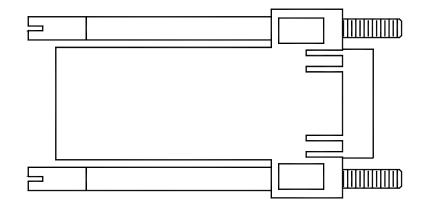
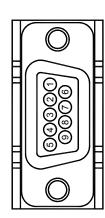


Communication Cable, G3 / Modular Controller / Data Station Plus to Allen Bradley SLC500 via DF1.

CBLAB001 - 10' long

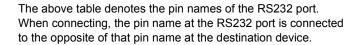








Connections				
FROM	Name	CONNECTER PINOUT		
RLC UNIT	INAITIE	RJ12	DB9 FEMALE	
1	CTS	1	. 1	
2	Rx	2	3	
3	COMM	3	5	
4	COMM	4	-	
5	Tx	5	2	
6	RTS	6	-	
-	-	-	1,6,7,8	



1 2 3 4 5 6	

RS232 PORT (FROM RLC UNIT)

NOTE: Please refer to the literature for a list of PLC accessible data.